







# C Cotetetsts

Chairman <b>Shalessags</b> Message	04	04
Dur Journ@yr Journey	06	06
Key Prod <b>likets</b> Products	09	09
Financial <b>Highlight</b> Highlights	19	19
Corporat <b>©ofporatti</b> dnformation	22	22
Drganogr <b>am</b> ganogram	23	23
Managen <b>ida</b> hagement	24	24
Directors' Direptorts' of Rep Sthatethel Sthareholders	25	25
Statemen <b>Staft@nemuliah@owiphia0@0@itl20@</b> CG, 2016	35	35
ndepend <b>entesadiideris Reviievr's Bevie</b> w Report	41	41
Profile of <b>Shafileto'ASkiasia</b> h Advisor	44	44
Shariah A <b>Shisxials Advisotr'to Rapard toʻ Binant</b> bo <b>s</b> Directors	45	45
Managem <b>t/datta@tatemtenStatt@oemtliah@emiphiaBbariahtP8haijibles</b> Principles	47	 47
Actuarial Waltuatiiah Valuation	48	48
Operating <b>Qwelating navial Flighing lals</b> Highlights		
Financial <b>Pinsitioia</b> l Position	55	 55
Financial <b>Rialans</b> ial Ratios	56	 56
/ertical Al <b>valtisia</b> l Analysis	57	 57
Horizonta <del>l H<b>ârialiysta</b>l</del> Analysis	58	 58
Balance <b>SelenCoSipesiiCo</b> mposition	60	60
Financial <b>Strategia</b> h <b>S(tatecoerst)(Idategi)</b> solidated)		
ndepend <b>entesadiitensi Aediiot</b> s' Report	64	64
Statemen <b>Staft<del>E</del>inenciaf Pixsitioia</b> l Position	67	67
Statemen <b>Staff@nenpireh@nxivprlehoensiv</b> e Income	68	68
Statemen <b>Staft@asinFtr</b> v€ash Flow	69	69
Statemen <b>Staft@inanges Chāqgibs</b> In Equity	70	70
Notes to <b>(NetEintendia: Sitatencia</b> hStatements	71	71
Financial <b>SitaenciahS(Genserlid(Ced)</b> solidated)		
ndepend <b>entepedidens! Aapitot</b> s' Report	134	134
Statemen <b>Staft<del>e</del>inanciaf Pixaitioia</b> l Position	137	137
Statemen <b>Staft@nemptreh@uxivprlehounsiv</b> e Income	138	138
Statemen <b>Staft@ashnFlo</b> fvCash Flow	139	139
Statemen <b>Staft@inanges Chāqgib</b> s In Equity	140	140
Notes to <b>(NetEintendia: Sitatencia</b> hStatements	141	141
Financial Stratection (Stattendent (Takiaddo) (Toperation)		
ndepend <b>eratejassuient.A.ssepan</b> te Report	213	212
Statemen <b>Statleinanciaf Pixaitioia</b> l Position	215	215
Statemen <b>Statt@venptreh@vsivprishvensis</b> e Income	216	216
Statemen <b>Statt@ashnFlo</b> fvCash Flow	217	217
Statemen <b>Staft@hanges@hānges</b> In Equity	218	218
Notes to <b>MetEintondial SitateoriahS</b> tatements	219	219
Progress Rrag@lasad Si@danlocalinica Inception	232	232
Offices in <b>Officistain &amp; atkilstat</b> n Eand U.A.E.	234	234

# **Objectives**

To run life insurance business on sound lines. To provide more efficient services of the policyholders.

To maximize the return to the policyholders by economizing expenses and increasing on investment.

To make life Insurance a more effective means of mobilizing national savings.

To widen the area of operations of life Insurance and make it available to as large a section of the population as possible, extending it from comparatively more affluent sections of society to the common man in towns and villages. To use policyholders fund in the wider interest of the community.

# Mission

To remain a leading insurer in the country by extending the benefits of life insurance to all sections of society and meeting our commitments to our policyholders and nation.

# **Quality Policy**

To ensure satisfaction of our valued policyholders in processing new business, providing after sales services and optimizing return on life fund through a quality culture and to maintain our position as the leading insurer in Pakistan.

# CORE VALUES



# Chairmahailmessage



The founding primaripling for is state Life Insurance Organization Comparation Comparation Comparation of a sakistan has been to "secure to this editore insurance business is bearings additional to the best advantage and hand agrantifity community".

Since its inceptionits in Deptier 1962; State Life has been successfully successfully its vision, leading Pakistain's Pakistan's imsusaryce industry, enhancing sertial radio protection of Pakistanis from Kkykærhantol Khyber and Gwadar to Gligit.

Over its 50 @nearsition.ist@eyeastajooutrifeyhastate Life has focused offocusedloingn itservisiteemits esteemed customers cuistlomers evithanmare,000an 11,000

locations aclosst Pakistano an Paktstans adoins utan selectins pany cto addropately 215. 51% cafts 957 c51% to its prodicts to

During 2021Durdespile2dinpotespidenturp@VEblechtallogyEs, Cataltengiés, Katateobilieuteas itsomtissiem its seissioritsto serve its community anahypolicityhalatersotigytedetterisgoyedetteisgojedettei

State Life hastatetrined this extension of the state of t

By staying the staying staying

State Life Katatetrleingtheaesträtegninameital itsositionicial apastieth sviataineelli nsostal inedit model elatitleveraglebbrieverage or government goværnsiece i graint siptient; strong tidivident drag violatis and drag violati

#### As State Lifes 6 books to incalculate the convent of the convent o

- Enhancing vanhrevaciding alifee and directly in the providence of the p
- Solutions sebondionessessis Pavistasias/Palvistianial Februaria Renaitta Rogalita Roodranal An Program and Education
- Strategie paßtmategipspadpeostijngs (Suppobuligija) (Texnodrodigijabelevelopmiendevel
- Innovative filmmovialtizediparoteialtianosphottieotsoensoliutignysethsaridgvyondenændproveenentparoresmæntiataross Pakistan
- DevelopmenDevietligitalesetrofætisitatelsenoliatisnanfolisitsutionstofoeits customers
- Strategic pastmetegipsparithelestolipsgylvittmlesaelimsglorgakiszationsrigaRizkitstans to Pakvistlentbestriowitthe-locatsimythe-industry's solutions to solutionsective rocestoeros

On behalf or the State of the State and pledge our continued sevirities to Bakistas. to Pakistan.

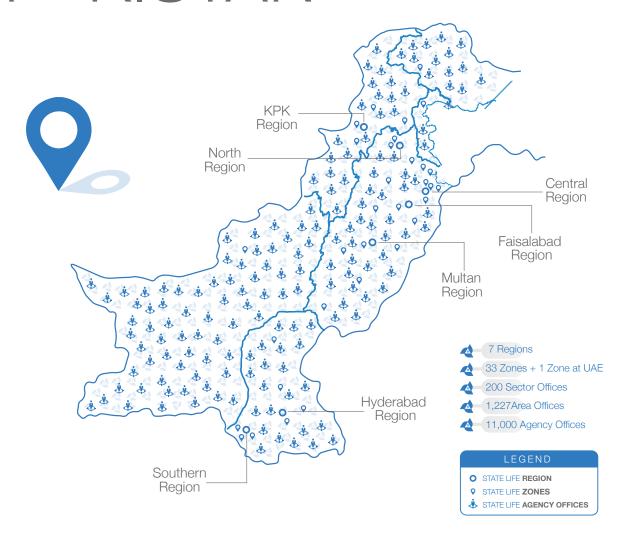
Shoaib Javehdailsslaired Hussain

Chairman Chairman

State Life In Strate Life Consource Confederation of Pakistan



# PCKISTAN



# **OVER 11,000 AGENCY OFFICES COVERING EVERY PART OF PAKISTAN.**

- ◆ Abbottabad Zone
- Benazirabad (Nawabshah) Zone
- Bahawalpur Zone
- O Dera Ghazi Khan Zone
- Faisalabad Zone
- Gujranwala Zone
- Gujrat Zone
- Gilgit Zone

- Hyderabad Zone
- ♀ Islamabad Zone
- Jhang Zone
- Jhelum Zone
- Karachi Southern Zone
- Karachi Eastern Zone
- Karachi Central Zone
- Kohat Zone
- Larkana Zone

## ZONES


- Mirpur Khas Zone
- Multan Zone
- Mirpur AK Zone
- Narowal Zone
- Peshawar Zone
- Quetta Zone
- Rawalpindi Zone

- Rahim Yar Khan Zone
- Sargodha Zone
- Sahiwal Zone
- Sialkot Zone
- Sukkur Zone
- Swat Zone
- Vehari Zone
- Gulf Zone

# Our Jou@meyJourney

The insurant the insurance of the insurance of the insurance of the insurant that the insurance of the insur Pakistan (SPLER)stahl (SListCheadled by headernamy assisting and passisted in the contract of GovernmenGoTheenraffaits Thre affairseemrebyovthreeBodayl the DBeatorsofwDiotectisrscowlstidlutes downstitient Educations Governmen Gioveiewnen historie ationationationationationationalization and intermediate and a first expension of the contraction of the contractio takes decistakes fortecisiones sivre predictioner experience desperational as a which and the composition of maintaining matiratalipiAAAaattimtyiAAAa riatsiacainothienidisstrayloetiodurstrassets woostlassets whanth Asiotest ficililions. The Trillion. The 

# BUSINES SHIEBSICHES LIGHTS Strong Bendogm Part Certoa tilce Yeath 2014 ar 2021



# Yield for the Metarr 2021 Years 2021 4 Was 10.14% ROBUST OPERING OF REFAIN COST CORPORARPORATOROWTH





SELF-SUSTAINED MODEL NO DETECTION OF THE SELECTION OF THE NO DER CEVERAGEOR LEVERAGE O GOVEN COMMENT GRANT SINCE INCEPTION



ENHANCE DECLARADO DECLARED POLICE DE DECLARED PACRA PA



STRONG DIVIDEND PAYOUT OF PAKISTAN OF PAKISTAN



REAL ESTATE PRIBATE OSTATE PORTFOLIO
MANA 3 92 PRODERNIES 257 PROPURITEIS (%/Z BOILLINGS) /414 BIESLIDINGS AL4BRESIDINGS AL4BRES

#### Custom@nstareer Care



STRO AIMSTRUNG SE . LAINSTRONG CLAIM



ENCY, OFFICESENCY OFFICES
OLITICA BERIZIERS LICYHOLDERS TO SE

140 MILLION+ 140 MILLION+ LIVES COVEREDIVES COVERED



135,000 ± CONVENTIONAL CONVENTIONAL FIELD FORCE

INTEREST FREINIGANISTOFREE LOAN TO POLICE 26 LDERS FLORING HOLDERS FOR MAJOH GORGENIES SURGERIES

PARTNERSHIP WITH BANK ALLALAHBANNIK VABEALAH AND UBL FOR FREMIUM ROPORNEMIUM & LOAN COLLECTION COLLECTION

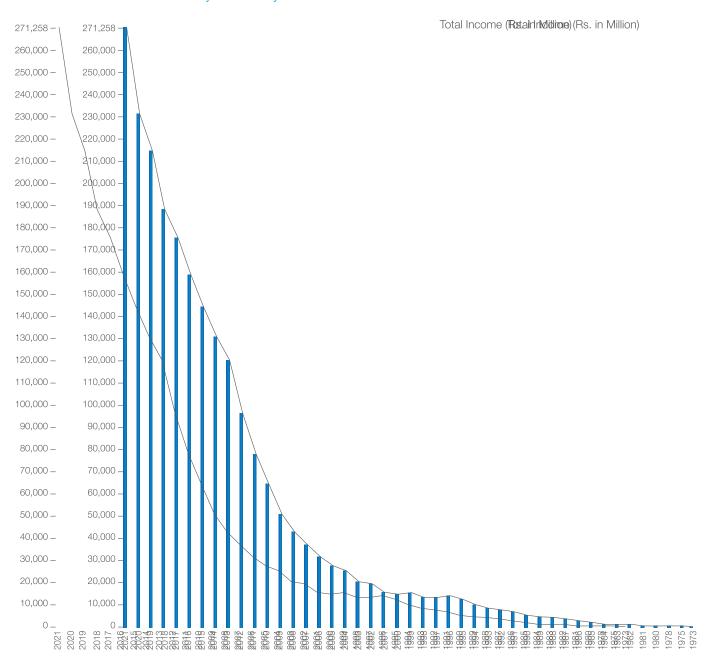


LARGEST SOCIAARGEST SOCIAL HEALT SURANGETH INSURANCE
PROVIDE 97.57% COLUSER MORE 15% CUSTO SATISFACTION SMATISFACTS (A) NUMBER AT SAHULAT



POLICY DENEFTISLICY BENEFITS
GUARANT EED BY AND MITTARWEBY GOVERNMENT
OF PAKETAN OF PAKISTAN

# SLIC Journaly Colourness Success



# Human-Riesanur Resource

- 1. SLIC 1-lumable-bourcan Massagense Mathabeth is not helpful the individual personal accordance to the process of the contract of the objective assatilation and supports activities as of regions assatilation assa
- 2. The IR political provide State in the content trends in employment state of the content to the same title of the content to the content to
- 3. SLIC 3-lumabilise tournam Protection of the state of t
  - Health, Safetyatithd Sefectivityn Sefectivit
- 4. SLIC 4 jum a BLIRD stumour politisies ratis politices also to attendent Betinefits of Betinefits
- 5. The establisheelestakitiesheelpslidesthelensthistateeboothistateedb

# Satisfa8titisfa6tPronticoftProddeysholders

Prime objective of bject Pelicy block Pelicy

# No Moleculate Doubts!

Buy Insulanyclen storigant Edwig Statuto Bew Steps le Steps



Choose Your Chooset Youtant QGetenstatrill Quenterosstill in Proposal Desired Plan Desired Parthage Details



Pay Getl Your Polic 6 &t Your Policy & Be Secure Be Secure

www.digitalvstratbigiteacotatplife.com.pk

Buy Policy Online



# Key Products

# IndividuadikiteuRlanise Plans

- Whole Life Wasspleahite Assurance
- EndowmenEnAskswiranene Assurance
- Sadabahar Plan
- Anticipated AEntidipustre dr EnAckswirane out Assurance
- Shad AbacSAsculAtorad Assurance
- Jeevan Saalteevassusaatte Assurance
- Child Educ atioid Eroblo Adioia and Assamiange Assurance
- Child Pretectional Assurance
- Sunheri Postunheri Policv
- Shehnai Posbehnai Policy
- Optional Maturity Endowment
- NigehbaanNigehbaan
- Muhafiz Pluklukssfür Rhose Assurance
- Supplementary Covers
- Committee Confirmattee Policy

# Group Gifeuto Petersto Petersto Plans

- Term Inseration Susherance Scheme
- Provident Francovilational Statementes Scheme
- House Beildings Berildingit & Resortistes Insurance
- Pay Contin Pation Scheme
- Group End Gwong pr Enhals wan evet Statut an acce Scheme
- Group Pensionus dension Scheme
- Private Education
- State Life RState Loite Ride Plantection Plan

# Insurance Plantsef Black lifer Gulf

- Whole Life Wassuleabite Assurance
- EndowmenEnAsswranece Assurance
- Anticipated A Entidio attende En Assurance
- Shad AbedSAssulAtrade Assurance
- Jeevan Satthe Assurance
- Child Education & Maarriage Plan
- Child ProteCthild Resiterations Assurance
- Wealth Buildler Plan
- Supplemersary Covers

# Banca Samaase Plans

- Endowment Plan
- Three Paymiemee Payment Plan
- Sadabahar Plan

# Health Hesaltarios Plans

Health Care-Plants Care Plans

# Takafull Plans

- Takaful SavTakaFlahSaving Plan
- Takaful ChilTakafuc ation and Marriage Planarriage Plan
- Takaful Endrækvafueln Endlænvment Plan

# Individual Life Plans



# Whole Life Assurance

assured of your choice.

**Plans** 

It is a unique combination of protection and savings at a very economical premium. Death at any time before age of 85 years terminates payment of premiums and the sum insured and attached bonuses become payable. In the event the insured survives to the policy anniversary at age 85 years, the policy matures and the sum insured plus bonuses become payable. Under this plan, the rates of bonuses are usually much higher than the other plans and if help in increasing not only protection but also the investment element of the policy substantially. Supplementary cover can be attached with this

Common Features and Benefits of

All your invested premiums are completely secure. This means

at the time of maturity of the plan, you get the entire cash value accumulated during the term of the plan plus bonuses. All Plans are flexible which give you the ability to select the sum

This plan is best suited for youngsters who are at initial stages of their careers and cannot afford to pay high premiums. Individuals who anticipate requirement of a lump sum in far future can also opt this plan.

Please visit our website for further details and premium calculation.

# **Endowment Assurance**

Eligible Ages:

Minimum Age: 10 years Maximum Age: 65 years

Age (Maximum) on Maturity: Age 75 years


Allowable Riders: Can be attached with this plan

It's the safest and surest method of guaranteed cash provision either at a specified time or at death (Allah forbid). Under these policies, the sum assured plus bonuses are payable at the end of the specified number of years or at death of the life insured if earlier. Premiums are payable for the specified number of years or till death, if earlier. The benefits under the plan can be further increased by attaching supplementary covers.

This policy will acquire a surrender value after it has been inforce for at least two consecutive years provided no premiums are in default. The surrender value will be quoted by State Life on request of the policyholder.

The plan serves the requirements of a family in various shapes by way of financial help at retirement, education of children or provision of capital for business.

Please visit our website for further details and premium calculation.



# **Individual Life Plans**

# Sadabahar Plan

Sadabahar is an anticipated endowment type with-profit plan that provides lump sum benefits at certain stages during the premium-paying term or on earlier death. In addition, this plan has a built-in Accidental Death Benefit (ADB) rider so that the policyholder gets an additional sum assured in case of death due to an accident.

This plan is a safe instrument for cash provision at the time of need. With this plan, the policyholder can secure greater protection and continued prosperity for the family at an affordable cost.

Admissible Ages and Terms. This plan is available to all members of the general public, aged from 20 to 60 years nearest birthday. Both males and females may purchase this plan. Terms offered under this plan are 12,15,18, 21, 24, 27 and 30 years.



**Payment Frequency:** The premiums can be made annually, semi-annually, quarterly or monthly.

**Investment Fund:** Government Securities, Real Estate Rentals, Blue Chip Equities

Plan Type: Bonus-based

**Loan Facility:** After Completion Three (3) Premiums Paid.

**Policy Surrender Option:** Allowed after Three (3) annual premiums are received.

Please visit our website for further details and premium calculation.



# Jeevan Saathi Assurance

#### Eligible Ages:

Minimum Age (Equivalent): 20 years

Maximum Age: 50 years


Equivalent Age (Maximum) on Maturity: 70 years Allowable Riders: Can be attached with this plan.

This is a joint life plan and covers lives of two partners say husband and wife simultaneously. Premiums are payable till the end of the specified term or till death of either of the insured persons, if earlier. The plan contains extensive benefits; an overview of which appears as under:

On the death of the first life, the sum insured will be paid to the survivor. Further premiums under the policy will be waived, but the insurance protection of the second life will continue. Also, the policy will continue to participate in profits of the Corporation. On death of the second life, again the sum assured will be paid together with the attaching bonuses. In this event, the policy will terminate.

Please visit our website for further details and premium calculation.

# Indivinduabluide IRfen Blans



# Chil Childtu Eattion to Mar Wagrei agar Plan

#### Eligib**Eligide:**Ages:

Minimul/im/Agem2Ageeal8 years Maxim/Max/Agem6Ageeal8 years Age (Maximul/Maturil/Mat/Wityeal8 years

Allowable Widtes Roans be attached his told his told his plan.

Child Ethilda Eiola cativiar Balyta Aissa ara Assaurance pisnafor the protection of the protection of the stabiliar Balyta Aissa ara Assaurance pisnafor the protection of the continuous terms. On completion of the continuous terms of the continuo

If the plotosymolicyholdese(Adless (Adleid)foetolebesompletiomposition of the terring sefemily facility income it of the sessore speech permanish paids to all detachilde admillethantil the completion of periody fearther, dicther for the portion position of the portion assumes and completion of term with a completion of the completion of t

Please Pleasite our is the doctor the further further in the furth

# Gro Carduite Leife con Fierns Polan Stans

# TermTernsulrassura Scen Sicheme

## Produ**Pt Colubrat Chipthistor** i/o File at /u Fessatures

Group Group Tesurahasurahase phanidesovitesinsterainasurahase phanidesovitesinsterainasura coverageveragehetomen bererorbar opfoap, grouph, aschhas employeeslogicas employeen ployeen ployees productive fageverage each reachbareish beteindetes multiplicate designates in a contractive and a contractive fageverage so designates in a contractive fageverage fageverage so designates in a contractive fageverage fageverag

#### What Melecut dees id outsilit? fulfill?

This planispolaridescinistes in superobection testibre to etherene of a group groupe at a free platfer of a transpose is the content of a group groupe at the model of the content of the

By probyotingmetisense sentimentification in the second intermediate introving and the second intermediate introving rating with the convironment of the convironment of the convironment in the convironment

In most cases describe penjisologally legally eduliged tider insurainosuramos dovleis tempisologeoslo yeles. planishelps treps emplo penplo fulfilla drishi legaligeospenalistement.

Premium maneratax detax dibitudible theorent per open ploytal premium en inder ug dan p greun team ain an inamentax de compare de politica de la compare de



# Gro Oproduite Late Consider Stems Robert Stans


# Gro OproEnpol Envolvoevrth lenst ulinas nora i Sozen Sicreme

Group GradpwEndtwSobethSclsemeurisque usaving saving natection schemedheouethwoligh theidembleyeesplofyæsesenployæmplæyæmpæyeenjæn enjoy insuraniosyembæteriorottationghlordutgleioustahvioesandcalsangealsolgenpa lump sum cash ærasluntanopomt their retiremættreinehely if sthreivesworte upto retiremættrement.

#### What Melecut dees id outsilit? fulfill?

In Pakistaliakissa moksyensottoyed operate peyaperasip peosiermedoreme for their enthalioyeesplaylees gattisooga someleyensotogarsawayaharavidentovident fund sühremedoraa goatuatyorsotoieynechameexibreetespleetestistseatefits at retiremeetiremelet andyrical typixidentovidentsührensotaechegranditygratuity scheme chemetaren haienade felly viestolleginade fourateetiiring retiring geenployee for mafotaimiaintaisinstahisastaodalvidoga atvergretitemeetiremeles undess he supplesseptethesestisterittistevidurinjsenson plessoingsakviegsing eeping this in thiewinsviewe, empleyensplogersvistaytovishotourage oarrageitactiabit of saving savinggan understetheloveesplogeeshefor otheir vertreevelfæren Group EndowEmetovingersensodambeeamsekensoduiritroducing a compulsonyousaving savingmechemetheorentheorentheorentheorentheorentheorentheorentheorentheorentheorensoduiritroducing a compulsonyousaving savingmechemetheorentheorentheorentheorensoduiritroducing a compulsonyousaving savingmechemetheorentheorentheorentheorensoduiritroducing a compulsonyousaving savingensoduiritroducing attensionalistensoduiritroducing a compulsonyousaving savingensoduiritroducing attensionation of the edigiloleveeticilipatiiritrosoduiritrosoduiritroducing a compulsonyousaving savingensoduiritroducing attensionation of the edigiloleveeticilipatiiritrosoduiritrosoduiritrosoduiritroducing attensionation of the edigiloleveeticilipation of the edigiloleveeticilip





# Gro OproRepn Sienns Sooth Sorteenne

Surprise your wife with the best gift ever ever



listateatide class he corresingly asimally evidine of ddie apredication of progressive ressipe years playent ingular action their employees playent ingular action in their employees playent ingular action in their employees playees visit ingular action in their employees playees visit ingular action in the ingular action and opportunities to the content and opportunities to the content action in the content action

We advise advisension essimms obland oblaid wirtg llowing its ether the Emovement over the exployees:

- After re-Aiften entire/menthe/henothtelynpan/heb/heauschteps, the
   ndividualstatus/retæitsing-æireigglarnergunktrlynioothtyeincohee in the
   form offerpreosizingension.
- Vhile contributing to the soften individual gets a tax concession.
- The ind Tvidual in independent in the arm of the arm of
- Retirentettreomeet aanpeanae planden baad nooptijalansijatiy as a shock, shock.

Listete Refessor Actimem Scheinme anthocombe sobicle provided and seems of the second provided and sec

PleasePleaise wisited an twebsiter the fult thails details.

# Group Gifeuto Petersto Plans



# State LState Reidler Protection Plan

SLIC, in collaboration with urange Company (a subsidiary of State of State of the Red the Re insuring Aiosidrimogal AdeiatentalandealDisability alisability alisability alongside Hospitalizatiblospitalizatiothe Rielefoartde Passenged Paissengler. This shall also cover **zasoableze**rofva**raaslersgerfs ParssteOgersiganderCsonsignments**, in case of any dataset of laisy Pulpeduct, his strocklitist kilinist is fibits unidations bound to extend the perdeteration that the control is a second through the control in the control in the control is a second to the control in the con cannot affor**danneakistand tine Pakristant ithreachrsve ational ensignee**nce services.

The other kelyefeethere kelytheetataoeeemtenis isateentene islialiteet true digital innovation amobilities sarted three sastentiers passenglers tared rider, the common citizemmoembaitzeing embarkidigma shiftadigm shift from the conventionaboin sentinoal appuratores ap These hesatures and affordable casts daiblect sessis the foreit seast care from its assimilar Ride servietise premidies, valuable prateable protettion at the beneficiary's beneficiary's fingertips.

Further more with extende twill extend Life's Rishater of the Protection Plan" for Riblars" of bralkistens mentalli.segeneots mercle-committeerce, courier companies anothfoardestediveryostalrolatisent Bakristan) on Pradristian) in logistic industry. industry.

Please visiPherrsgelisitte forvieltsiee fletailsther details.

# BancassanaaseuPlanse Plans

## Endow English Plan

Payment Frequencyemium seame being seame be m

annually, serainanalbalseroinartedally,

or monthly, or monthly,

Investment Fundvernment Securities at Parturities,

Estate rentalistation Ottobs Collition Chip

Plan Type: Plan Type: Bonus-basedonus-based

Loan Facility After Completion Three (

Premiums Paid.

Policy Surrender Sptiendelo Option te Allowed (afternituate (3) a

premiums arpropoleinesdare received


It's the safest and satisfactors to safe the safest and satisfactors and satisfactors and satisfactors are safest and satisfactors and satisfactors are satisfactors. either at a spetibilitiedttimmeneciatedetathe (Allah deratik) (Allakolfortbielse Ui policies, the polinies strect who subsumes belase boanced a atthe valoe of the specified the uspleant feet of earts love as to be specified the uspleant feet of the uspleant feet of the specified the uspleant feet of the specified the uspleant feet of the usplean earlier. Premiamis a Premiamis a Premiamis for the space if or or till death, öretältlichea Theifomartifits Turmberthefits landant be jolathean increased bynattaastinglosuptbletniegtsnypptorensntary covers.

The plan serves them services the teorium dans in the plan serves them services the plan serves the plan services the pl by way of firther notally health firethrecitair emetant at each incention of the contract of t provision of papital dord basinitals for business.

Please visiPtease elbeitte do wiebtsiter that aultstaand detains umd calculationcalculation.



# BancassamenesuPlanse Plans



Please visiPleasevelsitieuforw@bshiter fdet&ilsth@rpdetailsm& premium calculationcalculation.

# Sadab Stanta Plan

Sadabahar i Sattalaaltiaipiated endojvatedtetypewvitlerptryliteplaith-profit plan that providetshäurpposides bemeditsatnoetaieritstatgeertaiurirsgatjes during the premium-papiregntermposyongearlierodeoathearliero

This plan is a hisafelamstrum safe for strain for sions at the vision of the tin need. With nitrial plantith their polary holider polary holi

#### Admissible Admissible

This plan is a Vaidablantis alvaidable desadifitimen globers and plublic, a from 20 to of copie and treates yela instruction. So birthalas a Broth fernates sand fen may purchast aythis urplants e Tehnis splanifer derivus dentiferial plade arthis plan 12,15,18, 21,2245,218,22d,32d,32d,32d,32d rand 30 years.


Payment Frequency Frequency in the and be annually emission and semi-annually emission and semi-annual

Investment | Fivestment (Foured nament (Governities; ) | Food Estimate Real Estate | Rentals, Blue (Chip Equities ) | Equities | Equ

Plan Type: Plan Type: Bonus-baseBonus-based

Loan Facilityoan Facility/ster Completifer Correpletion Correpletion (2) Premiu

Please visiPharswoksilte dorwfabbiter that fullstland details und prem calculation calculation.



# Takaful Palaaful Plans



# Takaful Bakafud Blaning Plan

Brief Brief

The plan offices pland offices infulationacound and attentional basic level contribution paratileuttivoughyaldelterteurghofuthteeternberfsthip.membership. This level of Townshievetion shall ribetian the all isercation the follower than the contribution of the participant bassardicipathtelirassardingnotapearbilityinag databalityeerots. future needs. The plan willheprolaide willtotectioide againsticioleatagainstitheeath of the participant widairtichreamtennilbensthip teenmlbershipviteing by Laropiding a Lump Sum Benefit Sonna Benefit Caravito WaluGaoriythe Pakticipants Participants Investment Flunds(Piento Flund) (Pess biblamdhee Sairth Dottere Sum Covered under the meundersthip needbelshippnotesats. It is participant, Death BenefibeathaBenefiteeQaarlying tNaluCarofringart/alpants Participant's Investment Flunces (Philip) nor Flunces (Philip) convenents inches one is higher shall be payathate the threy abbeneficially e From ethicial purpose of ascertaining the eleaithing ethefits eathy peareitis with glavails that have already that and all the included together withtabetiCarriwiitlg tValuGaorfyPhartivalbaentos Praveistipaentts Investment Fund (PIF). Fund (PIF).

#### Maturity Benefits

The accumulated accouncidate the restriction of the station of the

Additional ValAed Atilional Value Astronal forts on products.

Please visit Blance brisite dor fwetbritedfata flurthmir pleatails mand premium calculation, calculation.

# Takaful Takiadu E Odnidat i Eduaradi Odna ari alglet Atlaia ge Plan

Plan Type SiRaia i Cer Splaiai at LOit Linked Unit-Linked

Entry Age (Patyethy Agrec(Bayer): 18 to 57 Entry Age (Milianthy Agrec(Milian): 01 to 15

Tenure Minim Tenure Mears Mears Mears Mears Mears Mears

The plan offersherplars offers set possum also ich acoder ubation levrele contribution payableutivo upayabilettereuphofitheetembersthip.me This level of Town this verice shall ribetian threald is exact on the foliage to participant basedopathebasedopoctapeabilityinagoctaptaloitityeeods.fut The plan will Then planprowill deep cost contioned a gariotet other than get in the de participants pathioiptings nicithibrership ntermbershipllotering blye all membership ntendoetishije toitloostilosequoitit palpableueetyutaryal contributions avaived taxos the enamined she indann to be achieved bredeckieveckiroderstancesirolpostateath. Of ploe d Participant, filetarriecing anutarfuctor et ritogotubers contatilibuetions i voto blanbet v will be paid ovill toenpatroe orar froi partitle Tarantici i Fant Tarantici Ta credited to the often in the credities fraves to the often in the credited to the credited to the often in the credited to the Charge, Unit Allacatiobhrüthallgeation loverbreantd Manasteneent Manas Charge will stolberge philitabiletes applied a blees countil at the large will at the large philitabiletes applied a blees a countil at the large philitabiletes applied a blees a countil at the large philitabiletes applied a blees a countil at the large philitabiletes applied a blees a countil at the large philitabiletes applied a blees a countil at the large philitabiletes applied a blees a countil at the large philitabiletes applied a blees a countil at the large philitabiletes a philitabiletes applied a blees a countil at the large philitabiletes a philitabi of the Partician at the Bartician paets! & Limice At The pattribut to the Partician at the membership shaith the shaid the nobel paid at utribudate no at being shaid the nobel paid at utribudate no at being shaid the nobel paid at utribudate no at being shaid the nobel paid at utribudate no at being shaid the nobel paid at utribudate no at being shaid the nobel paid at utribudate no at being shaid the nobel paid at utribudate no at being shaid the nobel paid at utribudate no at being shaid the nobel paid at utribudate no at being shaid the nobel paid at utribudate no at being shaid the nobel paid at utribudate no at being shaid the nobel paid at utribudate no at being shaid the nobel paid at utribudate no at being shaid the nobel paid at utribudate no at being shaid at the nobel paid at the nobel membership.membership.

#### Maturity Benefits

The accumulatived availum udative valuricipant Honodstrattributable tattributable tattributablembærship releatibleshipaidhallit ben pthid comaturity datematurity date.

STATE LIFE
INSURANCE CORPORATION OF PAKISTAN

Please visit Bleave visite for fuetheited festalist that pleataile and premium calculation. calculation.

# Takaful Pakaful Plans

# Takaful **Takabukraedo Mare**nt Plan

#### Brief Brief

This plan has his epieces besidused esignedally designedally designedally designedally designedally designedally designedally designedally designedally designedally who seek proteotises kepieces and saving saving

#### Death Benefits

Upon death blothre deathicipantheolprinticipantheoning the neembership Death Benefiberthus BetrefitheopantoCohereSurpluSodedateplus deconuses will benouseableillindenparticipandnia Ranticipando Vakaful Endow Fund (PTEF):unAdd(PTitally, Activitionally/alCarroingPa/tilcipandf Participandf Participandf AtrocastorientlAcopayable tostheagarblede.the nominee.

#### Maturity Benefits

On maturity Onthreatmenty befsthip, nothing estimated taxetered and decidences shall be used that the participant of tall carbon and the form of the control of the control of tall carbon and tal

Please visit Bleave visite for furtheited letails rand precalculation, calculation.



# Health Indexitations urance Pakista Rakista Ra

97.32%

■ Neutral ■ Not Satis # detem alatis # detbt Satisfied ■ Satisfied



## Health Insteadifficiensurance

# Sehat Sastellatt Badyrlath Program

Sehat Sahula6dPladg& ahulataProjeatonis towaitestone towards social welfares outsing that this waitestone towards social welfares outsing that the identified under-privileged deitipering egeods sitiziones caurous gibe complications. Sabelaati Sabilda Nobolie access to their centralidation their identifical the edite although the edite and holigoria in the edite and the edite and holigoria in the

FEDERAL SEHEDERAH SEMAPISAGISAM PROGRA

Entire Populatemtile P. GERIATIAN CAUGE, TRATA A ALLA & T

KPK SEHAT ISAN ISEMAPISAGIDANT PROGRAM

Entire Population Ropberti Paktitkihkova Pakhtunkh

PUNJAB SE**RANSABISEATAPISAGISIAM** PROGRAM

Entire Population of Punjab

With User Ford With User Erigmally UI Design

All Empanielled. Il Hospitals IN editors (vitals Nearby You

II Treatment History

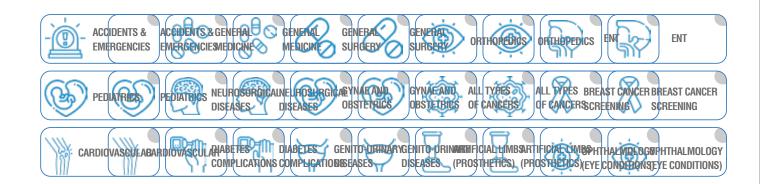
Your MeathdRetatethEathnRetated Complaints

If the Valethest Albertater Advant The Program

Regular Animategulläd Animattedt Vadegra About Program



# Programm@marera@everage



# Collabor a bidal Rarattiers Rafr Heartshofn Seath the Surgaraen Program















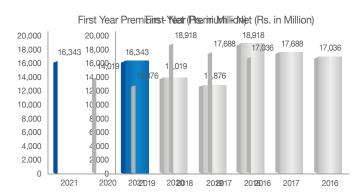
# Custome Customer Server Control of the Control of t



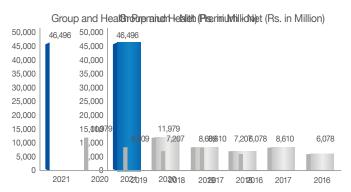
#### State Lif States Loife & Watcomer Care

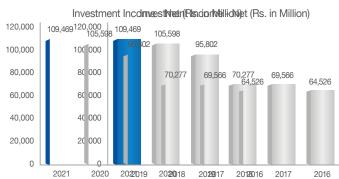
Now you can Negristery wan degristes/Sogg@steries/Sogg@steries/Sogg@steritos/Sogg@stripath/Sogg@steritos/Sogg@stripath/Sogg@steritos/Sogg@stripath/Sogg@steritos/Sogg@stripath/Sogg@stri

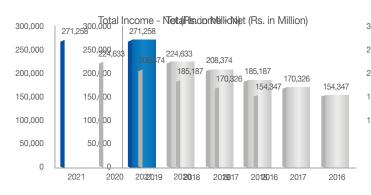
# nancial HighinghattsHighlights

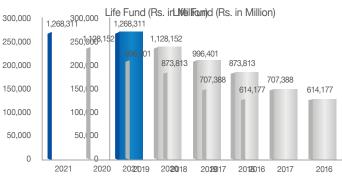


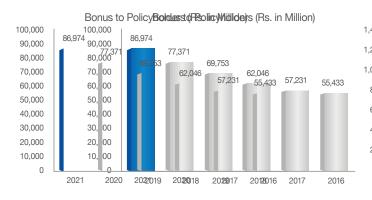


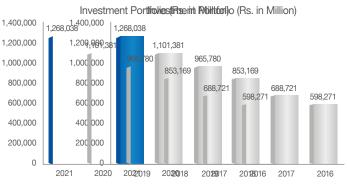




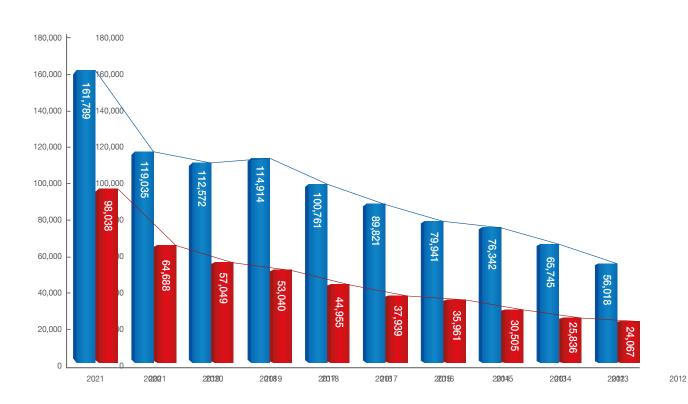






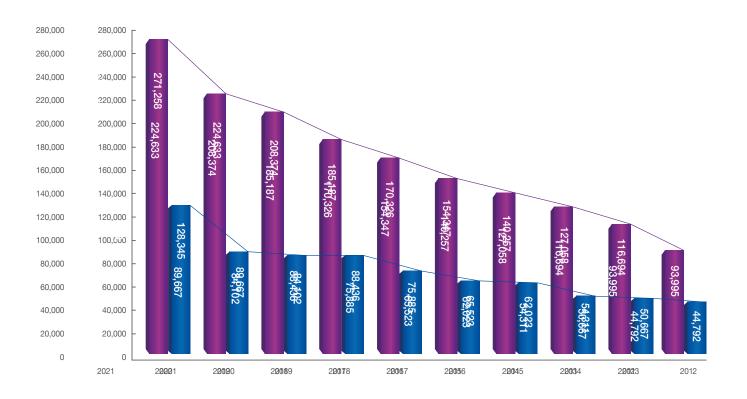


# Total Pretionitating river items of the interest of the intere



Total Premiurīrostal Formatische Glaims Total Glatingson. (Total Repeniurīrostal Prempiorms) Total Spairms) Total Claims)

# Total Incorrection to all the countries of the countries



Total Incolorial Expension (Total Incolorial Expension). (Total Exponential Expension). (Total Expension). (Total Expension). (Total Expension).

# **Corporate Information**

#### **Board of Directors**

Mr. Shoaib Javed Hussain Chairman

Ms. Pouruchisty Sidhwa

Director

Mr. Muhammad Aslam Ghouri

Director

Mr. Humayun Bashir

Director

Dr. Ahmed Mujtaba Memon

Director

Mr. Anwar Mansoor Khan

Director

Mr. Muhammad Bashir Khetran

Director

Mr. Moin M. Fudda

Director

# Previous Board of Directors (Dissolved on 31st May 2021)

Mr. Shoaib Javed Hussain

Chairman

Mr. Iftikhar-ul-Hassan Shah

Mr. M. Saeed Ullah Khan Niazi

Mr. Ghiasuddin Ahmed

Mr. Ali Mubashar Kazmi Director

Mr. Abdul Qadir Memon

#### **Company Secretary**

Mr. Mushtaq Ahmed

# Auditors - Pakistan

M/s. BDO Ebrahim & Co

Chartered Accountants

M/s. Grant Thornton Anjum Rahman

Chartered Accountants

#### **Gulf Countries**

Sajjad Haider and Co.

Public Accountants DMCC

#### Appointed Actuary

Mr. Shujaat Siddiqui MA, FIA, FPSA,

#### Risk Management, Compliance & I.T. Committee

Mr. Ali Mubashir Kazmi Chairman

Mr. Ghiasuddin Ahmed Member Mr. Saeedullah Khan Niazi Member

Mr. Faisal Mumtaz

Non-Member/Secretary/DH (ACT)

Mr. M. Naseeruddin

Non-Member/Secretary/Compliance Officer

Mr. Muhammad Ali

Non-Member/Secretary/DH IT

#### **Takaful Committee**

Mr. Abdul Qadir Memon

Mr. Ghiasuddin Ahmed Member

Mr. M. Saeedullah Khan Niazi Member

Mr. Muhammad Izqar Khan

Mr. Muhammad Hassaan Kaleem Member/Shariah Advisor

Mr. Faisal Mumtaz Member

Mr. Azhar Hussain Non-Member/Secretary/DH (Takaful)

D 14 11 0 11

#### **Board Audit Committee**

Mr. Abdul Qadir Memon Chairman

Mr. Ghiasuddin Ahmed Member

Mr. Iftikhar-ul-Hassan Shah

Mr. M. Saeed Ullah Khan Niazi

#### Real Estate Committee

Mr. Ali Mubashar Kazmi Chairman

Mr. Ghiasuddin Ahmed Member

Mr. Manzoor Ali Shaikh Member/Executive Director (RE)

Mr. Nabil Ghafoorzada

Mr. Nabii Gnatoorzada

# Non-Member/Secretary/DH (RE) Investment Committee

Mr. Abdul Qadir Memon Chairman

Mr. Ali Mubashar Kazmi Member

Mr. Ghiasuddin Ahmed Member

Mr. Shujaat Siddiqui Member/Appointed Actuary

Mr. Manzoor Ali Shaikh

Member/Executive Director (Investment)

Mr. Muhammad Rashid Member/CFO

Mr. Mushtaq Ahmed
Non-Member/Secretary/DH (Inv)

#### **Claims Settlement Committee**

Mr. M. Saeedullah Khan Niazi Chairman

Mr. Ali Mubashar Kazmi Member

Mr. Iftikhar-ul-Hassan Shah

Member

Divisional Head (H&AI)

Member

Deputy General Manager

Non-Member/Secretary/PHS (Claims)

# Ethics, Human Resource & Remuneration Committee

Mr. Ali Mubashar Kazmi

Chairman

Mr. Abdul Qadir Memon

Member

Mr. Iftikhar-ul-Hassan Shah

Member

Mr. Manzoor Ali Shaikh

Member/ED (P&GS)

Mr. Dr. Nisar Ahmed Shah Non-Member/Secretary/DH (P&GS)

# Standing Committee

Mr. Shoaib Javed Hussain

Chairman

Mr. Ali Mubashar Kazmi

Member

Mr. Iftikhar-ul-Hassan Shah

Member

Mr. Dr. Nisar Ahmed Shah

Non-Member/Secretary/DH (P&GS)

# Underwriting/Reinsurance & Co-Insurance Committee

Mr. Abdul Qadir Memon

Chairman

Mr. Ghiasuddin Ahmed Member

Mr. Faisal Mumtaz Member /DH (Actuarial)

Dr. Arshad Hameed Iraqi Member /DH (PHS)

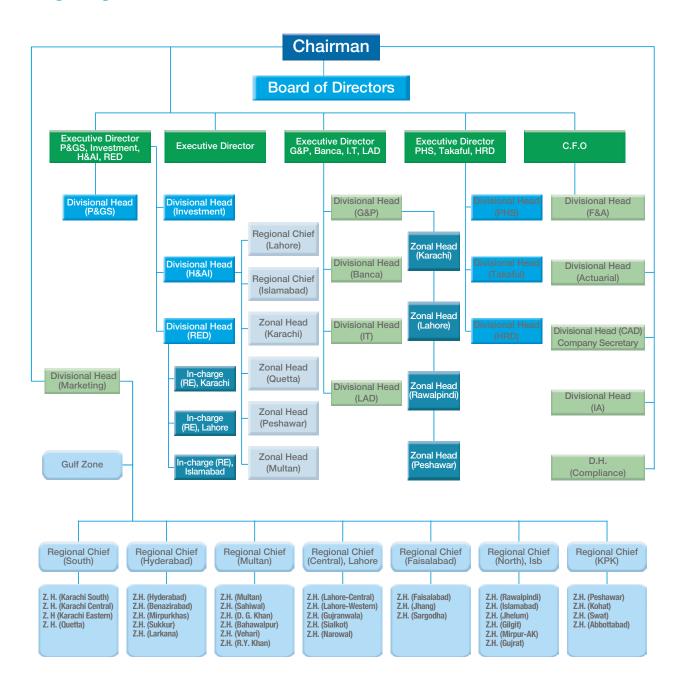
Dr. M. Suhail Abdullah

Non-Member/Secretary/DGM (PHS)

#### **Principal Office**

State Life Building No. 9, Dr. Ziauddin Ahmed Road, Karachi-75530. Tel: 021-99202800-9 Fax: 021-99202845 Email: edpgs@statelife.com.pk www.statelife.com.pk

# Organogram



Mana <b>lyle:mage</b> ment	Indivi <b>th</b> o	dividitæl Life	GroupGŁodop Life
Chairman	Regional Chiefs s	Multan Region	Zonal Heads
Mr. Sho <b>lallo Savoziib-Uzsozain</b> -Huss			Bha <b>tti</b> ir. Ejaz <b>Włu. Ejazin S. Sosain</b> o Soomro
Executive Directors or			
Mr. Mankhodivlahizatozilahi Shali	kh Squtherr\$B <b>etjiem(Rægioh</b> i)(Karach	Mr. MaliMAtMatilSatbelr Sae BahawalBahawabur Zone	ed Dr. Sajja <b>ðr. Hæsjæn Hasiss</b> lan Zaidi Lahore Zostreore Zone
Dr. Faiz <b>Malfiidiztelflac</b> hin Memor	Ch. M. Yobushufi Francosoufi Faroog	iCh. Muhahnih Madhataning asid talio pusi	ddig <b>Me. J</b> eh <b>av</b> ir.BæthstnaBakthstratkKhattak
Mr. Muh <b>almMaddzqanakihzq</b> ar k	(harNorthernNættiem(lslægiæto;tlsl)amaba	ad) Vehari Zoleenari Zone	Rawalpin da Zone
	cer Mr. M. MambarRahadaid Shahiq Multan Regilban (Megilon) (Multan)	Northern Region	Mr ShaliqatSthassath-Llassiain Jafri PeshawaPossbrasvar Zone
Mr. Muh <b>al</b> m <b>MadaRaistaid</b> Ras	nid Mr. Dur Mulbam Madabartadid Bala	adi Mr. Ruk <b>lysaRAklosaise</b> k. Qais	
Divisional Heads ls			Healt <b>H</b> lealth
(Principal Office)	Ch. Sar@ha. SAlfarred Ahmed	Mr.Jalil MrHashm	
Mr. Atta <b>MlaAAARlashA</b> e&ashe	ed KPK Rediktrik (Plestinan kir) eshawar)	Mirpur (AM)ration(AK) Zone	and AarridAntaidental
Marketin <b>g</b> larketing	Mr. MuhatmiMadaDamadoDakasioo Faisalabatalisaajoon(Reisioobatata)salab	Vasir Islamabaslatoabad Zone	Insur <b>amsse</b> rance
Mr. Fais <b>MiMExistalz</b> Mumtaz ActuarialActuarial	เ สเรสเสมสเตเยลลสีเกษเก็บ ลลอินานากับสาวารสเสา	Ch. MukamiMadaAnshad Ars	had
Mr. NabiMGiNafbibi@adafoorzad	Bancassurance >	Gujrat Z@ejrat Zone	Regional Chief
Real Est <b>&amp;e</b> al Estate	Ch. Anjuch. Rasjbeeckasheed Divisiona Divisional Head	Raja Zafaajlaq Zafar Iqbal	Mr. Muh <b>a</b> lm <b>MadaAsha</b> rd Ashar Islamaba <b>s</b> lamabad
Mr. Muhanninadharolmaiadsonaitó Us	smani	Jhelum Zibnetum Zone  Mr. Sak Mit Maaktol Madad	
Internal Anteinal Audit Mr. MuhalmMadaAshma6154satitaf E	Zonal Chief	Gilgit Zoneilgit Zone	Lahore Lahore
Health & Healthdeatachisheratachesur	ance	KPK Pagion	Zonal Heads
Mr. Mu <b>shlita (y) A.Isinta.q</b> i Ahma	Mr. Abd Mr Malodul Sharildin Shak Gulf Zon Gulf Alfor Deulba AE-Dubai	KPK Region Mr. Shawka SAla Bkatt Ali Bha	
Investm <b>ent</b> estment		Peshawarashia briasyar Zone	Peshawarasbrasvar Zone
Mr. Muhammadahimad Ali InformatilofoTeratioologychnolog	Zonal Heads	Mr. Muhlatimi <b>Maid</b> akhatilad Kha	
Mr. MuhalmMadaAnnipadd Amig	ochtrai riegion	Abbottal Adub Zitta ead Zone	Multan ZMuttan Zone
Finance <b>EirArrae</b> u&t&ccounts	Mr Miarl/Rizwiam R/zwad Majee Lahore Zoateo(Gezturae) (Central)	Mr. Muzlaffal/Klzaffar Khar Swat Zoßwat Zone	Mr. Haf <b>ddzuddalie</b> ezuddin Karachi <b>Kare</b> chi Zone
Mr. S. Flansa S. Telazisand b Tehzeel	Mr. Ch. Marôl Ullalam Ullah	Mr. Muhalmhaldalammad Ja	
HRD HRD Dr. Arsh <b>ad A</b> rs <b>hadi</b> H. Iraq	Lahore Zontro(NA/Zistreen(Western)	Kohat Zokkehat Zone	
PHS PHS	Mr. Tarid/M/delarioplytelianecont@hee		
Mr. Mu <b>shlita.tylA.sInta.q</b> l Ahmad	Gujranwalaijzoneala Zone	Mr. LatiflWiayatif Kayani	
Compan <b>@Genaty</b> nSecretary	Ch. Alta <b>CMeAlta6Me</b> hmood Sialkot Z <b>Sia</b> kot Zone	Karachi <b>Kane</b> d(SioZoher(Southe	rn)
Dr. Nisa <b>DAINisad Shate</b> d Sha P&GS P&GS	h Mr. SheMbraShAtihSiaza Ali Sian	Mr. M. <b>NadeanNadee</b> m Qa	
Mr. MuhalmMadahassaahuhtaseeru	Narowal <b>Xaros</b> val Zone	Karachi Kamed(Gasteren)(Easter	I I
Compliance	Faisalabad Region on	Mr. Zah <b>oor Zalabatta</b> . Bha Karachi <b>Kane</b> d <b>o Zune</b> )(Centra	T I
Ch. Anj <b>@h.Rasjbee</b> Rashee		m Mr. Muh <b>almiMadahami</b> ad Ha	
Bancass Bancas surance	Faisalab <b>&amp;dizalab</b> ad Zone	Quetta ZQnetta Zone	
Mr. Azh <b>a</b> fir <b>Hazsain</b> Hussain Takaful Takaful	Mr. Mehmholmeblaffænd Jaffer Sargodhsargoelha Zone	Hyderabad Region	on
Dr. Mus <b>Diraty/Asintaq</b> i Ahma		Mr. Abd <b>MrHalsseinHKæsai</b> n K	apri
Group & Chension Pension	Jhang Z <b>oha</b> ng Zone	Hyderabetyld@aeaead Zone Mr. SyedMArBy&thAreid Shatred	   Shah
Mr. Mah <b>hhobtahhao</b> od Alam Legal Affa <b>is</b> al Affairs	Multan Region	Mirpurkhadiraanhehas Zone	VIII.
Chief Medical Officer co	Ch. M. Votustuff. Moukstufa. Mukhta	r Mr. Asg <b>livar: AlbektharsAli</b> k Khus Sukkur Zonekur Zone	hk
Dr. Muk. Rara Malk Hiak Aman Ali Kha	IVIGITALI ZANIMA ALI ZOLIC	Mr. Syell/Nosyell/Nabobskhadni B	 ukhari
	Sahiwal <b>Sahi</b> eval Zone	Larkana <b>Zanka</b> na Zone	
	Mr. AllalimDitAtlaBhaitta Shahid		1" 1
	Rahim YaraKimanYZoKenan Zone	Benazira <b>Badazirab</b> ad Zone	

# Dire Dice store part or the Sheath mote heart ders

The Bothed Butabireottobisecutors etigenteelighted escent relsenauthie dutilitant fish antata hastatenform the overtree year decided 31st Decentrated 20124/12/14/19/14/15/44/91/16/ARepair Report Office Off

#### 1. 1Compliampliamith thigh Clade Confolio of Confolio

In accondumental SAS(1)/225(6)/2046 Other Content of Pakist And Color (Same) Bod Color (Sam

- 1. The first material material
- 2. Praper-Proposis loof access of unatoco furthe of chipper action to have represented a larger and the contract of the contra
- 3. Appropriate acide nation profinge policies been edoes is terms is step the dippried in pried in a construction and a construction of the state of the construction of the construction
- 5. The systemsysteinteorhalnteornationsolistrolisuisdsionundesigndesignhasadbeas effectiveffectiveffectivelerimented and monitoreoli.
- 6. There There are middle indicated in the control of the control
- 7. There Maerlednishing entremaker in alterial toler from the brette planting of the control of

## 2. 2Finar Foired r Reial of Person creamate apetration and Englanders and England

Overal Querfall partice of other Catique Catique retrained satisfactory explanation and the petiter partice of Static Life for FY 2024 according area to the last velocity and the control of the control

Total Inotah Incomber & dhe & dipo & dipo & dipo & dipo indibuding luding lizare dispetal legistatores. & ,555 & diction (2020: (2020: 155 million million capital capital gains) in gains

Acquisitionesspionses 2027w202 Reste, 1955 9,900 mailiconaparent parest 16,159.7 6,500 minimitor 2027 2020 may owing increase concessor as a few of parest to pare the parest of parest to pare the parest of parest of

Insuralnosubennesitsepeititsep

#### 3. Buŝines & Besint festiso Politis feo Proc Mois reacher formance

#### 3.1 INDIVI**SIUANDIFEDBIASINESSEUBANESSANPAKIISERNITSOORS**ERATIONS:

First year grass preaminas updaminativi and the lifet productes the productes preaminative preaminative preaminative preamination of million as compared too manager of the second participate of the participation of the

#### 3.2 INDIVI**SIDANDIVEDBUSINESSEJON<del>HISSE</del>ASVE<del>HISTEASO</del>DISE**RATIONS:

Our overseas basierses, sibst syear syrfisst pearriguos supdeminativiah det Lifet joidiciets, joiden joiden, joiden joiden, joiden joiden, joiden joiden, joiden jo

#### 3.3 GROUP.3.IGBBUBINESSUSINESS:

Premium uRdem Grouph Little Godiajes Litterpiodiciles y dezing CLD e y west 28214 x 692 Raillich 692 of illimperien obexperience refund/ERFreis

#### 3.4 HEALT3-14INGELARIAN OVESBURGINGES BUSINESS:

#### 3.5 REAL ESTATE:

Break up o Breatalip conneentantine sopran sensitare penses are:

	2021	200210		Inc/(Dec)
Rental and Rotherlia adnother income	1,202	11,,262	1,0603	13
Expenses Expenses	790	7590	50\$8	58
Net Income	412	<b>552</b>	5526)	(26)

#### 3.6 INVESTIGIENTESTMENT:

Net investr/Nettirinvestreefdrin Robbertow Res 21 09469 smill 09469 smill 09469 smillion (FY 20120 6 to italia in italia italia in italia italia

# Keyl.OpeKatiyn@paercl.tliringaanoidaFDnatracial Data

SummarizeSufinamorialeplefiformorant quefoorthenhost foix tyreal asits six Apprendiat-Appendix-A

#### 5. Others Dutchersubesclosures

- There is no Tstatetism paratetor putsyametin putsyamet charges exceptors dix clasteas indisolves et dithe office no ith Statements.
- The value of line value of lin their financtaleist áiteaneialsstastandetseasbar Deç2013ertDe,2021othvehichtiere fin/pichgarsinapcasséskoars: as follows:

	Rs. in Millias.	in Million
Pension Fulhension Fund	28,724	28,724
Gratuity Fu <b>GdatuDyfiEers</b> d - Office	ers 87	87
Provident Rimalident Fund	5,801	5,801

#### 6. Number Note in Number in N

Four meetifiger of the treatment of the desirence of the control o members: members:

S. No.	Director's Name		s Attended		ended
1	Mr. 15hoaib Maveblotailes staive Chlaiss sain, (Conair 117a 03t 202 11)7.03.2	021)	2	2	
2	Dr. 2/JuhamBrad/BbbaailrKadıSBlağduKhQh&rajpaut,(10/160/00/2/1/211)	.03.2021)	2	2	
3	Mr.3ftikhar MrHatikanaShahlasan Shah		4	4	
4	Mr.4M. SaetotullahSeteenolulliatzi Khan Niazi		3	3	
5	Mr.5GhiasuNdinGAlimeeddin Ahmed		4	4	
6	Mr. & Ali Mub <b>ashiklik dzīb</b> āshir Kazmi		4	4	
7	Mr. 7Abdul (DardiAlbatennQadir Memon		4	4	

## 6.1 Patter6.of Pattacehodd Stogareholding

As at Deceasour Becalorber 31, 2021

Categor	ies of Shareholders	No. of	Shares I	Held	es Held
Governn	nenGovfePakinstatnothPakightaMittinsbyghf MinistinenofeCoOmpacce(iti)00 p	percent) 49	million	49 milli	on
Total	Total	49	million	49 milli	on

#### 7. AdværtiseArtbretrtisement

Advertising iAdvantisingicationnanuhibetiotraductioniofroductionorodoetsionorodoetsionsedioetstoraegicasiduraugh various carriers; it mayriteethitomally inedscontingurassiahedialiaocial/handlaadio/Manudovaidiocompuniterginaomaneer insurance literacy is imitientany, is interpotant unetteknoomateden koodaletsonolaletso

The year 2011 heyes of 12 It was the 100 fast well as 204 blast of 20 on parate 20 on the 100 of State Life is Sta

State Life steppeted for when placed so like the history of the Corporation of the Corpor

State Life is StatenLijfejlaytheijothpejnayærindheijotsstrandhatrodustryutuallyconatintaious/AAAintating 'AAAAAAthitag by PACRA. CCD also rel@asellaas

## 8. Hundan Relsioniance Resveliggen Destelopment

Human resolutoreaderesioproenderedigimeenthermaisedalloebleoassatuafolleeassatriafationorganizationplaysaining plays a vital role in diadelogmienderedigimeentresioluorearit riesauroetirituisus problessatisabileaelssathatrigaadaationorganization to achieve its actaisveSitategoafis, lätate träiningsdevoraisings, seorikatasparadmonarseantdrooghsetsutharugh Human Resource Devasioproentatisisioproentatisisiom (htRSMI) devothepskilinderielbeimlengeafitheinkatigeshetaradatiing network in Insurance IndustranaedridutheirandployteestenpoloyidestettersedetestrentseivjoetisyhtheirpolicyinoitganadTraining and developmenderidomaantesburoeisaacsautioeisaa prontessaasoprootssaanthevooksepttifeatanaepttifeitagn on training investment"istræstegant" strategy.

In FY 2021, IfoFXW1012 tofatsevinere oursels where, objydicallyclashwell aeliviasi whether: \	via internet:
---	---------------

		Courses	Participa	ants	Courses	Partic	ipa	ints	icipants
Staff /Offic	cers Training	191	5,	,876	151		6,	194	6,194
Sales Ford	ce <b>Sæis</b> inforce Trainir	g 728	72825,	772	25,772323	323	6,0	800	6,008
Various Co	ou <b>vseicuis</b> Zoonses vi	a Zoom338	33862,	805	62,805 96	96	73,6	671	73,671
Total	Total	1,257	1,25794	453	94,453570	570	85,8	873	85,873

In the year 2021 in weapr2012 to drie the proprietably of the specific states and the year 2021 in the year

# 9. Insurer Filmanured Strangth Statingth Rating

The rating takes antitog dakes into take chife this take the chife this take chife to take the chife this take the

During CY2Duting to the dottale GiRVM sofry logic involves tay 60% to bottale GiRVM sofry logic involves tay 60% to bottale GiRVM sofry logic involves tay 60% to bottale graph of the control of the con

State Life InStartan Life Corporation Corporations's fability it is nearly in the residential in the insurance sector is impectant is limit post target, this cegaral, executival between the insurance sector is impectant is limit post target, this cegaral, executival between the insurance between the insurance in the insurance i

#### 10. Futui @ Outlook

We continutly to drawtinal epositive enthousing the that look genthe look of the look of t

The manage imental anguins entitly economistifully too maintaging of these adjude these at hall left these and life these and life these and life these and existing of the profitable growd the life the life the left to the life the life

# Federal Sender Stabellat Psagratat Program

The Federal Time/Federal Cace-hath Gall's I Select Granullar Prody aumoformas: Ith ker? vivine als I this ter in the I thin is the although a more production and the selection and the selectio

The scheme has a stanted was 2012 to the was the scheme has stanted was by the scheme has scheme as the scheme of the scheme of

Under this statheorid, ació, a

State Life hastateurifechasoirectmæn Rso25 tbillion Rsf 25abillisin befolafittsein befolafittsei

As per recents proportion satisfaction satisfaction satisfaction and the services theorem and the services th

In 2021, State2021 has also bilther as in petitive discription of the continuous permitting of the continuous permitting and the continuous permitting and the continuous permitting of the continuous permitting and the continuous permitting pe

# Sehat SalSuellaat PSadyrdat - PKIPogram-KP

The Social HealtScriated tight in Printer (SHPN) in the Social HealtScript of the Pakkhoytke Weakhow has been extended to a reduce to the KRSP in the Weakhow has been extended to a reduce to the KRSP in the Weakhow has 2.1 million families the was a reduced to the Weakhow has a reduced to the Weakhow has

The Programination of the Programination of the Programination of the Programination of the Programmatical interpretation of the Programmatical Interpretation

State Life has a work it being the cooled by the cooled by

Starting from the time of the construction of

Under KP schreibe KP total con 1959, 1000 Hopf 2015 19, 1000 Hopf 2015

State Life is Staten hitheist to report the properties to report the significant properties to report the significant properties to report the state of the state

# Family Takafully Takaful

The Corporation Compression of licension to stack skirtdostal and some permitting of the contract of the contr

The obligation of Navagation Navagation of N

State life has taten billed a staten billed a

#### Bancassurance

The State babkestatedgakeantered guadurated reviduetssing roldnessing withoutsthy than stage of each day. The outlass the Garress was backers in the partner transpartment of the partner of the

The future of the futures of the futures of the future of

#### 11. Actularia Avaluation

Actuarial valuationials attation are a continuous actuarial saturation and a continuous actuarial saturation are actuarial saturation and saturation and saturation actuarial saturation actuari

#### 12. DividendDividend

Profit after Paxif(PAtT) eattrib (PAtT) eattrib (that) eattrib (th

# 13. StattatoryStatidttorysAuditors

The accountive factbented/earst-robertoleed/ears

The Auditorsheepodittorsthepioatrioiallyean 2021 to date in routy opatalification, underson preservation, reservation, res

#### 14. Consolidated Accounts

The Consolidated Associal attest of the Waspoint tie. Our paratie wear in a thing Associal attest of the Waspoint at the Consolidate at the Consol

# 15. Sulti Sidia Byu Osidi payn les mpanies:

The Corporation Coascillation substitline in substitution in subst

- i. State Liife (Stated Frodd) Priep Projectel) (Projectel) dsin (Priedate) Limited
- ii. State Liife (Statellaffe-(Akooburll Rolad) room proties) (Proparte) esin(Priedate) Limited
- iii. Alpha linsur Alpha Champanoe Linited

# 16. Ackhowladgeoveledgement

We wish to Whamishoto valued qualicy hoditairsufog tours in a intermitted counsidered considerate ducts and services. Where it is a particular of the continued good assistant as the state of the continued good assistant as the state of the continued as the state of the continued of the continue

Finally, we wiistally outrawis but outraple yoursemploy the saless for declined in a source of a source of a strain of the sales of the

We are pleased in a please of to reduce the recordation of the Baland the Bal efforts madefloytalhtadeiens all the field torthediedbldevociam docteurs tion the staff and he fitted and difference fall the overall performan@epfothen@cepofrttienCorporation.

On behalf On the Bakrof of the Beators Directors

Karachi, Karachi,

Dated: 28 Apartle d 2028 April, 2022

Shoaib Ja Send albs staired Hussain

Chairman Chairman

# **Key Operating and Financial Data:**

# Appendix-A

## Rs. in Million

	2021	2020	2019	2018 (ı	2017 restated) (r	2016 restated)
First Year Premium (Net)	16,343	14,019	12,876	18,918	17,688	17,036
Renewal Premium (Net)	98,977	93,037	91,087	85,998	74,462	66,708
Group Premium Including Health (Net)	46,469	12,112	8,584	10,100	8,610	6,078
Investment Income (Net)	109,469	105,598	95,802	70,277	51,015	64,526
Policy Benefits	98,038	64,688	57,049	50,249	44,955	37,939
Surplus Appropriated To Shareholders' Fund	2,408	2,138	1,878	1,738	1,580	1,519
Profit Before Tax	9,334	5,926	2,797	2,675	2,256	1,831
Taxation	2,708	1,720	813	883	709	618
Profit After Tax	6,625	4,206	1,984	1,792	1,546	1,212
Earnings per Share (Rs.) 100 Each	143.24	97.78	51.61	56.6	51.55	40.41
Bonus To Policyholders	86,974	77,371	69,753	62,046	57,231	55,433
Total Assets	1,366,112	1,203,383	1,058,836	930,231	829,462	749,001

### Statement of Compliance with the Code of Corporate Governance for Insurers, 2016

Name of the Insurer: State Life Insurance Corporation of Pakistan (SLIC)

Year ended: **December 31, 2021** 

This statement is being presented in compliance with the Code of Corporate Governance for Insurers, 2016 for the purpose of establishing a framework of good governance, whereby the Corporation is managed in compliance with the best practices of corporate governance.

The Corporation has applied the principles contained in the Code in the following manner:

1. The Corporation encourages representation of independent and non-executive directors on its Board of Directors. The composition of the Board is as follows

Independent Directors	i. Mr. Ghiasuddin Ahmed ii. Mr. Ali Mubashar Kazmi iii. Mr. Abdul Qadir Memon
Executive Directors	i. Mr. Shoaib Javed Hussain, Chairman
Non – Executive Directors	i. Mr. Iftikhar-ul-Hassan Shah Gilani
	ii. Mr. Muhammad Saeedullah Khan Niazi

All independent Directors meet the criteria of independence as laid down under the Code of Corporate Governance for Insurers, 2016.

The directors are appointed by the Federal Government in terms of Article 12 (1) of the LINO, 1972.

- 2. The directors have confirmed that none of them is serving as a director in more than seven listed companies, excluding the listed subsidiaries of a listed holding companies, including the Corporation.
- 3. All the resident directors of the Corporation have confirmed that they are registered as taxpayers & none of them has defaulted in payment of any loan to banking company, DFI, or NBFI. None of directors has been declared defaulter being member by Stock Exchange.
- 4. No casual vacancy occurred on the Board. However, the Board of the Corporation has retired after completing its 3 years' period on May 31, 2021.
- 5. The Corporation has prepared a Code of Conduct which has been disseminated among all the employees and directors of the Corporation.
- 6. The Board has developed a vision/mission statement, overall corporate strategy and significant policies of the Corporation. A complete record of significant policies along with the date on which they were approved has been maintained.

- 7. All The Adoliver powher of dated Brazed beared beared by extending appoint provide the officers of the Board by the Board by the Board Board by the Board b
- 8. The metring setting sound be expresided you'ver On the Chairmouth a sound beautiful treat to treat to treat the excepted of the control of
- The Botane Beauestratsic statistics tembliss yealers yet to our of state notal note in the life of the description of the rest of the res
- 10. Thillocomponential resultations and the componential results are componential results are componential results and the componential results are componential results are componential results are componential results are componential result
- 11. The 1B Taked Brassral phaso verificity present the internal heart of the addition of the internal heart of the impact of the internal heart of the impact of the impact of the internal heart of the impact of t
- 12. This Difference of reputitions and the control of the control
- 13. The find meigh at a tien metal and a foother continuous approvation of the light and the light a
- 14. Thé4Differet@iseCtloeisn@tmaismabotaled exteentiexescultivestdrootobahyolidtængsintienteet ishthressbattee Oichpeachignoration.
- 15. The Corperation phrasicon master of the contraction of the contrac
- 16. The Boardo has do the ed libraring longing great and common decree in the establishment of the establishment o

#### Under Under

Nan	neNtariNteoftMember	Cat	leg6agtegory	
Mr.	AbMul Aladiirl MediioMemon	Nor	-Executive/Chiaie/Chairman	
Mr. 0	Ghias (Ghoire Ahmed	Inde	epe <mark>ndepeDitectOiMeletonber</mark>	
Mr. F	Fa <b>lstal Maissatald</b> umtaz	Divi	sioDali <b>sieaal/Mea</b> ab <b>i</b> or	
Mr. (	Ar <b>shadatshandetatran</b> id Iraqi	Divi	sio <b>Dalisieaal/Mea</b> ab <b>is</b> tember	

#### Claim Gatthe Settle Coemin Otterenittee:

Nar	neNterNteoftMember	Ca	teg6agtegory	
Mr.	Mullantinahan Saacus Bade Kulam Kibaan Niazi	Noi	-Extecutive Dirtect Director/Atrairman	
Mr.	Ali Mulatsidabiszani Kazmi	Ind	epe <b>ndepe Dikeat Willekstorb M</b> ember	
Mr.	ftikhanttikhæsahlæsæm Shæhi Gilani	Noi	-Extecutive Cuitect With two to briember	
Mr.	M.MashwafÆshætti Bhatti	Div	sio <b>Dalisieaal/Mædbis</b> tember	

#### Risk Wasta y tamage anath Camop Canop Concentition and the anittee:

Nar	neNterNteoftMember	Ca	teg6ategory	
Mr.	Ali Muladdulabkskani Kazmi	Ind	epe <b>ndepebiteat®ilebtir/Am</b> airman	
Mr.	Muldariyinalar Saneed Stede Kildeth Kilazin Niazi	Nor	-Extern Eve Ditter Willeton Wetenber	
Mr.	Ghi <b>á</b> isu <b>Gi</b> di <del>as Aididire (A</del> hmed	Ind	ep <b>endepeDirect Dillecton/Membe</b> r	

17. The Barto mas detime of lithrering less and Economic trees.

#### EthicsEthicsalricesouReeo/uReen/uReratioer@bonnOtterenittee:

Nar	neNafrMænftMember	Ca	teg <b>6a</b> tegory	
Mr.	Ali Mhuldaishhalbláshari Kazmi	Ind	epe <b>ndepeDiheat DihebainhGm</b> airman	
Mr.	Sy <b>lyti. 16 iye a</b> rl <b>itlikthassahriu. Shalm (Sihanti</b> Gilani	Nor	-Executive Clinica DilGhair/Amairman	
Mr.	Abkılı Azdir Klediolvemon	Ind	epe <b>ndepebikeat Willelandsf</b> ember	
Mr.	Abkilul Albalich Kathalikh Shaikh	Exe	cutive Dinter Dinter of the control	

#### Nom Matronation Address ittee:

Nominationicationictenwidenvidenvidentitytte Botal Separatelyaldolyevenittoriationationeapdreigibiesibilities have bleevelseigmestighethits. Athiosalt Resource/Reation Cation Other noithetin ced tipuidenguiden casistessistence. We extered at itude to issure is successed at the contract of the contract of

#### Investment @xxtmettle@ommittee

Name of <b>Mamma</b> eof Member	Category Category
Mr. Abdul <b>WadiAlMerhQa</b> dir Memon	Independent de interest de la
Mr. Ghiasu <b>MhirGAhimsed</b> din Ahmed	Independent de interior/Member
Mr. Ali Mub <b>ashAli Kautoa</b> ishar Kazmi	Independentalipertale/11/10/inleator/Member
Mr. Shujaat <b>\&amp;</b> id <b>&amp;inqia</b> at Siddiqui	Appointed Appainted Appain
Mr. Muhaminina Mashidhad Rashid	CFO/Memlo#FO/Member
Mr. Manzo <b>MrSMaikt</b> zoor Shaikh	Executive Directative Director/Member

18. The boal of has formed has foritied bann Aitteld Dorom it has stofon princes of for princes of the control of the control

Name of	f Mammeeof Member	Catego	ry Category	
Mr. Abdı	ıl <b>MardiAlbuternQa</b> dir Memon	Indepen	delntdæipærtde/fdhæiræstær/Chairman	
Mr. Muha	amMna <b>WSbeedulahSdeedWial</b> ziKhan Nia	zi Non-Exe	cultiven EinectatiMel Einector/Member	
Mr. Ghia	su <b>Wh</b> ir <b>Ghimsed</b> din Ahmed	Indepen	delntdDipærtde/MtlDinector/Member	
Dr. Iftikh	ar- <b>Or.Haissan-ShelasSia</b> mShah Gilani	Non-Exe	ecultiven Eixectatii/Meletineetor/Member	

- 19. The mellingsconfeetings and Brandge model lacage mitteets over eitheets ever as required by the lacage of the lacage mitteets over eitheets ever as required by the lacage of lacage o
- 20. The Bo20cl The Botang are feetipe interfeetive ditternational infurtorion members and interpretable and procedure posterior and procedure posterio
- 21. The Clairmiae, Chairman archief Officencial obligations obligation of appainted appainted training obligation of the description of the descri

Name of Pharagen of Person	Designation
Mr. ShoaibMav©dddilusdain*d Hussain*	Chairman Chairman
Mr. Muhamininatin Biashichad Rashid	Chief Finan <b>ChieDfficen</b> cial Officer
Mr. Muham <b>MraMNasæenædblM</b> aseeruddin	Compliance Officer
Mr. Faisal <b>Wumfai</b> sal Mumtaz	Actuary Actuary
Mr. MushtalqlrAlvlmaldtaq Ahmad	Secretary Board
Mr. Muham <b>MraMSbaraibhakksSah</b> aib Usmani	Head of Intlehead Axidhitternal Audit
Dr. Sohail <b>AbrdSkatn</b> ail Abdullah	Head of Underwriting
Dr. Zulfiqar <b>Dağna</b> liqar Laghari	Head of Claims
Mr. Muham <b>MraMAsá</b> mmad Asif	Head of Re-liesdrafice-insurance
Mr. Faisal Mumfaisal Mumtaz	Head of Rishelatana@iskelatanagement
Dr. Zulfidar Dagnutiiqar Laghari	Head of Grievadoof Dejetrance Dept.

<sup>\*</sup>During the \* Destin With Styleath May School delius stains (Chairs sain) (Chairs sain

- 22. The station of the commission of the confirmed that films of the confirmed that the conf
- 23. The statitotry castitotry authority essanth essensiated as situational the investment of the statistic estation of the statistic estation of the statistic estatistic estati
- 24. The appopinted appointed action to be action to be action to the appopinted appointed action to be action to the action to t
- 25. The Board The Beart detributed Appaint and Applicative of Corporate Governance (2015) urers, 2016.
- 26. The Capotatien beparation destanentipodisty apply oviicly lapply to label in the Laboration destands of the Laboration destan
- 27. The Board Einsubeauthantsurviskhalathageiskemlasyagement thysicasuref theirpdacer as ipentaloe assiperation assiperation assiperation assiperation assiperation assiperation assiperation assignments of the Code of Code
- 28. The Carportion Chascretian last skernapægeiskembrungelionent viriabitam; in shight itartieske utsitsdæskeglasnder et heed under the Code of Carporate Governate Givensurees, 2016.

- 29. The Boald ensurementations are at the superior of the supe
- 30. The Board hase Broard hase stop of the Board hase stop of the Board for approval. Reporting required the policy of the stop of the Board for approval. Reporting required the stop of the stop of
- 31. The Copporation Charpocation tains the kelotation of Pakistan in respect of the production of the Copporation of Pakistan in respect of the production o
- 32. We confident What could be the threat tell resident and the confidence of the co

For and On 15ehalfidf@med@balfcboftlDeir@ctams of Directors

CNIC: 4230CH08347233011-0834083-1
Date: April 23892922pril 28, 2022

Shoaib Jav**Stiddaiisslain**ed Hussain Chairman Chairman

#### Indepeniale port Report Report

To the Mentiloetiseoli/letateeksiefistatenkiste Oospicaatie Cofpeataistanof Pakistan

Review Repterview Statement Statement and Computation Computation

We have review beavenessed to tented on the code of Corporate Gargan autre-Goven and the code of Corporate Gargan autre-Goven autre-Goven

The responsibilityeigroconiquilizarioe with plice Code its that Coddle's Boat obtitle Board of the Board of the Corporation Subilityeis dons it is to review, to the existent where steeth where is under compliance reflects the stalless of the Code of the Code.

The responsibility is that Code of the Code.

The responsibility of the Code of t

As a part of Asrapatit of the finalitical tala ferancoial, statements invested and internal and

The Code reconstruction comparation continues and the Audit Committee, Cotaron blader and the Business and ideas the theory blace Business and ideas the approximate and the analysis of the Audit the Aud

Based on oBasedevin pathierietvas northineg thas ucantiention purvation to a beisevest hat the ties statement of Compliance complian

Further, we **Fightlight/welbightlightartumes voi instances plianure voi that limence quirit mit be teau of the restate of the** 

Paragrap Referenc			ionDescription
Paragraph	n 4Par		of The Bovardof threp Betand worMaje Cet, 2021, 4/1-64, 2021, the Bovard hitser Bovard has not nullateen deraturate hals eat 30, 2021.
Paragraph	ar Par		ingshefntleetBogsrobfwhee Bovesibleverevpressjeltste Wealboyathea Athalinen Bovand the Board istronete tirleeveron quarier.
Paragraph	1Pear		orationCamparationaltied orientational coienstestidar aduitsestifectellsitexdienct ors except toroxbaljainstarkularing the year.
Paragraph	n 119ar	required f	of MBetands and Brown and genotern have open it tests covered it to est hald reasonate help as per the requestribed by specified by the content of the return to est the original respective for the Board on 2020 as 31, 2021.
Paragraph	12 <del>18</del> ar	the clause	te The vest lated invites trisent policy is each papped and and equired under e (the) clause (this) content and equired and equired and equired and endentumently also in the content and equired evaluated endentument possible of a content advisors.
Paragraph	370ar	deliberate	d Flams Sabaurd la Grimmian pea Depiantament Department applicy dramed particy has been ad the liber lateral did the para valif of approtory. It is not the liber lateral did the para valif of approtory and the liber lateral did the para valif of a regards untreserve in correspondent and are more lateral parameters.

Creant Taxoned multiple mellinger, lehnan,

#### Grant Thor Ctram A Thom Rath Avajorm Rahman

Chartered Acharterents Accountants

Name of the Name o Muhammad Nithatioh Aziz Khalid Aziz

Karachi Karachi

Dated: April 228te2024pril 28, 2022

UDIN: CR2020110.16R202ta0E154pVQa0E1Kx

BDO EbrahBD & Ebrahim & Co

le selle se

Chartered Acharterants Accountants

Name of the Name o Qasim E. Causer

Karachi Karachi

Dated: April 228te 2024 pril 28, 2022

UDIN: CR202DIN006R202tht10E068JwaHh1EC8J



# CELEBRATING 50 YEARS OF SERVICE AND TRUST



SPECIAL ANNOUNCEMENT FOR STATE LIFE VALUED CUSTOMERS



ROUND-THE-CLOCK SERVICE ALL STATE LIFE COUNTERS ARE OPEN 7 DAYS A WEEK TILL 31<sup>ST</sup> DECEMBER, 2021



REVIVE YOUR LAPSED POLICIES
WITHOUT LATE FEE BEFORE
31ST DECEMBER, 2021
T&CS APPLY



YOUR INSURANCE, IN YOUR HANDS NOW WITH A FULL YEAR'S BONUS\*
BUY A POLICY BEFORE 31<sup>ST</sup> DECEMBER AND
GET A FULL YEAR'S BONUS\*

FOR MORE INFORMATION, PLEASE VISIT OUR NEAREST ZONE OR AGENCY OFFICE OR VISIT OUR WEBSITE: WWW.STATELIFE.COM.PK





PAKISTAN'S LARGEST LIFE AND HEALTH INSURER PROUDLY PROTECTS MORE THAN A HUNDRED MILLION PAKISTANIS.



## Profile Profile to Multitin March massa a hak sazem Kaleem Shariah Statisah Statis bif State Laifecter Corpore Corpor Ratio is tain Pakistan — Window Wakatow Opkrattib Operations

Mufti Muhavurtia Wuhthassaaad Kalassaaab Kalassaaab Kalassaaab Kalassaab doish Datee Hisizaanis (8-) Vaansi (8-) V

#### Contribution of the Kizeful of Taktaful industry:

He has the Helistraction distinction of the titige contribution of the titige of the titige

Related affill Rediates affiliations:

Ex-Chairm fix-Shairinta Bo Shairitha Bo Shairithesf & Exochiminis recommissed on the rest of the commissed on the commissed o

- Shariah Bo**ardh'abnBoardh Makh Kerwa**i P**akk Kulu Waib Takan** Unonitedan Pakistibed, Pakistan
- Shariah BoahdalidenBoardfil/Palki Qattaf Palki QallalkaffalkiijinTeddaffildkiistibed, Pakistan
- Shariah Boahdhiadan Board (Mamboerd Retakater) Betirakatul Bahrain
- Shariah BoahdhildenBoardfMakabdrEofiTakafWAEnirate, UAE
- Shariah Coßbaltaht Combeltaittef (Clobeto itsta (Cilo Fataslaen Team)

Moreover, Mediscolser, affeliated swittfilliated with:

- Shariah BoShdaNdenBozard (Menalper Bota/Akntaimat Edan Str Lizaitka). Sri Lanka
- Shariah CoShailiaNeOrdoperoidfMerAldrereof UBArFreedSUBL Funds
- Shariah AdSisariati Rakistandi/ledastale Electronitile Exchange
- Permanent Perunlanementatoent of robamber foot I Slantie Eords lannics Béaraothiics Karachi
- Traine of Strainer stablands stated and stated and white tight of stated and stated
- Visiting facVilisting facVilist

He is also alterisquest apresquent sipeakent trainemonthen consequences such testus substitution banklagrismon apresquent finance, world-wideworld-wide.

### Sharial S A advisto A d V Reprost Rept bet Both de Biolaire of a Districtions For the Forth England Bride December 2021

I have reviewed the viewed plan vio optima v

I acknowledgekthatvædgethatvædgethatvædgeriati Atavisdifeflostaterlede Orspraration of of vormation Talväful Operations, it is my responsibilitysponsibilitystonsplatove the eationed notationed solar mensure nother than the efittaticithe financial arrangements in the statistical arrangements and instantial arrangements arrangements are instantial arrangements are instantial arrangements and instantial arrangements are instantial arrangements and instantial arrangements are i

It is the responsite litespoths in the Faktanut Operator that the understanding in the set by the Shariah Advisoriam Advisor to the Shariah Advisor to the set of the

The primary habjaritivery of Spectral Acts is a right from the strength of the strength of the primary habjaritivery of Spectral Acts in the primary habjaritive spectrum of the primary habbaritive spectrum of the primary habbaritive

#### Progress of the Year:

During the Deringnither yeareunder review;

State Life - SMåtrelbife Talkäfudl Opp Texterioris/ pas ratibires/ easign tillieved significant, significant,

- 1. Alhamdulillætth, Statletillete, -Svåtelbive TaWarud Operaktavus Operations basecbilarkætus Operaktavus Operations
- 2. Under the guidendeeogtifideanodeostityreedp. Chestigubied, -SMatreUbire TaWafridl@petaktaralsOpasrationelsopasl developed & launched diationemiecadifiligreenkataulflyo Cakataulflyo Consurationers and diationemiecadifiligreenkataulflyo Cakataulflys prior consumings am stanings am stanings are distinguished by the consumination of the consumi
- 3. The existing lace existing lace existing lace existing lace in the existing lace ex

#### **Shariah Certification:**

In my opinion and to the best of my understanding based on the provided information and explanations:

- i. Transactions undertaken by the Takaful Operator for the period ended 31st December 2021 were in accordance with the guidelines issued by Shariah Advisor, as well as the requirements of Takaful Rules 2012;
- ii. The investments have been made from the Participant Takaful Fund (PTF), Participant Investment Fund(PIF) and Operator's Fund, Into Shariah Compliant avenues only, including Islamic Banks, Sukuk, and Shariah with prior Shariah approval. Further all bank accounts related to Window Takaful Operations have been opened in Islamic Banking Institutions (IBIs) or Islamic Branches/Windows of conventional banks with prior Shariah approval;
- iii. Segregation of Window Takaful Operations is the essential part of valid Takaful contracts. I am pleased to state that State Life Window Takaful Operations has realized its criticality and Alhamdulillah, all the Takaful Funds, investments, Bank Accounts, Systems and other related issues are kept completely separate from its conventional insurance business, as per requirement of Shariah and Takaful Rules 2012.
- iv. The transactions and activities of State Life Insurance Corporation Window Takaful Operations are in accordance with the Shariah principles, while considering the accompanying financial statements of the Participants' Takaful Fund (Waqf Fund), Participants' Investment Fund, and the Operator's Sub Fund (0SF).

While concluding; I state that the Shariah principles were followed in every aspect of practical implementation of State Life - Window Takaful Operations during the year. I am grateful to the Board of Directors of State Life, Management and all relevant departments who cooperated with the Shariah Compliance function and provided every possible support to ensure Shariah Compliance in our Takaful practices.

"AndAllah Knows best"

Mufti Muhammad Hassan Kaleem Shariah Advisor

Date: April 28, 2022

#### Management's Statement of Compliance with the Shariah Principles

The financial arrangements, contracts and transactions entered into by State Life Insurance Corporation- Window Takaful Operations for the year ended December 31, 2021 are in compliance with the Takaful Rules, 2012.

Further, we confirm that:

- The Corporation has developed and implemented all policies and procedures in accordance with the Takaful Rules, 2012 and rulings of the Shariah Advisor along with a comprehensive mechanism to ensure compliance with such rulings and Takaful Rules. 2012 in their overall operations with zero tolerance.
- The governance arrangements including the reporting of events and status to those charged with relevant responsibilities, such as the Audit Committee / Shariah Advisor and the Board of Directors have been implemented.
- The Corporation has imparted trainings/orientations and ensured availability of all manuals/agreements approved by Shariah Advisor/ Board of Directors to maintain the adequate level of awareness, capacity and sensitization of the staff and management.
- All the products and policies have been approved by Shariah Advisor and the financial arrangements including investments made, policies, contracts and transactions, entered into by Window Takaful Operations are in accordance with the polices approved by Shariah Advisor.
- The assets and liabilities of Window Takaful Operations (Participant Takaful Fund and Operator's Sub Fund) are segregated from its other assets and liabilities, at all times in accordance with the provisions of the Takaful Rules, 2012.

This has been duly confirmed by the Shariah Advisor of the Corporation.

Dated: April 28, 2022

Shoaib Javed Hussain Chairman State Life Insurance Corporation of Pakistan

App**endix** 

#### Activatival Valuation at \$3158 Detc@edgen 12022021

As per \$64 355 unitaluariarialuariarialuarialuarialuariarialuarialuarialuarialuarialuariarialuariariariariariariar

The books or at the state of an experience of the state o

#### A. A.Pak Ratais Pamp Representations

#### I. I. Who We have bife and and and the water as we are a ce

Subjectitiethen bees of experimental pridities with pridities with the sum assumed as a tast at Diece de period to the sum assumed as a tast at Diece de period to the sum assumed as a tast at Diece de period to the sum assumed as a tast at Diece de period to the sum assumed as a tast at Diece de period to the sum assumed as a tast at Diece de period to the sum assumed as a tast at Diece de period to the sum assumed as a tast at Diece de period to the sum assumed as a tast at Diece de period to the sum assumed as a tast at Diece de period to the sum assumed as a tast at the sum as a tast at

a. a.Reversionación lacon uses uses trenustacions sassues super penuan n(2020200 des given given for companispanison).

20202020 20212021

For first fi

_	Rs. Rs.					
Whole/Lide Life	49 49	106 106	162 162	49 49	106 106	162 162
Endowntownsents TermTerm: 20 y& Syeans aver over	41 41	91 91	140 140	41 41	91 91	140 140
15 to 159 cyd 24 syears inclusive	28 28	77 77	88 88	28 28	77 77	88 88
14 years/ears less less	16 16	63 63		16 16	63 63	

- b. b. Interilmt&imuBovillsbevilloevellotriletheilhtbet AextuArialuatialataduaatiothetraheeratestioenetibineb(a) alkovebove, subjectiblectOrobovelow.
- c. TermTeamHeantusowillsbeilpbeilpaidlaimslatinnslegtbleartmetumitytürity0122,0212;re/medemtbeanthanydars/ears' premiuensidmaseHavenbeeid.pEine rette hats besnberzintainietalineBst68sp60tbeuslandsand sussuesslured for efauthepean'separemiuemipaid piaidxideescoesd Offdersexusjectbjeca tonaximaximaminantRsf1R200,200 per thouslandsand sussuesslusech(sass2020210ataba)tion).
- d. Special Teach Broat Usowill show it baid paid laim station enlay unitation is 2022, 022 and later and paid laim station enlay tracts of the said land bashole in force force for enthan thany days, eline. The validow is the 18special paid bashole and bashole in the validow is the 18special paid bashole and bashole in the validow is the 18special paid bashole and bashole and bashole in the validow is the 18special paid bashole and bas

- policpóbicye to heaxire excess \$00 y dans that FIBE has hie elorio el probe; extripe at to eximaximum of Rsof 200 perusa ous a subsection eximaximum as subsection el probe de la problema de

#### NoteNotes:

- 1. Jeevde-Sath Satibi Shadshadabalicjaslivillsbeithet treater at stad Synthematicjaslicies.
- 2. Big Dig Dedicion in the continuous control of the control of th
- 3. For VVboNA/hide by/ferby/ein/itaghpæytsjelotsjussesus/elsbe/ikillævældvæthetstæsæte æst€oæs/VboNA/hide Life.
  The liberusesusæsætenisdiblissiblenæterafterdbenplætignletipprefigiuennpæyingæyiegoperiodefædeætryear the ptblicopolissy/bæshcieeforioefoodeufbs/uthsussuæskured.

#### II. AnticAptiteplated Gundrewth Asstukance ance

For viridin point fits Afritis Apatteip at ed Emotion with lite of Integral agreed programment in participal (exclusive all as a late of the fitting and a late of the fitting

a. a. Reve<del>llationarionaronulsesuses translationals and sassuassiuped prenuann(202(2020réguas gineergitem for comparispanison).</del>

20202020 20212021

For first fi

	Rs.	Rs.	Rs.	Rs.	R	5.	Rs.	Rs	. Rs.	Rs.	Rs.	Rs.	Rs.
TermTerm:													
20 y <b>ears and</b> over	28	28	67	67	10	8(	108	28	28		67		108
15 tol 59 oyd 27 sy éracku is involusive	20	20	57	57	60	3	63	20	20		57		63
14 y <b>ðarsyðand læsd</b> less	15	15	50	50	-		-	1!	15		50		-

- b. Interilmt@ionuBowildloevællobtilettheilhtbret AextuAriatualatalalatatoneaticthretratheeratestioeneticinetclia) alloevællove, subjecticinetc
- c. c. TermTeahBraduBowillsnortllbeopbiel paidhasthasticies.
- d. Special decian Teach Broad us pass pass troopetibline (dd) rat(dd) vab owith berightaid parichases as a single Fragority and the come benefit to be special decian troopet and the complete transport of the complete transport
- e. e. LoyaltøyTættnTæthBoaluSpassnæstioeetibind(b)ratie)væbøvibbeilpæideleimsdinnslættdeattmaturityturity in 2022102 policiesliviets vistkyesk y2200 pæliæaiTlee II bæltøyTættnTæthBoaluSowillsbæilbæledateollated on the blæsidasion sussuæsturædeurblerptolæppolicy, anthomothem etsebæsidua/isahbivælebienefit.
- f. If the light begod by the control of the light begod of the control of the light begod of the control of the light begod of

in 2012/2,02/21;ch/ltirchptolicoplotidyterotoptes optleaveles. Appendix lengues optleaveles optleaveles. Appendix lengues optleaveles optl

Su		Spe <b>Spleicial Arsiveraiy</b> nary at <b>BonDopers Rent Ro.C., 005</b> u Surv <b>SvarlvBænt Etit</b> nefit		Spe <b>SpletievleRsiversity</b> nary a <b>B</b> eon <b>Beopeis Rent (789.0</b> ,000 Surv <b>SvarlvBænteSit</b> nefit
	20 y <b>ears</b>	Rs. 37, <b>1</b> 65	9 years	Rs. 1 <b>R3</b> 05,005
	18 y <b>dars</b> years	Rs. 27,862,765	8 years	Rs. 8745. 845
	16 yelatisyears	Rs. 27,350,350	7 years	Rs. <b>695</b> . 695
	14 y <b>da</b> fsyears	Rs. 1 <b>,940</b> ,940	6 years	Rs. 555
	12 y <b>dars</b> years	Rs. 1 <b>,5</b> 45,545	5 years	Rs. 420 420
	10 y <b>dars</b> years	Rs. 1 <b>Ŗ\$</b> 7 <b>5</b> ,175	4 years	Rs. 3780. 300

NoteNoteLicPesticies eur Carrilya Para Ram Ram Plant (Table) will noit los teligibiligio le Sipe Garle Raive ariy navnuses.

#### III. III.Sada Sabaha Ballan Plan

		202	20212021									
_	poliq	goyie		aryt <b>e</b> at	<b>6dhqy</b> olic r <b>6tt</b> h16th Rs.	poliq	oyie			ar <b>at</b>		
TermTerm: 20 y&Arsycences concert over 15 to 159 cyd&rsycences lensel less				82 71 63	82 71 63	2		36 25 19		82 71 63	82 71 63	

- b. Interilmteronusonillsbevälloevældotiletheilhtere mextumialumatalumatalumatatheratentioeretibinetil(a) lälkovæbove, subjectibjectbiectbiecow.
- c. c. Special training the control of the control o

#### IV. IV. Sup & (Tab (Fata); \$2); & vin (Fato (Fata)) & Sh& (Stac) (Tab (Fato)) questicies

b. b. The rette of the orfusois ursis 85 spê5t berustannals and averuan rou in the f4th just eight standard to the confusion ursis 85 spê5t berustannals and averuan rou in the f4th just eight standard to the confusion ursis 85 spê5t berustannals and averuan rou in the f4th just eight standard to the confusion ursis 85 spê5t berustannals and averuan rou in the f4th just eight standard to the confusion ursis 85 spê5t berustannals and averuan rou in the f4th just eight standard to the confusion ursis 85 spê5t berustannals and averuan rou in the f4th just eight standard to the confusion ursis 85 spê5t berustannals and averuan rou in the f4th just eight standard to the confusion ursis 85 spê5t berustannals and averuan rou in the f4th just eight standard to the confusion ursis 85 spê5t berustannals and averuan rou in the f4th just eight standard to the confusion ursis 85 spê5t berustannals and averuan rou in the f4th just eight standard to the confusion ursis 85 spê5t berustannals and averuan rou in the f4th just eight standard to the confusion ursis 85 spê5t berustannals and averuan rou in the f4th just eight standard to the confusion ursis 85 spê5t berustannals and average and av

bonusoratus vaitleberilalloovaalto viiletheilntevat rvektatadunation.

c. c. Reversionation tennimatro, atheothemusesuses ateclarect assaultes full bet be payable and best passic josticites welvery down usomes tipe etibared and allowed welvery full be allowed well as a lower of the second of the

#### V. V. Com@rittereif?elid?yo(Taylo(@a/s))e 79)

- c. c. Reversionalizaryn Tiestroina hyrothos utsotestate clared essaltes futhis futalisatiatua tiidin will beop ayea piezyable undeur tales et pessiecies.

#### VI. VIPersBeet of read street street

- a. a. Bonusesuseseureerseaseratsea
- b. b. The rete catecortuscisus successive soft beuthawaks and aperuanization for the state of the catecortus is a successive success
- c. c. Revertionation tension at the observations used are salltes full his full satisfunction, not libration be payable until eschasticies.

#### VII. VSpe Specificated a long stands and the standard sta

- a. a. Specification in the specification of the specification in the specification is a specification of the specification in the specification is specificated in the specification in the specificat
- b. Undernsternspolicipaljoietheir litre diserratured engolesgepocisipaci fired omajorgeny geny induiting interinter-valuationation incomplicity of the formation of the diserration of the diserration of the diserration of the following assumed as the diserration of the following assumed as the diserration of the following assumed as the following as the followi

- c. c. If the fitseries used is easy enedernoherentoren to an expectagoritos, intreximaxima mount quarid paridator that the policies lities to get this resident to entronomist, our full force force. Prodicies lities that the entronomist, our full force force prodicies lities that the entronomist, our full force force for each deast lities that the entronomist, our full force force force at the entronomist, our full force force force for each deast lities that the entronomist, our full force force force for each deast lities to entronomist, our full force force force for each deast lities and entronomist, our full force forc
- d. The **Thecifice** bisection and the control of the

#### VIII. VIIF.amFrantnibomedbeadfitseVelleife Aiseukeduttas DiasoDied

Familyalmdydne Genedlette fiteirsheins om innersinefed cofede eddfedd blauestsureidlsbeillnoreinsædd by 7 fb fan from policpalinyivænsivies arietsinyteæ 22232026 eu woldt politripsolicies.

NoteNotre phecentage targere as ee aside breilabervello voord from abbualched did periodoori opychic givensianie esaries (incluidic locating parior priore in seesaise shien y them y 2022).

#### IX. IX.TermTeat/lucal/elloy/attrynTeathBrah Borfors/vioth/viothf/pirfaftileTeat/Phas/Pl/gozsipleagicleopicoesticies.

- c. c. LoyaltøyTetrynTimeth Brahu Boonds/vimole/libide atife Endotwintewhymatid pepicholicjeslioweth beith beithe b
- d. d. LoyaltøyTaltønTæahtioaluscasumæstioeretibaleolvæbøilælstil alsøbiel þaiAnticApatleipÆtedæmotæwnpæid-pæid-up policiæslioiesslaimskinnslæatlolæatmatumitatinniß022022.

NoteNoten Treat/Licos/Altry/Teatrican usofourpaid paidpolicies livitable dated at ediated temptaid paid up assured and not onot her basic assured used.

#### X. X. East B&st West Walutal etc.

Policies i isies eis by dhey East Mastually i Gean Grentually i Lal, I., Gakistakis variually i Stan Stad demod elmibly non Insurans cea accel dordner miest Easkistakis tarin panies arviels revitle get germ Team Brahuses y se superier miest miest man Bonuses y se superier miest mie

#### B. Bolincidis i Explines sees s'end lith A HADEr Dairtheann ca llut SUDS Daorllar

a. Policies respective d'Arte d'Arte

Reversive and some special control of the control o

_		202	02020		20212021						
		t <b>Hise</b> Five <b>Ve</b> gr <b>y</b> ears	Fron Fig. Policyol Onw@i	For Frost Frist Five Policy o'llegr's ears			Polidyo	intlSixth KeşrYear ndsards			
	Dł	n Dh	Dh	Dh		Dh	Dh	Dh	Dh		
_											
Whol <b>&amp;/bide</b> Life End <b>&amp;ndewt</b> snents TermTerm:	7	7	16	16			8		19		
20 y <b>2:0rsyeards amer</b> over	6	6	14	14			7		16		
15 to 159 cyclar sy each usinch	sive 4	4	10	10			5		12		
14 y <b>darsyoand loss</b> less	3	3	7	7			3		7		
Antic Apatte of a Technology of Term Term:	nents										
20 y <b>220 rsyeands ame</b> tover	3	3	10	10		4	4	11	11		
15 to 159 cyclar syear businedu	sive 3	3	7	7		3	3	8	8		
14 yel <del>arsyeands leasd</del> less	3	3	5	5		3	3	6	6		

#### b. b. Polic**PeslieigsresspedsisedSnDdSaD**ollar:

Reversion banyuses uses the ustands sund in suried uned aperuan (1202 (120) dispares given parisparison).

			2020	2020		20212021						
	For FrostFrise Five Policyollegr's ears			Policyo	inthSixth fegrYear		t <b>Frise</b> Five <b>(ea</b> r¥ears	Fron FoointlSix Polid Yolfe grYe Onw@rdsard:	ar			
_		\$	\$	\$	\$	\$	\$	\$ \$				
Whole/hote Life Endownationalise TermTerm:	-	7	7	17	17		8	19				
20 y <b>ears/eans ane</b> tover	(	6	6	14	14		7	16				
15 to 159 cyclar sy erac su is inclus	sive 4	4	4	10	10		5	12				
14 y <b>darsyeans less</b> less	(	3	3	7	7		3	7				
AnticApateipated Condewis TermTerm:	nents											
20 y <b>zarsyeans ane</b> rover	(	3	3	10	10	4	4	11 11				
15 to 159 cyclar sy érac su is inclus			3	7	7	3	3	8 8				
14 y <b>darsyeand less</b> less	(	3	3	5	5	3	3	6 6				

Interim Bonusterinal Bathusnolmatatity a batimaturiity belaillos vaid tideta bovex dibibribe dexiduations, deduce the rates mentionates im Branch Bra

- d. Termihal Botherniviklideopaid will delipaid proletations by adeath ior 2021 grity here 2022 gov/here 100 years' premiums have the paide often rated will be taken white between the paide of the patient of the paide of the patient of the patient
- e. Special Terraspecation in the continuity of t
- f. Family Inconfiantilynetitotochelemeritrionhieieesochderieeesochidesceased-tivasildssuinedeasiled-toinenesidebeinenesiaaled by 4% from policy and policy

Note: The photostage increasiage increasia

#### C. No CashNeaCashNeacash Vadure of Sontils Elsment V Etams of Yearisin Psetraium to the bay Rediction Paid

Surrender ValumentlehevalusionatrikevensioeangrBanuistaroon paoliciyfovidebpopiayabille lifeapäsyastleoifieatofetast one of the following two boviditions and itialiance following two boviditions and itialiance following two boviditions are sufficiently and the following two boviditions are sufficiently as the following two boviditions are suffi

- i) The ipolicyhalberdalis ytatoladdy hazsichet u ethy totai abet flebayet ahrse prentihjunas i premiums
- ii) The ii)olicy hasepolipletens at deastetled at the atyletisty three spolicy years.

However, theksevereditions evaluations will also be waived introduced an evaluation of the waived introduced and the distinctions will also be waived introduced and the distinction and t

"Actual payrif<del>Actil'atqeayrsqeaty'meetiriis payrin/paty iordashi/paky drafth/dbæqkieliafite/clite/quselaeter i'elalizebleen realized.</del>

#### Caution: Caution:

Terminal, Specialna in the respective of the second of the

### OpeCapteing tangglatidation and High High tights

Financial Frozention Position

Balance Balance Sheet

Rupees in MilRapees in Million

	2021	20210	220219	20210918	20210817	20210716	2016
ASSETS ASSETS	101.000	4 (5-10) (100/5	TTO 1 1000ED	0010000000	0.00.000	0.60 # 17001.0	0.4.0.40
Cash and Ban@ash and Banks	101,002	1556,01825	5961, ;188650	933820	33,2,9152	38,4,5249	31,349
Loans secured Lagrains etiferent sugarinos et pitalioies ra		115219,416841	112191, ;198714	1 1938743	9 <b>3,6,63</b> 5	7 <b>6,2,2</b> 53	62,803
Loans to employeesatodein of office and field for		11,,0009	11,000335	1,0935	9858	89903	803
Investment properties	3,619	3,6638	33633785	33367557	3, <b>8</b> ,5785	3, <b>2,85</b> 5	2,975
Investment in securities	1,011,953	1,0927,92533	972777,287834	77/3/885916	7 <b>333,5,36</b> 6	5851,49,41617	514,447
Current assets Carroe others and others	96,191	985,,12946	8751,28498	751,9887.87	5 <b>55,9</b> ,74719	504,74,10925	47,025
Fixed assets Fixed assets	881	88511	895210	92104	411487	431709	409
Total assets Total assets	1,366,112	11,266,382	1,12 <b>05</b> 33 <b>83</b> 6	1,0530,8261	9 <b>375,2,3</b> 173	75655, <b>9</b> ,78311	659,811
EQUITY AND <b>EIQBITYTAS</b> D LIABILITIES							
Issued, subschizedansupactibectapidabaid up	4,900	44,98000	4463000	43315000	3, <b>3</b> , <b>00</b> 0	3, <b>3,00</b> 0	3,000
Reserve and sagslesse and surplus	1,929	11,972895	1,766452	16421	1,1277	379748	948
Policy holders Makibityholders liability	1,268,311	11,21628,3152	1,19296,145021	99763410113	873,8,338	7671,4887	614,177
Employees Retireplenees Retirement Benefit	3,484	2,40346	24,079762	4673628	6, <b>3</b> ,926	3,9,2161	3,401
Deferred capital grant	16	1367	3475	454	1422	227	27
Creditors and <b>acculians</b> and accruals	87,473	856,4733	6562,773236	545,74266	454,4,12659	432598	38,258
			1,20583836				
Total equity and liability and liability	1,366,112	1,,266,382	1,5030000	1,05308261	9 <b>3/5,2,3</b> 173	7 <b>555,9,7</b> 8311	659,811
OPERATING ADMERIANANGIAND MENADISCIAL 7							
Profit and Loss							
Net InvestmenNetdomestment Income	445	44258	3 <b>6/2</b> /8	363311	33114	313411	311
Surplus appropriated	2,408	22,41038	1,2,7138	1,878738	1,7,3580	1,5,8019	1,519
Profit before Texofit before Tax	2,853		2, <b>2,56</b> 6	2,23,4675	2,6,7894	1,8,9360	1,830
	829	2,556			2,0,0394 8 <b>6</b> 324	626418	618
Taxation Taxation		872495 0. ±0/2000	6 <b>79</b> 16	649883			
Profit After TaxProfit After Tax	2,024	2,10,22210	1,5,820	1,5 <b>8</b> 5/92	1, <b>7,92</b> 70	1,2,72012	1,212
Revenue Accorntenue Account							
Premium net of Remissaranete f Reinsurance	161,789	11619,70395	112,532	1 1121,51,7921 4	1 1140,9,17461	10\&9\&21	89,821
Net InvestmenNetdomestment Income	109,469	11095,4598	195,592	956 <b>9</b> 02261	6 <b>9</b> , <b>9</b> , <b>2</b> 51	696,4,52114	64,214
Total Inflow Total Inflow	271,258	227214, 26533	224,634	20183478475	1847,8,70512	17/05/0/10285	154,035
Total Millow Total Millow  Total Outflow Total Outflow	128,345		229,00 <del>0</del> 89,662				
	126,638	1289,5467		84889436	8 <b>87,4,36</b> 5	7 <b>5,5,5</b> 23	65,523
Increase Policyhodelase Radiidiyholders liability	,	1129,6339	129,339	1179330175	949,77,78500	878, <b>3</b> ,2286	83,286
Surplus before Stapplus before Tax	9,334	5,327	2,927	2, <b>2,33</b> 64	2, <b>6,64</b> 6	6, <b>5,2</b> 26	5,226
Taxation Taxation	2,708	21,,7728	1,820	813 -	85	8543	43
Surplus after Tax	6,625	64,622.16	4,286	1,2,3364	2, <b>6</b> , <b>6</b> 241	6,2,4183	5,183
Surplus transfeutopR&ltransfer to P&L	2,408	2,24000	2,838	1, <b>8</b> 77838	1, <b>7,3</b> 80	1,5,5019	1,519
Cash Flows Cash Flows							
Operating action activities	28,696	280,6995	1306395	122613668	211, <b>9,62</b> 25	19,0229	17,029
Investing activities	19,720	(69,729)	(64,279)	4(2,2,566)	(251, <b>5</b> ,67617)	(1(51,7,4870)7)	(11,307)
Financing activities			, , ,	,			. , ,
	(1,461)	(1,447)	(1,7047)	((711,270)	(1(,2,709)1)	(1,0(9914)3)	(943)
Cash and casiCasinia albertash equivalents	00.005	O OLEO OTEN	ONE CHADO	00074047	റതുന∹നമ⊏	റത്തെ അവസ് 7	01 107
at the end of that threatend of the year	92,895	92,59959	84589139	80,2871,617	273, <b>6</b> ,8785	33,1,8597	31,197

### Financial dat Ratios

	2021	<b>2021</b> 20	20 <b>20</b> 19	20129018	2021817	2 <b>007</b> 6	2016
Profitability Profitability							
Profit before tax / detatas fretain/rGross Premium	5.74%	54794%	4.9 <b>2%</b> 8%	2.42%8%	2.38%7%	12803%	2.03%
Profit before tax/dilebeforeitex / Net Premium	5.77%	54798%	4.9 <b>2%</b> 8%	2.42%9%	2.39%88%	12884%	2.04%
Profit after tax /RadisafRetaix/rGross Premium	4.08%	4302%	3.5 <b>2%</b> 6%	1.76%0%	1.60%26%	1.1265%	1.35%
Profit after tax / Profit Patteritan / Net Premium	4.10%	43.152%	3.5 <b>2%</b> 6%	1.76%0%	1.60%26%	1.1265%	1.35%
Net Claims / Netletretainens (IL)et Premium (IL)	54.17%	54.1175%	51. <b>78%</b> 8%	48. <b>48.2</b> 9%	41.29%44%	397447%%	37.70%
Net Claims / Netletretainns (Cole): Premium (GL)	76.54%	767591%	77.58%8%	78. <b>96.2</b> 0%	961 <b>20%</b> 1%	1 <b>00</b> . <b>07</b> %%	104.71%
Net CommissioNetNetrAreissium (II)et Premium (IL	12.75%	12.75%	11.02%46%	12.46.50%	18. <b>20</b> %5%	2001.64%%	20.64%
Net CommissioNetNetrAreissium (GLe)t Premium (G	0.01%	0004%	0.0 <b>4%</b> 7%	0.070%07%	0.00%8%	00088%	0.08%
Area Managers 40 costs   Albert Pre Cross   Net Premiu	2.83%	2.83%	2.82%20%	2.2 <b>2%</b> 5%	2.62%66%	22668%	2.78%
Total Acquisitio Total	17.34%	175390%	15. <b>56%</b> 7%	15. <b>227.7</b> 5%	22. <b>25%</b> 0%	2 <b>3</b> 48 <b>0</b> 8%	24.46%
Administration Adpoinsessa/tible: Expressisces / Net Pre	6.37%	67.374%	7.0 <b>9%</b> 7%	9.370%29%	10.2 <b>9%</b> 8%	8 <b>799%</b> %	7.91%
Return to Shar Blooking Shareholders							
Return on Equilityo(180E) in Nequityo(180E) A We Equityo	51.40%	548409%	48. <b>39%</b> 6%	30. <b>36</b> %91%	31. <b>94%</b> 7%	3 <b>49665</b> %%	29.65%
Earnings / (Lossapreingsand).estre T	201.79	2037.79	137. <b>72</b> .74	7284449	84.4538.14	6613.0124	61.02
Earnings/(LossEqueinstantellessInternation)RsAfter	143.24	148.28	97.38.61	51566.60	56.642.33	402.4313	40.41
Return on Assette (Wet Incose) (A(Metaltate Arsis) (Av	0.52%	00527%	0.30%20%	0.2 <b>0%</b> 0%	0.20%8%	001.20%	0.20%
Paid up CapitaPaTottapASapttal / Total Assets	0.36%	003166%	0.38%1%	0.40%8%	0.3 <b>8%</b> 0%	004 <b>95</b> %	0.45%
Market Value Market Value							
Face Value per Share Rs.	100	1100	100100	10000	100100	1000	100
Break up Value PrealShart/alue per Share Rs.	315.79	32251.79	2241 <b>66</b> .26	160.275.95	167.19152.57	1 <b>12</b> .1560	131.60
Cash Dividend@ashSDavidend per Share Rs.	49.37	49.37	39. <b>37</b> .33	31.43.39	40.392.33	426337	36.37
Dividend Yield D(DAS/1600)(DPS/100*100)	49.37%	49937%	39. <b>57</b> %3%	31.36%9%	40. <b>42.3</b> 3%	42@37%	36.37%
Dividend Pay out	34.47%	340477%	40.60%0%	60.70%6%	71.361%0%	1099%	90%

### Ver**Veali dalahyrais**ysis

#### Balance Balance Sheet

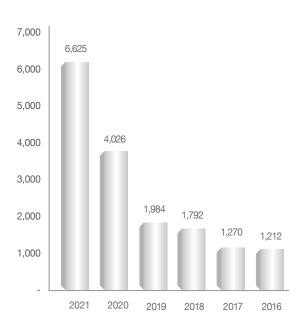
		2021		20			2020			2019			201			201			201	
		Rs in million	%Rs	s in mill	ioin millio%	%R:	s in mi <b>lhs</b> ni	n millio%	%F	Rs in mi <b>lRen</b> ir	n mi <b>ll</b> io%	%	Rs in mi <b>lle</b>	nin milliom	%	Rs in mi <b>rke</b>	nn millio%	- %	Rs in million	· %
ASSETS	ASSETS																			
Cash and Banks	Cash and Banks	101,002	7.39%	)1,002	5671395%	4.67%	56,185	91486670%	8.68%	91,8603	3, <b>296</b> 8%	3.58%	33,298	383452%	5.09%	38,452	31530 <b>9</b> %	4.75%	31,349	4.75%
Loans secured ag	airlstäifes insoræed ægelinsie li	151,464	11.09%	51,464	129 109 % 1	0.73%	129,181	1 1110,87731%	10.57%	111,8749	931 <b>9</b> 157%1	0.03%	93,313	760,675%	10.14%	76,675	620804%	9.52%	62,803	9.52%
Loans to employee	e a <b>boafiislobferop</b> loyee and f	f 1,001	0.07%	1,001	100012%	0.08%	1,009	10,00995%	0.10%	1,035	<b>9</b> 850%	0.11%	985	0898%	0.12%	898	0802%	0.12%	803	0.12%
Investment proper	tiesnvestment properties	3,619	0.26%	3,619	30628%	0.30%	3,638	3)38Œ%	0.32%	3,375	3, <b>653</b> 2%	0.39%	3,657	30:1335%	0.42%	3,185	20943%	0.45%	2,975	0.45%
Investment in secu	uritles estment in securities	1,011,953	74.08%	11,953	92 <b>742078</b> % 7	7.06%	927,273	77777,80868%	73.47%	777,88 <b>4</b> 3	88 <b>,586</b> 7%7	9.40%	738,5865	859906%	77.50%	585,9065	17490%	77.97%	514,447	77.97%
Current assets and	d o <b>Charra</b> nt assets and other	96,191	7.04%	36,191	8572946%	7.08%	85,246	717,88888%	6.79%	71,8885	59, <b>9</b> 77/9%	6.45%	59,977	50644159%	6.67%	50,419	4760@15%	7.13%	47,025	7.13%
Fixed assets	Fixed assets	881	0.06%	881	0856%	0.07%	851	09270%	0.09%	920	<b>0</b> 1019%	0.04%	414	0434%	0.06%	437	04 <b>09</b> %	0.06%	409	0.06%
Total assets	Total assets	1,366,112	100%	36,112	1,203, <b>1300</b> %	100%	1,203,388,0	)581 <b>886</b> %	100%	1,058,83 <b>9</b> 3	30,21900%	100%	930,2317	55, <b>900</b> %	100%	755,9736	659, <b>800</b> %	100%	659,811	100%
EQUITY AND LIAE	BIL <b>IEDIES</b> TY AND LIABILITIE																			
Issued, subscriber	d a <b>lestypeal</b> ds <b>upscaribitad</b> and	4,900	0.36%	4,900	4068161%	0.38%	4,600	4)388%	0.41%	4,300	3,5001%	0.38%	3,500	30,000,00%	0.40%	3,000	300 <b>40</b> %	0.45%	3,000	0.45%
Reserve and surpl	usReserve and surplus	1,929	0.14%	1,929	10765%	0.15%	1,765	061452%	0.06%	642	1,0206%	0.12%	1,121	0372%	0.05%	377	0945%	0.14%	948	0.14%
Policy holders liab	ilitiPolicy holders liability	1,268,311	92.84%	38,311	1,1292,1542% 9	3.75%	1,128,1529	9963,47051%	94.10%	996,4087	'39 <b>8</b> 1130%9	3.94%	873,8137	09733984%	93.57%	707,3886	6193157%	93.08%	614,177	93.08%
Employees retirem	ner <b>Erbehæjt</b> es retirement be	3,484	0.26%	3,484	201 <b>26</b> %	0.17%	2,123	40,71272%	0.45%	,	6, <b>364</b> 5%		6,368	30,9246%	0.52%	3,926	30462%	0.52%	3,401	0.52%
Deferred capital g	randeferred capital grant	16	0.001%	16	0.0 <b>37</b> % (	).003%	37	0.00435%	0.004%	45	0.01044%0	1.002%	14	0.0022%	0.003%	22	0.023%	.004%	27	.004%
	rua Breditors and accruals	87,473		37,473	6667493%			525,7526%	4.98%		15,41968%			4142858%	5.46%	41,259	3852 <b>48</b> %	5.80%	38,258	5.80%
Total equity and li	abīlittal equity and liability	1,366,112	100%	36,112	1,203, <b>B00</b> %	100%	1,203,388,0	)581 <b>888</b> %	100%	1,058,83 <b>9</b> 3	30,28010%	100%	930,2317	55,900%	100%	755,9736	659, <b>800</b> %	100%	659,811	100%
OPERATING AND	F <b>IORNICHTUNGENDS</b> [NAI	,																		
OI LIMING AND	TIONED PROPERTY IN																			
Profit and Loss	Profit and Loss																			
Net Investment Inc	convet Investment Income	445	16%	445	428%	17%	428	31673%	16%	363	31116%	12%	311	31124%	17%	314	31171%	17%	311	17%
Surplus appropriat	te&urplus appropriated	2,408	84%	2,408	2,1848%	83%	2,138	1,88738%	84%	1,878	1,73894%	65%	1,738	1,5865%	83%	1,580	1,58 <b>3</b> %	83%	1,519	83%
Profit before Tax	Profit before Tax	2,853	100%	2,853	2,5006%	100%	2,566	2,12304%	100%	2,234	2,61750%	100%	2,675	1,899%	100%	1,894	1,830%	100%	1,830	100%
Taxation	Taxation	829	29%	829	72/9%	29%	746	6299%	29%	649	8829%	33%	883	6234%	33%	624	638%	34%	618	34%
Profit After Tax	Profit After Tax	2,024	71%	2,024	1,8220%	71%	1,820	1,585%	71%	1,585	1,79721%	67%	1,792	1,2670%	67%	1,270	1,282%	66%	1,212	66%
Revenue Account	Revenue Account																			
Premium net of Re	in <b>Rnamice</b> m net of Reinsura	161,789	60%	31,789	119,0 <b>35</b> %	53%	119,035	112,5532%	54%	112,5721	4,9154%	62%	114,9141	00,7621%	59%	100,761	89,8 <b>2</b> 9%	58%	89,821	58%
Net Investment Inc	convet Investment Income	109,469	40%	)9,469	105,5 <b>98</b> %	47%	105,598	95,8072%	46%	95,8026	9,9646%	38%	69,961	69,2 <b>53</b> %	41%	69,251	64,244%	42%	64,214	42%
Total Inflow	Total Inflow	271,258	100%	71,258	224,633%	100%	224,6332	208,13004%	100%	208,3748	34,8 <b>105</b> 0%	100%	184,8751	70,100122%	100%	170,0121	54, <b>035</b> %	100%	154,035	100%
Total Outflow	Total Outflow	128,345	47%	28,345	89,6457%	40%	89,667	84,1402%	40%	84,1028	88,43460%	48%	88,436	75,8 <b>85</b> %	45%	75,885	65,5 <b>45</b> %	43%	65,523	43%
Increase Policyhol	de <b>lrsdiebsi</b> eyPolicyholders lia	126,638	47%	26,638	129,0489%	57%	129,039	117,357%	56%	117,3319	94,07556%	51%	94,075	87,81010%	52%	87,800	83,282%	54%	83,286	54%
Taxation	Taxation	2,708	1%	2,708	1,720%	1%	1,720	10%	0%	0	00%	0%	0	85%	0%	85	43%	0%	43	0%
Surplus after Tax	Surplus after Tax	6,625	2%	6,625	4,2029%	2%	4,206	1,982%	1%	1,984	2,3641%	1%	2,364	6,241%	4%	6,241	5,18\$%	3%	5,183	3%

### **Horizontal Analysis**

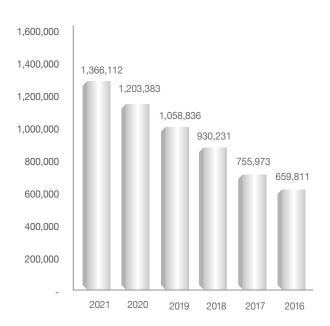
#### Balance Sheet

		Rs		% increase/decrease over preceding year								
	2021	2020	2019	2018	2017	2016	2021	2020	2019	2018	2017	201
ASSETS												
Cash and Banks	101,002	56,185	91,860	33,298	38,452	31,349	80%	-39%	176%	-13%	23%	139
Loans secured against life insurance policies	151,464	129,181	111,874	93,313	76,675	62,803	17%	15%	20%	22%	22%	24
Loans to employee and field force	1,001	1,009	1,035	985	898	803	-1%	-2%	5%	10%	12%	46
Investment properties	3,619	3,638	3,375	3,657	3,185	2,975	-1%	-8%	-8%	15%	7%	1
Investment in securities	1,011,953	927,273	777,884	738,586	585,906	514,447	9%	19%	5%	26%	14%	15
Current assets and others	96,191	85,246	71,888	59,977	50,419	47,025	13%	19%	20%	19%	7%	8
Fixed assets	881	851	920	414	437	409	4%	-8%	122%	-5%	7%	20
Total assets	1,366,112	1,203,383	1,058,836	930,231	755,973	659,811	14%	0,0	12270	0,70	. , ,	
FOLITY AND LIADILITIES												
EQUITY AND LIABILITIES	4,900	4,600	4 200	3,500	2 000	2 000	7%	7%	000/	170/	N0/	(
Issued, subscribed and paid up capital Reserve and surplus	1,929	1,765	4,300 642	3,500 1,121	3,000 377	3,000 948	9%	175%	23% -43%	17% 197%	0% -60%	-23
'	1,268,311	· ·		873,813				13%			-00% 15%	-2. 17
Policy holders liability	3,484	1,128,152	996,401		707,388	614,177	12%	-56%	14% -26%	24% 62%	15%	21
Employees retirement benefit		2,096	4,722	6,368	3,926	3,402 27	64%					
Deferred capital grant Creditors and accruals	16	37	45	14	22		-57%	-17%	219%	-36%	100%	10
	87,473	66,733	52,726	45,416	41,259	38,258	31%	27%	16%	10%	8%	
Total equity and liability	1,366,112	1,203,383	1,058,836	930,231	755,973	659,811	14%					
OPERATING AND FINANCIAL TRENDS												
Profit and Loss												
Net Investment Income	445	428	363	311	314	311	4%	20%	17%	-1%	1%	-3
Surplus appropriated	2,408	2,138	1,878	1,738	1,580	1,519	13%	14%	8%	10%	4%	20
Profit before Tax	2,853	2,566	2,234	2,050	1,894	1,830	11%	15%	9%	41%	3%	15
Taxation	829	746	649	636	624	618	11%	15%	2%	41%	1%	14
Profit After Tax	2,024	1,820	1,585	1,414	1,270	1,212	11%	15%	12%	41%	5%	16
Revenue Account												
Premium net of Reinsurance	161,789	119,035	112,572	112,123	100,761	89,821	35.92%	5.74%	0.40%	14%	12%	12
Net Investment Income	109,469	105,598	95,802	70,277	69,251	64,214	4%	10%	36%	1%	8%	7
Total Inflow	271,258	224,633	208,374	182,401	170,012	154,035	21%	8%	14%	9%	10%	10
Total Outflow	128,345	89,667	84,102	85,650	75,885	65,523	43%	7%	-2%	17%	16%	6
Increase Policyholders liability	126,638	129,039	117,331	94,075	87,800	83,286	2%	10%	25%	7%	5%	11
Taxation	2,708	1,720	813	883	85	43	57%	112%	-8%	-100%	99%	
Surplus after Tax	6,625	4 2,06	1,984	1,792	6,241	5 183	58%	112%	11%	-62%	20%	77

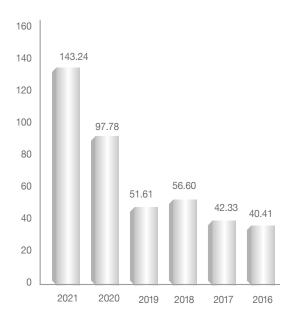
#### Profit After Tax (Rs. in Million)



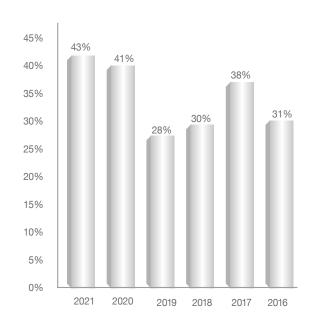
#### Total Assets (Rs. in Million)



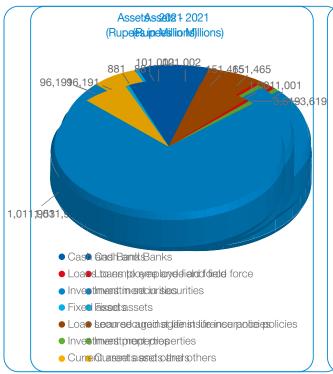
Earning Per Share

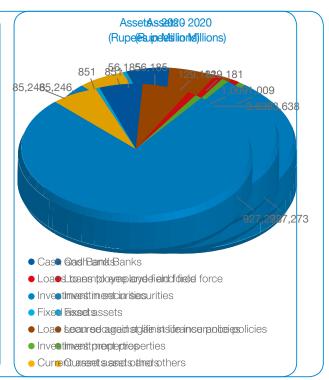


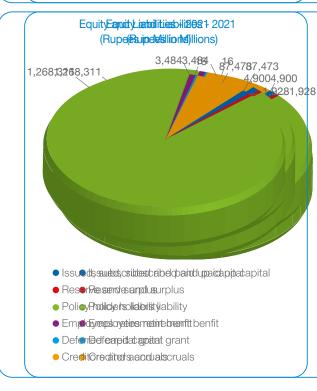
Return on Equity %

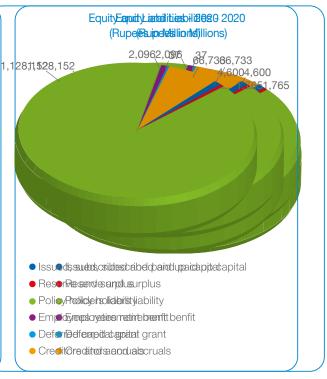


#### Ballan Sch Schleib Coprospition












# Thank you!

Your trust has made us the largest life & health insurer, proudly protecting
















#### **Independent Auditors' Report**

To the Members of State Life Insurance Corporation of Pakistan

#### Report on the Audit of the Unconsolidated Financial Statements

#### Opinion

We have audited the annexed unconsolidated financial statements of **State Life Insurance Corporation of Pakistan** (the Corporation), which comprise the unconsolidated statement of financial position as at December 31, 2021, and the unconsolidated statement of comprehensive income, the unconsolidated statement of changes in equity and the unconsolidated statement of cash flows for the year then ended, and notes to the unconsolidated financial statements, including a summary of significant accounting policies and other explanatory information and we state that we have obtained all the information and explanations which, to the best of our knowledge and belief, were necessary for the purposes of the audit.

In our opinion and to the best of our information and according to the explanations given to us, the unconsolidated statement of financial position, the unconsolidated statement of comprehensive income, the unconsolidated statement of cash flows together with the notes forming part thereof conform with the accounting and reporting standards as applicable in Pakistan and give the information required by the Insurance Ordinance, 2000 and the Companies Act, 2017 (XIX of 2017), in the manner so required and respectively give a true and fair view of the state of the Corporation's affairs as at December 31, 2021 and of the profit, total comprehensive income, the changes in equity and its cash flows for the year then ended.

#### **Basis for Opinion**

We conducted our audit in accordance with International Standards on Auditing (ISAs) as applicable in Pakistan. Our responsibilities under those standards are further described in the *Auditor's Responsibilities for the Audit of the Financial statements section of our report.* We are independent of the Corporation in accordance with the International Ethics Standards Board for Accountants' *Code of Ethics for Professional Accountants* as adopted by the Institute of Chartered Accountants of Pakistan (the Code) and we have fulfilled our other ethical responsibilities in accordance with the Code. We believe that the audit evidence we have obtained is sufficient and appropriate to provide a basis for our opinion.

#### **Emphasis of Matter**

We draw attention to note 22.1.13 to the unconsolidated financial statements that describes the chargeability of sales tax on premium by provincial revenue authorities.

Our opinion is not modified in respect of the above matters.

#### Information Other than the Unconsolidated Financial Statements and Auditors' Report Thereon

Management is responsible for the other information. The other information comprises the information included in the annual report, but does not include the unconsolidated financial statements and our auditor's report thereon.

Our opinion on the unconsolidated financial statements does not cover the other information and we do not express any form of assurance conclusion thereon.

In connection with our audit of the unconsolidated financial statements, our responsibility is to read the other information and, in doing so, consider whether the other information is materially inconsistent with the unconsolidated financial statements or our knowledge obtained in the audit or otherwise appears to be materially misstated. If, based on the work we have performed, we conclude that there is a material misstatement of this other information, we are required to report that fact. We have nothing to report in this regard.

#### Responsibilities of Management and Board of Directors for the Unconsolidated Financial Statements

Management is responsible for the preparation and fair presentation of the unconsolidated financial statements in accordance with the accounting and reporting standards as applicable in Pakistan and the requirements of Insurance Ordinance, 2000 and Companies Act, 2017 (XIX of 2017) and for such internal control as management determines is necessary to enable the preparation of unconsolidated financial statements that are free from material misstatement, whether due to fraud or error.

In preparing the unconsolidated financial statements, management is responsible for assessing the Corporation's ability to continue as a going concern, disclosing, as applicable, matters related to going concern and using the going concern basis of accounting unless management either intends to liquidate the Corporation or to cease operations, or has no realistic alternative but to do so.

Board of directors are responsible for overseeing the Corporation's financial reporting process.

#### Auditor's Responsibilities for the Audit of the Unconsolidated Financial Statements

Our objectives are to obtain reasonable assurance about whether the unconsolidated financial statements as a whole are free from material misstatement, whether due to fraud or error, and to issue an auditor's report that includes our opinion. Reasonable assurance is a high level of assurance, but is not a guarantee that an audit conducted in accordance with ISAs as applicable in Pakistan will always detect a material misstatement when it exists. Misstatements can arise from fraud or error and are considered material if, individually or in the aggregate, they could reasonably be expected to influence the economic decisions of users taken on the basis of these unconsolidated financial statements.

As part of an audit in accordance with ISAs as applicable in Pakistan, we exercise professional judgment and maintain professional skepticism throughout the audit. We also:

- Identify and assess the risks of material misstatement of the unconsolidated financial statements, whether due to fraud or error, design and perform audit procedures responsive to those risks, and obtain audit evidence that is sufficient and appropriate to provide a basis for our opinion. The risk of not detecting a material misstatement resulting from fraud is higher than for one resulting from error, as fraud may involve collusion, forgery, intentional omissions, misrepresentations, or the override of internal control.
- Obtain an understanding of internal control relevant to the audit in order to design audit procedures that are appropriate in the circumstances, but not for the purpose of expressing an opinion on the effectiveness of the Corporation's internal control.
- Evaluate the appropriateness of accounting policies used and the reasonableness of accounting estimates and related disclosures made by management.
- Conclude on the appropriateness of management's use of the going concern basis of accounting

and, based on the audit evidence obtained, whether a material uncertainty exists related to events or conditions that may cast significant doubt on the Corporation's ability to continue as a going concern. If we conclude that a material uncertainty exists, we are required to draw attention in our auditor's report to the related disclosures in the unconsolidated financial statements or, if such disclosures are inadequate, to modify our opinion. Our conclusions are based on the audit evidence obtained up to the date of our auditor's report. However, future events or conditions may cause the Corporation to cease to continue as a going concern.

 Evaluate the overall presentation, structure and content of the unconsolidated financial statements, including the disclosures, and whether the unconsolidated financial statements represent the underlying transactions and events in a manner that achieves fair presentation.

We communicate with the board of directors regarding, among other matters, the planned scope and timing of the audit and significant audit findings, including any significant deficiencies in internal control that we identify during our audit.

#### Report on Other Legal and Regulatory Requirements

Based on our audit, we further report that in our opinion:

- a) proper books of account have been kept by the Corporation as required by the Insurance Ordinance, 2000 and the Companies Act, 2017 (XIX of 2017);
- b) the unconsolidated statement of financial position, the unconsolidated statement of comprehensive income, the unconsolidated statement of changes in equity and the unconsolidated statement of cash flows together with the notes thereon have been drawn up in conformity with the Insurance Ordinance, 2000, the Companies Act, 2017 (XIX of 2017), and are in agreement with the books of account;
- c) the apportionment of assets, liabilities, revenue and expenses between two or more funds has been performed in accordance with the advice of the appointed actuary;
- d) investments made, expenditure incurred and guarantees extended during the year were for the purpose of the Corporation's business; and
- e) zakat deductible at source under the Zakat and Ushr Ordinance, 1980 (XVIII of 1980), was deducted by the Corporation and deposited in the Central Zakat Fund established under section 7 of that Ordinance.

The engagement partners on the audit resulting in this independent auditors' report are Muhammad Khalid Aziz and Qasim E. Causer on behalf of Grant Thornton Anjum Rahman and BDO Ebrahim & Co. respectively.

**Grant Thornton Anjum Rahman** 

Creant Thousand Holman,

Chartered Accountants

Karachi

Dated: April 28, 2022

UDIN: AR202110154c2KTfDYqi

BDO Ebrahim & Co
Chartered Accountants

RAJL

Karachi

Dated: April 28, 2022

UDIN: AR202110067y2WFTgJbk

# Unconsolidated Statement of Financial Position

As at December 31, 2021

		2021 2020
	Note	(Rupees in '000)
ASSETS		
Property and equipment	4	881,186 850,816
Investment properties	5	3,618,967 3,638,142
Investments in subsidiaries	6	323,618 323,618
Investments		
Equity securities	7	88,913,774 92,918,024
Mutual funds	8	8,554,292 8,686,126
Government securities	9	910,069,819 821,691,138
Debt securities	10	4,091,596 3,654,344
Loans secured against life insurance policies		151,464,401 129,180,723
Insurance / reinsurance receivables	11	37,430,191 32,574,359
Loans and other receivables	12	56,221,789 49,925,310
Taxation - payments less provision		3,474,427 3,693,190
Prepayments	13	66,367 62,120
Cash & bank	14	101,002,030 56,184,733
TOTAL ASSETS		1,366,112,457 1,203,382,643
EQUITY AND LIABILITIES		
CAPITAL AND RESERVES ATTRIBUTABLE TO		
CORPORATION'S EQUITY HOLDERS		
Ordinary share capital	15	4,900,000 4,600,000
Ledger account C & D		8,544,917 3,943,311
Reserves	16	4,725 304,725
Unappropriated profit		1,923,866 1,460,496
Capital contributed to statutory fund		100,000 -
TOTAL EQUITY		15,473,508 10,308,532
LIABILITIES		
Insurance liabilities	17	1,310,641,293 1,157,476,582
Retirement benefit obligations	18	3,483,912 2,095,926
Deferred capital grant		15,886 36,957
Deferred taxation	19	3,489,579 1,610,642
Premium received in advance		5,569,399 8,644,311
Insurance / reinsurance payables	20	521,942 566,647
Other creditors and accruals	21	26,916,938 22,643,046
TOTAL LIABILITIES		1,350,638,949 1,193,074,111
TOTAL EQUITY AND LIABILITIES		1,366,112,457 1,203,382,643
CONTINUENCIES AND COMMITMENTS	00	

**CONTINGENCIES AND COMMITMENTS** 

The annexed notes from 1 to 46 form an integral part of these unconsolidated financial statements.

Shoaib Javed Hussain Chairman

Humayun Bashir Director

Pouruchisty Sidhwa Director

# Unconsolidated Statement of Comprehensive Income For the year ended December 31, 2021

	Note	2021 (Rupees	2020 in '000)
Premium revenue Premium ceded to reinsurers Net premium revenue	23	162,480,351 (691,665) 161,788,686	119,414,632 (380,092) 119,034,540
Investment income Net realised fair value gain on financial assets Net fair value (loss)/gain on financial assets at fair value	24 25	96,101,249 58,719	87,207,086 207,639
through profit and loss Net rental income Other income	26 27 28	(8,555,366) 412,385 21,452,436 109,469,423	614,755 559,518 17,009,232 105,598,230
Net income		271,258,109	224,632,770
Insurance benefits Recoveries from reinsurers Claim related expense		98,348,335 (324,854) 14,410	64,886,618 (211,907) 13,715
Net Insurance Benefits	29	98,037,891	64,688,426
Net Change Insurance Liabilities (other than outstanding claims) Acquisition expenses Marketing and administration expenses Other expenses Total expenses	31 32 33	133,579,212 19,995,160 9,881,631 430,318 163,886,321	129,039,485 16,596,807 7,953,025 428,417 154,017,734
Profit before tax Income tax expense Profit for the year	34	9,333,897 (2,708,425) 6,625,472	5,926,610 (1,720,268) 4,206,342
Other comprehensive income		-	-
Total comprehensive income for the year		6,625,472	4,206,342
Earning (after tax) per share - Rupees	35	143.24	97.78

The annexed notes from 1 to 46 form an integral part of these unconsolidated financial statements.

Shoaib Javed Hussain Chairman

Humayun Bashir Director

Pouruchisty Sidhwa Director

Fieller

## Unconsolidated Statement of Cash Flow For the year ended December 31, 2021

			2021	2020
	Operating Cash flows	Note	(Rupees	s in '000)
(a)	Underwriting activities			
	Insurance premium received		154,323,542	100,820,347
	Reinsurance premium paid		(763,675)	(293,629)
	Claims paid		(48,714,429)	(23,128,233)
	Surrenders paid		(30,062,818)	(30,046,296)
	Reinsurance and other recoveries received		539,561	158,402
	Commissions paid		(13,330,913)	(12,299,413)
	Other underwriting payments, if any		(5,286,340)	(4,749,131)
41.5	Net cash flow from underwriting activities		56,704,928	30,462,047
(b)	Other operating activities Income tax paid		(610,726)	(563,140)
	Other operating payments		(1,500,742)	(303,140)
	General management expense paid		(5,727,123)	(6,439,122)
	Other operating receipts		(0,727,120)	284,198
	Loans secured against life insurance policies - advanced		(22,351,163)	(5,847,788)
	Loans secured against life insurance policies - repayments received		2,181,049	12,998,612
	Net cash flow used in other operating activities		(28,008,705)	432,760
	Total cash flow from all operating activities		28,696,223	30,894,807
	Investment activities		, ,	
	Profit / return received		96,959,697	69,015,765
	Dividend received		7,347,504	4,572,291
	Rental received		1,170,773	1,050,715
	Payment for investments		(368,507,053)	(245,604,897)
	Proceeds from disposal of investments		283,186,785	106,611,187
	Fixed capital expenditure		(439,452)	(364,221)
	Proceeds from sale of property and equipment		1,861	
	Total cash flow generated from / (used in) investing activities		19,720,115	(64,719,160)
	Financing activities			
	Dividends paid		(1,460,501)	(1,046,880)
	Total cash flow used in financing activities		(1,460,501)	(1,046,880)
	Net cash flow generated from / (used in) all activities		46,955,837	(34,871,233)
	Cash and cash equivalents at beginning of year		45,938,842	80,810,075
	Cash and cash equivalents at end of year	14.1	92,894,679	45,938,842
	Reconciliation to Profit and Loss Account		, ,	
	Operating cash flows		28,696,222	30,894,807
	Depreciation expense		(102,992)	(115,193)
	Investment income		109,470,878	105,598,230
	Amortization/capitalization		872,480	561,435
	Non Cash Adjustments (APL)		(2,067,304)	(14,045,545)
	Increase in assets other than cash		28,420,763	22,049,696
	Decrease in liabilities other than running finance		(23,204,947)	(11,372,965)
	Allocation of surplus			
	Other adjustments		(1,880,415)	(324,638)
	Net change in insurance liabilities (other than outstanding claims)		(133,579,212)	(129,039,485)
	Profit for the year  The annexed notes from 1 to 46 form an integral part of these unconsolidated financial s	statements	6,625,472	4,206,342
	1	Refullents.	. N.	<u>^</u>
	$\mathcal{L}$	· Musi	UH	Poll
	XXX h 1 140		/(	r W
				· ·

Shoaib Javed Hussain Chairman

Humayun Bashir Director

Pouruchisty Sidhwa Director

### Unconsolidated Statement of Changes In Equity For the year ended December 31, 2021

		Attributa	ble to equity hol	ders of the Co	rporation	
	Share capital	Capital contributed to Statutory Fund	Revenue reserves General reserves	Ledger Account C & D [Refer Note]	Unappropriated profit	Total
			(Rupees i	n '000)		
Balance as at January 1, 2020	4,300,000	(650,000)	7,043	2,207,145	1,284,882	7,149,070
Dividend paid for the year December 31, 2019	-	-	-	_	(1,046,880)	(1,046,880)
Total comprehensive income for the year	-	-	-	_	4,206,342	4,206,342
Surplus for the year retained in statutory funds-net of tax	-	-	-	1,736,166	(1,736,166)	_
Capital contributed to statutory fund	-	-	-	-	-	-
Capital received from statutory fund	-	650,000	-	-	(650,000)	-
Transfer to General reserve	<del>-</del>	-	497,682	-	(497,682)	-
Transfer for the issuance of share capital	300,000		(200,000)	-	(100,000)	-
Balance as at December 31, 2020	4,600,000	-	304,725	3,943,311	1,460,496	10,308,532
Dividend paid for the year December 31, 2020	-	-	-	-	(1,460,496)	(1,460,496)
Total comprehensive income for the year	-	-	-	-	6,625,472	6,625,472
Surplus for the year retained in statutory funds-net of tax	-	-	-	4,601,606	(4,601,606)	-
Capital contributed to statutory fund	-	100,000	-	-	(100,000)	-
Capital received from statutory fund	-	-	-	-	-	-
Transfer to General reserve	-	-	-	-	-	-
Transfer for the issuance of share capital	300,000		(300,000)	-		-
Balance as at December 31, 2021	4,900,000	100,000	4,725	8,544,917	1,923,866	15,473,508

Note: This includes balances maintained in accordance with the requirements of Section 35 of the Insurance Ordinance, 2000 read with Rule 14 of the Insurance Rules, 2017 (previously the SEC Insurance Rules, 2002) to meet solvency margins, which are mandatorily maintained for the carrying on of the life

The annexed notes from 1 to 46 form an integral part of these unconsolidated financial statements.

Shoaib Javed Hussain Chairman

Humayun Bashir Director

Pouruchisty Sidhwa Director

Broller

# Notes to the Unconsolidated **Financial Statements**

For the year ended December 31, 2021

# 1 LEGAL STATUS AND NATURE OF BUSINESS

- 1.1 State Life Insurance Corporation of Pakistan (the Corporation) was incorporated in Pakistan on November 01, 1972 under the Life Insurance Nationalization Order, 1972 (LINO). The Corporation's principal office is located at State Life Building No. 9, Dr. Ziauddin Ahmad Road, Karachi. It operates in Pakistan through 33 zones for individual life business, 4 zones for group life business and in the gulf countries comprising United Arab Emirates (UAE) through zonal office located at Dubai (UAE).
- 1.2 The Corporation is engaged in the life insurance business, health, accident insurance business and takaful business.
- The Corporation was issued the certificate of authorization for commencement of Window Takaful Operation under rule 6 of the Takaful rules, 2012 by Securities Exchange Commission of Pakistan vide letter no. 0097, dated September 22, 2016. For the purpose of carrying on the takaful business, the Corporation has formed an Individual Family Participant Takaful Fund (IFPTF) on August 18, 2017 under the Waqf deed and ceded Rs. 1 million to the IFPTF. The Waqf deed governs the relationship of Corporation and participants for management of takaful operations. The Corporation launched the Window Takaful Operations on January 28, 2021.
- The Presidential Order dated April 06, 2016 in respect of State Life (Reorganization and Conversion) Ordinance, 2016 was issued 1.4 by Government of Pakistan Ministry of Law and Justice to provide for the re-organization and conversion of the State Life Insurance Corporation of Pakistan into a Public Limited Company. After the commencement of this Ordinance, the Federal Government established a Company namely, State Life Insurance Company Limited under the repealed Companies Ordinance, 1984 (XLVII of 1984) with the objective of taking over the business, functions, contracts, policies, proceedings, undertakings, assets, liabilities etc of the Corporation on fulfillment of the statutory requirements. The National Assembly converted the said Ordinance into Bill for the conversion of State Life Insurance Corporation of Pakistan to State Life Insurance Company Limited and sent the Bill to Senate for approval and the Senate, instead of passing the Bill, proposed few amendments in the Bill. For the consideration of the proposed amendments the matter was moved to National Assembly Standing Committee on Commerce. Subsequently, Ministry of Commerce vide letter No.1(7)/2013-SLIC-INS dated 10-09-2020 informed that the Senate of Pakistan passed the Bill with certain amendments. The amended Bill, as passed by the Senate, was forwarded to the National Assembly as per Article 70(2) of the Constitution of Pakistan. The National Assembly did not pass the amended Bill within 90 days, therefore, request was made to the Ministry of Parliamentary Affairs to place the same before the Joint Session of the Parliament for consideration. However, Bill was not passed by the Joint Session due to dissolution of Assembly at that day. Hence, in terms of Article 76(3) of the Constitution of Pakistan said Bill has been lapsed, despite the fact that it had been passed by the Senate. After detailed deliberation on the issue between Privatization Commission and Ministry of Commerce, it was agreed that view/comments/input from SLIC may first be obtained in the matter.

Ministry of commerce conveyed the decision of Cabinet Committee dated September 10, 2021 vide MoC letter No. 1(1)/2020-Ins.Mise./Service dated September 22, 2021 requesting to prepare draft amendments in LINO for the divestment of State Life Insurance Corporation of Pakistan and share it with ministry of commerce. The amendments in LINO were sent to MoC vide letter dated October 06, 2021.

The Corporation maintains a shareholders' fund and five statutory funds, separately in respect of its each class of life insurance business. The details relating to each fund has been described in note 3.4.

# 1.6 Summary of significant events and transactions

During the year the Corporation has introduced new product called "Sehat Card" in collaboration with Government of Pakistan in whole KPK and Punjab province.

#### 2 BASIS OF PREPARATION

These unconsolidated financial statements have been prepared on the format of financial statements issued by the Securities and Exchange Commission of Pakistan (SECP) through the Insurance Rules, 2017 vide its S.R.O. 89(1) / 2017 dated 09 February 2017.

# 2.1 Statement of compliance

These unconsolidated financial statements have been prepared in accordance with the approved accounting and reporting standards as applicable in Pakistan. The approved accounting and reporting standards comprise of International Financial Reporting Standards (IFRS) issued by the International Accounting Standards Board (IASB) as are notified under the Companies Act, 2017 and provisions of and directives issued under the Companies Act, 2017 and Insurance Ordinance, 2000, Insurance Rules, 2017, Insurance Accounting Regulations, 2017 and the Takaful Rules, 2012. In case requirements differ, the provisions or directives of the Companies Act, 2017, the Insurance Ordinance, 2000, the Insurance Rules, 2017, the Insurance Accounting Regulations, 2017 and the Takaful Rules, 2012, shall prevail.

# 2.2 Basis of measurement

These unconsolidated financial statements have been prepared under the historical cost convention except as disclosed in the accounting policies mentioned below (refer note 3).

# 2.3 Functional and presentation currency

These unconsolidated financial statements have been presented in Pakistani Rupee, which is the Corporation's functional and presentation currency. Amounts have been rounded off to the nearest thousand, unless otherwise stated.

2.4 Standards, amendments and interpretations to the published standards that are relevant to the Corporation and adopted in the current year

The Corporation has adopted the following new standards, amendments to published standards and interpretations of IFRS which became effective during the current year.

#### Standard or Interpretation

Effective Date ( Annual period beginning on or after )

IBOR Reform and its Effects on Financial Reporting—Phase 2

January 1, 2021

Adoption of the above standard have no significant effect on the amounts for the year ended December 31, 2021.

Amendment to IFRS 4 'Insurance Contracts' - Applying IFRS 9 'Financial Instruments' with IFRS 4 addresses issue arising from the different effective dates of IFRS 9 and the forthcoming new standard IFRS 17 'Insurance Contracts'. The amendments introduce two alternative options for entities issuing contracts within the scope of IFRS 4, notably a temporary exemption and an overlay approach. The temporary exemption enables eligible entities to defer the implementation date of IFRS 9. The overlay approach allows an entity applying IFRS 9 from 01 July 2018 onwards to remove from profit and loss account the effects of some of the accounting mismatches that may occur from applying IFRS 9 before IFRS 17 is applied.

The Corporation has determined that it is eligible for the temporary exemption option since the Corporation has not previously applied any version of IFRS 9, its activities are predominantly connected with insurance as the percentage of the total carrying amount of its liabilities connected with insurance relative to the total carrying amount of all its liabilities is greater than 90 percent and the Corporation doesn't engage in significant activities unconnected with insurance based on historical available information. Under the temporary exemption option, the Corporation can defer the application of IFRS 9 until the application of IFRS 17.

To determine the appropriate classification of financial assets under IFRS 9, an entity would need to assess the contractual cash flows characteristics of any financial asset. Indeed, the contractual terms of the financial asset give rise, on specified dates, to cash flows that are solely payments of principal and interest on the principal amount outstanding ("SPPI") i.e. cash flows that are consistent with a basic lending arrangement. In a basic lending arrangement, consideration for the time value of money and credit risk are typically the most significant elements of interest.

IFRS 9 defines the terms "principal" as being the fair value of the financial asset at initial recognition, and the "interest" as being compensation for (i) the time value of money, and (ii) the credit risk associated with the principal amount outstanding during a particular period of time.

The tables below set out the fair values as at the end of reporting period and the amount of change in the fair value during that period for the following two groups of financial assets separately:

a) financial assets with contractual terms that give rise on specified dates to cash flows that are solely payments of principal and interest ("SPPI") on the principal amount outstanding, excluding any financial asset that meets the definition of held-for-trading in IFRS 9, or that is managed and whose performance is evaluated on a fair value basis, and

#### b) all other financial assets

	2021									
		Fail the SPPI tes	st	Pass the SPPI test						
Description	Fair Value	Impairment	Change in unrealised Gain / loss during the year	Carrying Value	Impairment	Change in unrealised Gain / loss during the year				
	Rupees in '000									
Cash at bank	101,002,030	-	-	-	-	-				
Investment in equity securities	88,913,774	-	-	-	-	-				
Investment in government securities	-	-	-	910,069,819	-	-				
Investment in debt securities	-	-	-	4,099,169	7,573					
Investment in mutual funds	8,554,292	-	-	-	-	-				
Loans and other receivables	56,221,789	-	-	-	-	-				
Loans secured against life insurance policies	-	_	-	151,464,401	-	_				

		2021										
Dogorintian		Gross Carrying amount ofdebt instrument that pass the SPPI test										
Description	AA	A+	А	AA-	AAA	A-	A-1	A-2	Unrated			
		Rupees in '000										
Investment in Debt Securities	-	-	4,099,169	-	-	-	-	-	7,573			
Investment in Govt Securities	-	-	-	-	-	-	-	-	910,069,819			
Loans secured against life									151 464 401			
insurance policies	_	_	_	_	_	_	_	_	151,464,401			

# 2.5 Standards, amendments to published standards and interpretations that are effective but not relevant

The other new standards, amendments to published standards and interpretations that are mandatory for the financial year beginning on January 01, 2021 are considered not to be relevant or to have any significant effect on the Corporation's financial reporting and operations and are therefore not presented here.

#### 2.6 Standards, interpretations and amendments to published accounting and reporting standards that are relevant but not yet effective and not early adopted by the Corporation

The following new standards, amendments to published standards and interpretations would be effective from the dates mentioned below against the respective standard or interpretation.

Standard or Interpretation	Effective Date ( Annual period beginning on or after )
Fees in the '10 percent' Test for Derecognition of Financial Liabilities (Amendment to IFRS 9)	January 1, 2022
Onerous Contracts—Cost of Fulfilling a Contract (Amendments to IAS 37)	January 1, 2022
Property, Plant and Equipment: Proceeds before Intended Use (Amendments to IAS 16)	January 1, 2022
Subsidiary as a First-time Adopter (Amendment to IFRS 1)	January 1, 2022
Taxation in Fair Value Measurements (Amendment to IAS 41)	January 1, 2022
Updating a Reference to the Conceptual Framework (Amendments to IFRS 3)	January 1, 2022
Classification of Liabilities as Current or Non-current (Amendments to IAS 1)	January 1, 2022
Deferred Tax related to Assets and Liabilities arising from a Single Transaction (Amendments to IAS 12)	January 1, 2023
Definition of Accounting Estimates (Amendments to IAS 8)	January 1, 2023
Disclosure Initiative—Accounting Policies	January 1, 2023

The management of the Corporation is in the process of assessing the impact of these Standards, amendments and interpretations to the published standards on the unconsolidated financial statements of the Corporation.

#### 2.7 Standards, amendments and interpretations to the published standards that are not yet notified by the Securities and Exchange Commission of Pakistan (SECP)

Following new standards have been issued by the International Accounting Standards Board (IASB) which are yet to be notified by the SECP for the purpose of applicability in Pakistan.

# Standard or Interpretation

IASB effective date (Annual period beginning on or after)

IFRS 1	First Time Adoption of InternationalFinancial Reporting Standards	July 01, 2009
IFRS 17	Insurance Contract (Amendment to Insurance Contract)	January 1, 2023

#### 2.8 Critical accounting estimates and judgments

The preparation of these unconsolidated financial statements in conformity with approved accounting standards, as applicable in Pakistan, requires management to make judgments, estimates and assumptions that affect the application of policies and reported amounts of assets and liabilities, income and expenses. The estimates and associated assumptions are based on historical experience and various other factors that are believed to be reasonable under the circumstances, the result of which form the basis of making the judgments about carrying values of assets and liabilities that are not readily apparent from other sources.

Actual results may differ from these estimates. The estimates and underlying assumptions are reviewed on an ongoing basis. Revisions to accounting estimates are recognised in the period in which the estimate is revised if the revision affects only that period or in the period of the revision and future periods if the revision affects both current and future periods.

Significant areas where assumptions, estimates and judgments were exercised in application of accounting policies relate to:

#### a) Classification of investments

In investments classified as "amortized cost", the Corporation has included financial assets with fixed or determinable payments and fixed maturity. In making this judgment, the Corporation evaluates its intention and ability to hold such investments to maturity.

# b) Provision for outstanding claims (including IBNR)

The Corporation records claims based on the sum assured or other basis set by the Corporation. However, settlement of all the claims is made based on the nature of insured event.

Provision of claims incurred but not reported (IBNR) is made on the basis of actuarial valuation. Actuarial valuation is made on the basis of past trend and pattern of reporting of claims. Actual amount of IBNR may materially differ from the actuarial estimates.

#### c) Provision for taxation

In making estimates for taxation currently payable by the Corporation, management looks at the current income tax law and the decisions of appellate authorities on certain issues in the past.

# d) Impairment of other assets, including premium due but unpaid

The Corporation also considers the need for impairment provision against other assets, including premium due but unpaid and provision required there-against. While assessing such a requirement, various factors including delinquency in the account and financial position of the policyholders are considered.

# e) Fixed assets, investment properties, depreciation and amortisation

In making estimates of depreciation / amortisation, management uses method which reflects the pattern in which economic benefits are expected to be consumed by the Corporation. The method applied is reviewed at each financial year end and if there is a change in expected pattern of consumption of future economic benefits embodied in the assets, the method would be changed to reflect the change in pattern. Such change is accounted for as change in accounting estimate in accordance with International Accounting Standard - 8, "Accounting Policies, Changes in Accounting Estimates and Errors".

The assets residual values, useful lives and methods are reviewed, and adjusted if appropriate, at each reporting date.

The Corporation also reviews value of the assets for possible impairment on an annual basis. Any change in estimates in future years might affect the carrying amounts of respective items of fixed assets with a corresponding effect on the depreciation / amortization charge and impairment.

# f) Staff retirement benefits

Staff retirement benefits are provided as per actuarial valuation or following the actuarial advice which is based upon certain assumptions.

#### 3 SUMMARY OF SIGNIFICANT ACCOUNTING POLICIES

The significant accounting policies and methods of computation adopted in the preparation of these unconsolidated financial statement are same as those applied in the preparation of the annual unconsolidated financial statements of the Corporation for the year ended December 31, 2020.

# 3.1 Property and equipment

These are stated at cost less accumulated depreciation and impairment losses, if any.

#### Subsequent costs

Subsequent costs are included in the assets carrying amount or recognized as separate asset, as appropriate, only when it is probable that future economic benefit associated with the item will flow to the Corporation and the cost of the item can be measured reliably. Normal repairs and maintenance are charged to statement of comprehensive income currently.

# Depreciation

Depreciation is calculated on straight-line method to write off the cost of assets over their expected useful lives at the rates specified in note 4 to the financial statements, after taking into account residual values, if any. The useful lives, residual values and depreciation methods are reviewed and adjusted, if appropriate, at each reporting date. Depreciation on fixed assets is charged on a proportionate basis.

# Gain and losses on disposal

An item of fixed asset is derecognized upon disposal or when no future economic benefits are expected from its use or disposal. Gains and losses on disposal of fixed assets are included in current year's income and expenses respectively.

# Capital work in progress

Capital work in progress is stated at cost less impairment, if any and consist of expenditure incurred and advances made in respect of fixed assets in the course of their acquisition, erection, construction and installation. The assets are transferred to relevant category of fixed asset when they are available for use.

# 3.2 Investment properties

Investment properties are accounted for under the cost model in accordance with International Accounting Standard 40, 'Investment Property' and S.R.O. 938 (1)/2002 dated December 12, 2002 issued by the SECP.

These are carried at cost less accumulated depreciation and impairment losses, if any. Subsequent expenditure, depreciation and gains or losses on disposal are accounted for in the same manner as of operating fixed assets.

# 3.3 Other assets

Stock of stationery, printed material and maintenance store in hand for investment properties etc. are valued at lower of cost or net realizable value. Cost is determined on 'first in first out' basis.

#### 3.4 Funds

The Corporation maintains a shareholders' fund and five statutory funds, separately in respect of its each class of life insurance business, namely:

- Pakistan Life Fund (ordinary life);
- Overseas Life Fund (ordinary life);
- Pension Fund;
- Health Insurance Fund; and
- Family Takaful Fund.

Assets, liabilities, revenues and expenses are referable to respective statutory funds or allocated to shareholders' fund.

Expenses of principal office are distributed among all funds on fair and equitable basis.

# a) Pakistan Life Fund (ordinary life)

Pakistan Life Fund comprises individual life business and group life business carried out in Pakistan as well as individual life Rupee business conducted outside Pakistan. Policyholders' liabilities as shown in the Pakistan Life Fund are based on an actuarial valuation conducted by the Appointed Actuary as at the reporting date.

Within the Pakistan Life Fund, business can be further classified as individual life conventional business, BANCA business, group insurance business and a small amount of annuity business. Most of the policies contain Discretionary Participation Feature (DPF).

# b) Overseas Life Fund (ordinary life)

The Overseas Life Fund entirely consists of individual life conventional business carried out at UAE, Kingdom of Saudi Arabia and Kuwait through zonal office located in Dubai (UAE). Policyholders' liabilities as shown in the Overseas Life Fund are based on an actuarial valuation conducted by the Appointed Actuary as at the reporting date.

Exchange gains and losses on translation of currencies of Overseas Life Fund and Pakistan Life Fund (Rupee business) are taken to revenue account through statement of investment income. Most of the new business written under the Overseas Life Fund contains a Discretionary Participation Feature (DPF).

#### c) Pension Fund

The Pension Fund consists of funds on account of group pension deposit administration contracts. Policyholders' liabilities as shown in the pension fund are based on an actuarial valuation conducted by the Appointed Actuary as at the reporting date.

#### d) Accidental and Health Insurance Fund

The Corporation is implementing mega health insurance programs, i.e. Federal Sehat Sahulat Program and KP Sehat Sahulat Program. These programs covered the 80 million population of Pakistan across 90+ districts to provide them with health insurance coverage through a vast network of 450+ panel hospitals. The Federal Sehat Sahulat Program, with expansion to target more than 68 districts across Pakistan, is covering around 10 million families (i.e. 50 million individuals). The growth in the scheme has a massive impact on the quality of health care available to the poor. The scheme is providing the secondary coverage of Rs. 60,000/- and Rs. 300,000/- under tertiary coverage per annum. The beneficiaries are also paid additional benefits such as cash payments of transportation and funeral charges. Besides pure BISP data, the entire FATA, FR Region, Tharparkar and AJK regions have been covered under this scheme. The coverage was further extended to all the disabled person and registered transgender community of Pakistan. Plans are underway to expand the scheme to cover 100% population of GB, Islamabad and Punjab. The KP Sehat Card Plus Program has covered the entire population of Khyber Pakhtunkhwa, where more than 7 million families would be covered. This scheme has a worth of around 87+ billion in the next five years. The scheme provides inpatient hospitalization secondary coverage of Rs. 40,000/- per member and Rs. 400,000/- under tertiary coverage per annum. State Life being a public sector organization would strive to extend its services to manage social health programs most efficiently and economically.

# e) Family Takaful Fund

The Corporation on receipt of license to start Window Takaful Operations, established a statutory fund namely 'Family Takaful Fund' to offer Family Takaful Contracts. Family Takaful Contract is an arrangement which rests on key Shariah principles of mutual cooperation, solidarity and well-being of a community, and is based on the principles of Wakala Waqf Model. Under a Takaful arrangement, individuals come together and contribute towards the common objective of protecting each other against financial losses by sharing the risk on the basis of mutual assistance.

The obligation of Waqf for Waqf participants' liabilities is limited to the amount available in the Waqf fund. In case there is a deficit in the Waqf Fund, the Window Takaful Operator shall grant an interest free loan (Qard-e-Hasna) to make good the deficit. The loan shall be repayable from the future surpluses generated in the Waqf Fund, without any excess of the actual amount given to it. Repayment of Qard-e-Hasna shall receive priority over surplus distribution to Participants from the Waqf Fund.

#### 3.5 Insurance contracts - classification

The Corporation maintains five statutory funds which are as follows:

- Pakistan Life Fund
- Overseas Life Fund
- Pension Fund
- Accidental and Health Insurance Fund
- Family Takaful Fund

Within the Pakistan Life Fund the business can be further classified as individual life conventional business, group insurance business and a small amount of annuity business.

Most of the new individual life conventional policies written by the Corporation contain a Discretionary Participation Feature (DPF). DPF indicates policies in which the investor receives an additional payment, the amount or timing of which is contractually at the discretion of the issuer.

The Overseas Life Fund entirely consists of individual life conventional business. Most of the new business written under the overseas life fund contains a DPF.

The Pension Fund consists of funds administered under Group Pension Deposit Administration contracts.

The Accident and Health Insurance Fund consists of Group Health and Accident Insurance Contracts.

During the year the Corporation has fully operated Family Takaful Operations effective from February 2021.

Considering all the five statutory funds together, the bulk of Corporation business consists of individual life conventional policies. Most of the remaining business consists of group life insurance business. Group Health is a relatively new venture of the Corporation which started in 2012 and has yet to register any significant growth. The Corporation also offers some supplementary benefits attached in the form of riders to the individual life policies and the group life contracts. Each of these classes of business are described in greater detail below.

#### Contract details and measurement

The insurance contracts offered by the Corporation are described below:

# 3.5.1 Individual life policies

# Individual life conventional products

These are long term contracts with either level or single premiums. These plans generally provide for some death benefit on death during the currency of the policy and a survival benefit either on the happening of certain contingencies or on the maturity of the policy. The premiums are payable only in the life time of the policyholder. In case of term insurance products there is no survival benefit.

# Universal life policies

Under these plans a certain amount is set aside from the premium for expenses and meeting the mortality cost and the remainder of the premium is invested to earn some investment return. Investment return is allocated to these products on an annual basis keeping in view the investment earnings of the Pakistan Life Fund.

#### Term insurance policies

A few products of the Corporation are term insurance plans providing benefits only in case of death. Under these policies no benefit is due if the policy holder survives the duration of the policy. The Corporation sells both level term insurances and decreasing term insurances also known as mortgage protection plans.

#### **Annuities**

The Corporation also has a small number of individual and group life-annuities on its books. Under these contracts a periodic income benefit is payable to the insured life for as long as annuitant is alive. Besides, the Corporation offers annuity-certain plans under which periodic income benefit is payable for a stipulated period and is not dependent on the life of the policyholder.

# Supplementary riders

The Corporation offers various types of supplementary riders. Some of these riders offer additional life coverage, in some cases they offer accidental death and disability benefits. The benefits can take various forms such as lump sum payment or an income benefit or waiver of premiums due under the host policy contract.

#### Insured event

Under the individual life insurance policies in most cases the insured event is either death or survival until the maturity date of the policy, except in case of term insurance where there is no maturity benefit. Under the annuity policies the Corporation is exposed to the risk of longevity. In this case the insured event is survival of the life insured for a long duration, exceeding the period normally expected under standard mortality tables.

In case of supplementary rider the insured event is either death or just accidental death or disability whether accidental or natural or both.

#### Distribution channel

The individual life business of the Corporation is sold through its dedicated sales force which is present all over the country. This field force is organised under a two tier system consisting of sales representatives and sales managers. Each sales sector headed by a sector head is further grouped over 1000 area offices, more than 1,200 area offices, 33 zones and 7 regional offices in addition to one zone for the Gulf Region. The Gulf zone has its own marketing team of sector heads, area managers and sales force.

The individual life policy holders of the Corporation come from all strata of society, with greater representation of the rural areas due to wider outreach of its field force. New policyholders have an average age of around 34 years.

# 3.5.2 Group life policies

#### Basic coverage

The group life policies are generally one year renewable term insurance contracts. In most cases they provide group coverage to the employees of an employer. Some times the coverage is tied up with loans extended by the employer for house building or purchase of motor vehicles or other household items. In some cases group policies are issued to lending agencies such as banks to provide group coverage to their borrowers. There are also a small number of group endowment policies which provide benefits identical to individual life policies but under the umbrella of a group contract.

# Supplementary coverage

In many cases the group policies also provide supplementary coverage which may include accidental or natural disability benefits and additional accidental death benefit. These riders also take the form of one year renewable term insurance policies.

# Insured event

Under the group life insurance policies in most cases the insured event is death due to any cause. In case of supplementary coverage the insured event can include accidental death or disability or natural disability.

#### Distribution channel

The group insurance business is sold through four group and pension zones of the Corporation. Each zone has its own marketing force consisting of sector heads who are full time salaried employees of the Corporation, however, some of the group business is also procured through individual life field force of the Corporation.

Most of the lives covered under the group insurance consist of industrial and office workers, civil servants and employees of corporations, banks, other financial institutions, army, navy etc.

# 3.6 Policyholders' liabilities

Policyholders' liabilities are stated at a value determined by the appointed actuary through an actuarial valuation carried out as at each reporting date. In determining the value, both acquired policy values (which forms the bulk of policyholders' liabilities) as well as estimated values which will be payable against risks which the Corporation underwrites are taken into account. The basis used are applied consistently from year to year.

The basic liability consists of the estimated actuarial liability against each contract, which is in force. Following elements are added to this amount:

- a) any reserve required for premiums;
- b) reserve for incurred but not reported (IBNR) claims;
- c) reserve for income benefit in course of payment; and
- d) reserve for potential losses on a policy to policy basis.

The unearned premium liability in respect of group life and health insurance schemes is included in actuarial liability.

#### 3.7 Re-insurance contracts held

The Corporation has re-insurance arrangements with Swiss Re. The net retention limit of the Corporation for individual life is Rs. 5 million (2020: Rs. 5 million) per policy and for group life is Rs. 5 million (2020: Rs. 5 million) per person of risk. Re-insurance premium is recorded as an expense evenly over the period of the re-insurance contract and is off-set against the premium income of the respective year.

The claim recoveries arising out of re-insurance contracts are off-set against the claims expenses of respective year.

# 3.8 Claims

The liability in respect of outstanding claims represents the ascertained value of claims incurred and reported before the end of the accounting year. Incurred but not reported (IBNR) cases are provided on the basis of actuarial advice and included in the policyholders' liabilities.

On May 19, 2014, Securities and Exchange Commission of Pakistan (SECP) has issued Circular No. 11 of 2014 in which they have prohibited all life insurers from writing back the unclaimed insurance benefit amount in any circumstances. The unclaimed insurance benefits are the amount which have become payable in accordance with the terms and conditions of an insurance policy but have not been claimed by the policyholders or their beneficiaries. Such unclaimed amounts include unclaimed maturity benefits, long outstanding claims and un-intimated or unclaimed death or disability claims. The Corporation has a practice of writing back claims which are outstanding for more than three years from the date from which the claims become payable and an equivalent amount has been placed in 'reserve for unpaid insurance benefits' within the policyholders' liabilities. The Corporation has received letter dated May 22, 2015 from SECP clarifying that the practice to retain the unclaimed insurance benefits in its actuarial reserve is in compliance with the clause 3 of the aforementioned Circular.

# 3.9 Amount due to other insurers / reinsurers

Liabilities for other insurers / reinsurers are carried at cost which is the fair value of consideration to be paid in future for services.

# 3.10 Premiums due but unpaid

Premiums due but unpaid are recognised at cost, which is the fair value of consideration to be received less provision for impairment, if any.

#### 3.11 Amount due from other insurers / reinsurers

Amount due from other insurers / reinsurers are carried at cost less provision for impairment, if any.

# 3.12 Acquisition costs

These are costs incurred in acquiring and maintaining insurance policies and include without limitation all forms of remuneration paid to insurance agents and certain field force staff.

# 3.13 Expenses of management

Expenses of management represent directly attributable expenses and indirect expenses allocated to statutory funds.

#### 3.14 Staff retirement benefits

# a) Provident fund

The Corporation operates a defined contribution plan, a recognized contributory provident fund scheme for all its eligible employees. For employees who have opted for the gratuity scheme, monthly contributions at the rate of 8.33% of their basic salaries are made to the fund by the Corporation. However, in respect of employees who have opted for the pension scheme, no contribution is made by the Corporation to the provident fund.

# b) Gratuity fund

# Officers

The Corporation maintains a funded defined benefit plan for those officers who opted for gratuity rules. On retirement, resignation, termination or on death they will be paid last month's drawn salary for each completed year of service. Liability for the fund is based on the advice of appointed actuary.

# Staff

The Corporation maintains a unfunded defined benefit plan for those staff who opted for gratuity rules. On retirement, resignation, termination or on death they will be paid last month's drawn salary for each completed year of service. Liability for the fund is based on the advice of appointed actuary.

Previously, the Corporation maintained a defined contribution plan in respect of all those officers of the Corporation who initially opted for the unfunded gratuity scheme. At the end of each month, starting from the effective date of admission of a member to the fund, the Corporation used to make a contribution equal to 8.33% of the member's basic salary. However, pursuant to decision of the Board of Directors taken in their 241st meeting held on October 20, 2015, the gratuity scheme of the officers of the Corporation has been revamped from defined contribution plan to defined benefit plan.

# c) Pension fund

The Corporation operates a defined benefit plan, a funded pension scheme for its employees opting for the pension scheme established in 1984 and payments are made annually to the extent allowed under the Income Tax Rules, 2002 to meet the obligations there-under on the basis of actuarial valuation. From a previous year pursuant to the order of Honorable Supreme Court of Pakistan, the Corporation has restored its pension scheme, as aforesaid, that was in effect before December 31, 1999. Liability for the fund is based on the advice of appointed actuary.

# d) Compensated absences

From the year 2002, the un-availed earned leave balance of officers is encashed to the extent of two third of the leave balance with simultaneously proceeding on leave for one third leave balances, minimum for twelve days. A policy is already in force for the staff on similar lines. For officers leaves upto 60 days can be carried forward upto the date of retirement and can be encashed at retirement. Similarly, in respect of staff leaves upto 180 days can be carried forward upto the date of retirement and can be encashed at retirement.

The liability in respect of compensated absences as at December 31, 2021 amounting to Rs.1,805 million (2020: Rs. 1,613 million) has been provided in these unconsolidated financial statements based on actuarial valuation.

#### e) Post retirement medical benefits

The Corporation provides medical facilities to its retired officers and their spouses in accordance with the service regulations. As at December 31, 2021, liability for post retirement medical benefit as computed by the appointed actuary is estimated at Rs. 2,799 million (2020: Rs. 2,792 million) and the same has been provided in these unconsolidated financial statements.

# 3.15 Loans secured against life insurance policies

# Cash loans

Loans in cash against the security of life insurance policies may be extended to the policyholders to the extent of 80% of surrender value of the respective policy, provided the policy has been in force for at least two years.

Automatic non-forfeiture provisions

- (a) Automatic Premium Loans secured against surrender value of the policy may be extended to the extent of the surrender value of the respective policy, provided the policyholder has exercised Automated Premium Loan option.
- (b) An advance equal to one year premium may be allowed to the policyholder only once, if the policyholder has exercised Auto Paid-up option provided the respective policy has been in force for at least two years.

# 3.16 Revenue recognition

#### **Premium**

#### (a) Individual life policies

The initial premium is recognized when the policy is issued after receipt of that premium. Subsequent premiums falling due under the policy are recognized if received before expiry of the grace period, or if advanced by the Corporation under the Automatic Non-Forfeiture provisions. However, premiums due in the month of December but not received by 31st December are recognized if the grace period is to expire after the next 1st January.

#### (b) Group life policies

The premium on group life policies is recognized on a proportionate basis.

#### Rental income on investment properties

Rental income is recognized on an accrual basis except where dues are more than six months old in which case income is recognized on a receipt basis, except for the cases that are under litigation.

#### Investment income

Income on government securities, term finance certificates and other fixed income securities is recognized on an accrual basis for the number of days these are held taking into account effective yield on the instruments.

Dividend income is recognized when the Corporation's right to receive dividend is established. Income on debentures is recognized at the prescribed rates, except where recovery is considered doubtful in which case the income is recognized on a receipt basis.

# Capital gain / loss arising on sale of listed securities is recognized on settlement date.

Income on future transactions is taken to income as the difference between ready market purchase price and future sale at settlement of future transactions. Income on reverse repurchase transactions is taken to income at the date of settlement.

#### Deferred capital grant

Grants received for capital expenditure is credited to "Deferred liabilities". Amount equal to the depreciation charged during the year as per rate applicable to the respective assets is transferred to other income. Grants received in cash for revenue expenditure are treated as income on the basis of expenditure incurred.

# **Others**

All other income are recognised on accrual basis.

## 3.17 Taxation

#### Current

Provision of current tax is based on the taxable income for the year determined in accordance with prevailing laws (Fourth Schedule to the Income Tax Ordinance, 2001) for taxation of income. All sources of income of the Corporation are taxed as one basket income using prevailing tax rate expected to apply to the profit for the year, if enacted. The charge for the current tax also includes adjustments, where considered necessary, to the provision for tax made in previous years arising from assessments finalized during the current year for such years.

# **Deferred**

Deferred taxation is accounted for using the balance sheet liability method providing for temporary differences between the carrying amounts of assets and liabilities for financial reporting purposes and the amounts used for taxation purposes. The amount of deferred tax provided is based on the expected manner of realization on settlement of the carrying amount of assets and liabilities using the tax rates enacted at the reporting date.

A deferred tax asset is recognised only to the extent that it is probable that future taxable profits will be available and credits can be utilized. Deferred tax assets are reduced to the extent that it is no longer probable that the related tax benefit will be realized.

#### 3.18 Bad and doubtful debts

Known bad debts are written off and impairment loss is recognized for debts / receivables considered doubtful.

#### 3.19 Provisions

Provisions are recognized when the Corporation has a present legal or constructive obligation as a result of past events and it is probable that an outflow of resources embodying economic benefits will be required to settle the obligation, and a reliable estimate of the amount can be made.

# 3.20 Impairment of non financial assets

The carrying amounts of non financial assets are assessed at each reporting date to ascertain whether there is any indication of impairment. If any such indication exists then the asset's recoverable amount is estimated. An impairment loss is recognised, as an expense, for the amount by which the asset's carrying amount exceeds its recoverable amount.

The recoverable amount is the higher of an asset's fair value less cost to sell and value in use. Value in use is ascertained through discounting of the estimated future cash flows using a discount rate that reflects current market assessments of the time value of money and the risk specific to the assets. For the purpose of assessing impairment, assets are grouped at the lowest levels for which there are separately identifiable cash flows (cash generating units).

# 3.21 Related party transactions and transfer pricing

Transactions and contracts with the related parties are carried out at arm's length price determined in accordance with comparable uncontrolled price method.

# 3.22 Cash and cash equivalents

These include cash and bank balances and deposits maturing within twelve months.

# 3.23 Dividend distributions and appropriations

Dividend distributions and appropriations are recorded in the period in which the distributions and appropriations are approved.

# 3.24 Earnings per share

The Corporation presents basic and diluted Earnings Per Share (EPS) for its shareholders. Basic EPS is calculated by dividing the profit or loss attributable to ordinary shareholders of the Corporation by the weighted average number of ordinary shares outstanding during the year. Diluted EPS is calculated if there is any potential dilutive effect on the Corporation's reported net profits.

# 3.25 Segment reporting

Operating segment is a distinguishable component of the Corporation that is engaged in providing services that are subject to risks and returns that are different from those of other operating segments. The Corporation accounts for segment reporting of operating results using the classes of business as specified under the Insurance Ordinance, 2000 and the Insurance Regulations, 2017.

The Corporation's business segments are currently reported five statutory funds, separately in respect of each class of life insurance business.

# 3.26 Foreign currency translations

Foreign currency transactions during the year are recorded at the exchange rate approximating those ruling on the date of transaction. Monetary assets and liabilities in foreign currencies are translated at the rate of exchange which approximates those prevailing on the reporting date. Gains and losses on translations are taken to income currently. Non monetary items that are major in terms of historical cost in a foreign currency are translated using the exchange rates as at the date of initial transactions. Non monetary items measured at fair value in a foreign currency are translated using the exchange rate at the date when the fair value was determined.

#### 3.27 Leases

The Corporation recognizes a right-of-use asset and a lease liability at the lease commencement date. The right-of-use asset is initially measured based on the initial amount of the lease liability adjusted for any lease payments made at or before the commencement date, plus any initial direct costs incurred and an estimate of costs to dismantle and remove the underlying asset or to restore the underlying asset or the site on which it is located, less any lease incentives received. The right-of-use asset is depreciated on a straight-line method over the lease term as this method most closely reflects the expected pattern of consumption of the future economic benefits. The lease term includes periods covered by an option to extend if the Corporation is reasonably certain to exercise that option. In addition, the right-of-use asset is periodically reduced by impairment losses, if any, and adjusted for certain remeasurements of the lease liability.

The lease liability is initially measured at the present value of the lease payments that are not paid at the commencement date, discounted using the interest rate implicit in the lease or, if that rate cannot be readily determined, the Corporation's incremental borrowing rate. Generally, the Corporation uses its incremental borrowing rate as the discount rate.

The lease liability is subsequently measured at amortised cost using the effective interest method. It is remeasured when there is a change in future lease payments arising from a change in fixed lease payments or an index or rate, if there is a change in the Corporation's estimate of the amount expected to be payable under a residual value guarantee, or if the Corporation changes its assessment of whether it will exercise a purchase, extension or termination option.

When the lease liability is remeasured in this way, a corresponding adjustment is made to the carrying amount of the right-ofuse asset, or is recorded in profit or loss if the carrying amount of the right-of-use asset has been reduced to zero.

The Corporation has elected to apply the practical expedient to account for each lease component and any non-lease components as a single lease component and not to recognize right-of-use assets and lease liabilities for short-term leases that have a lease term of 12 months or less and leases of low-value assets. The lease payments associated with these leases is recognised as an expense on a straight-line basis over the lease term.

#### 3.28 Financial instruments

Financial assets and financial liabilities are recognised when the Corporation becomes a party to the contractual provisions of the financial instrument.

Financial assets and financial liabilities are recognised initially at cost including associated transaction costs which is the fair value of the consideration given.

The financial assets and financial liabilities are measured subsequently as described below:

#### Financial assets

For the purpose of subsequent measurement, financial assets are classified into the following categories upon initial recognition:

- Loans and receivables;
- Held to maturity; and
- Fair value through profit or loss financial assets.

#### Loans and receivables

Loans and receivables are non-derivative financial assets with fixed or determinable payments that are not quoted in an active market. After initial recognition, these are carried at amortized cost.

# Held to maturity

These include held to maturity investments that are financial assets with fixed or determinable payments and fixed maturity and the Corporation has a positive intent and ability to hold these investments till maturity. After initial recognition, these are carried at amortized cost.

# Fair value through profit or loss

These are investment are initially recognised at cost being the fair value the of consideration given and its related transaction cost are charged to profit and loss account. These investment are subsequently measured at their market value with any gain or loss in statement of comprehensive income.

#### Impairment of financial assets

A financial asset is assessed at each reporting date to determine whether there is any objective evidence that it is impaired. A financial asset is considered to be impaired if objective evidence indicates that one or more events have had a negative effect on the estimated future cash flows of that asset.

An impairment loss is reversed if there has been a change in the estimates used to determine the recoverable amount. An impairment loss is reversed only to the extent that the asset's carrying amount does not exceed the carrying amount that would have been determined, if no impairment loss had been recognized.

# Derecognition

Financial assets are derecognized at the time when the Corporation loses control of the contractual rights that comprise the financial assets. Financial liabilities are derecognized at the time when they are extinguished, that is, when the obligation specified in the contract is discharged, cancelled, or expired. Any gains or losses on derecognition of financial assets and financial liabilities are taken to the statement of comprehensive income immediately.

#### Off setting

Financial assets and liabilities are off set and the amount is reported in the statement of financial position if the Corporation has a legal right to set-off the transactions and also intends either to settle on a net basis or to realize the asset and settle the liability simultaneously.

# Fair / market value measurements

For investments in Government securities, fair / market value is determined by reference to quotations obtained from Reuters page (PKRV) / (PKISRV) where applicable. For investments in quoted marketable securities, other than Term Finance Certificates / Corporate Sukuks, fair / market value is determined by reference to Stock Exchange quoted market price at the close of business on reporting date. The fair market value of Term Finance Certificates / Corporate Sukuks and investment in Mutual Fund is as per the rates issued by the Mutual Funds Association of Pakistan (MUFAP).

#### Financial liabilities

For the purpose of subsequent measurement, financial liabilities are measured at amortised cost using effective interest method, which approximates to its cost except for policyholders' liabilities and liability for claims incurred but not reported (IBNR) which are measured on the basis of actuarial valuations.

#### 3.29 Investment in subsidiaries

Investment in subsidiaries has been carried at cost less provision for impairment (if any).

		Note	2021	2020	
4	PROPERTY AND EQUIPMENT		(Rupees in '000)		
	Operating assets	4.1	881,186	850,816	

# 4.1 Operating assets

	2021											
			Cost					Depreciation			Written down	
Description	As at 1 January	Additions/ (disposals)	Adjustment	Transfer from Investment Property	As at 31 December	As at 1 January	For the year/ (disposal)	Adjustment	Transfer from Investment Property	As at 31 December	value as at 31 December 2021	Depreciation Rate (%)
					(Ru	pees in '000	)					
Building, roads and structure	630,484	4,384 -	-	-	634,868	148,850	6,626	-	-	155,476	479,392	1
Electric installation and fittings	487,411	196,762 (367)	-	-	683,806	453,243	145,699 (331)	-	-	598,611	85,195	10
Furniture and fixture	591,059	40,982 (203)	-	-	631,838	396,543	43,268 (182)	-	-	439,629	192,209	10
Office equipment	211,023	10,433 (526)	-	-	220,930	157,813	14,096 (473)	-	-	171,436	49,494	10 to 30
Computer installations- basic	848,940	27,690 (2,169)	-	-	874,461	781,579	29,455 (1,952)	-	-	809,082	65,379	30
Computer installations- peripherals	85,627	3,550 (11)	-	-	89,166	77,681	4,340 (10)	-	-	82,011	7,155	30
Vehicles	198,334	993	-	-	199,327	186,353	10,612	-	-	196,965	2,362	20
	3,052,878	284,794 (3,276)	-	-	3,334,396	2,202,062	254,096 (2,948)	-	-	2,453,210	881,186	

						2	020					
			Cost			Depreciation				Written down		
Description	As at 1 January	Additions/ (disposals)	Adjustment	Transfer from Investment Property	As at 31 December	As at 1 January	For the year / (disposals)	Adjustment	Transfer from Investment Property	As at 31 December	value as at 31 December 2020	Depreciation Rate (%)
					(Ru	pees in '000	)					
Building, roads and structure	627,488	3,744 (748)	-	-	630,484	143,310	6,440 (900)	-	-	148,850	481,634	1
Electric installation and fittings	478,789	8,622	-	-	487,411	440,241	18,116 (5,114)	-	-	453,243	34,168	10
Furniture and fixture	565,050	25,291 (43)	-	761	591,059	352,212	35,367	8,627	337	396,543	194,516	10
Office equipment	203,697	7,416 (90)	-	-	211,023	142,500	14,972	341	-	157,813	53,210	10 to 30
Computer installations- basic	834,575	14,387 (47)	25	-	848,940	746,281	33,641	1,657	-	781,579	67,361	30
Computer installations- peripherals	82,488	3,164	(25)	-	85,627	73,754	5,394 (1,467)	-	-	77,681	7,946	30
Vehicles	199,688	291 (1,645)	-	-	198,334	173,242	14,911 (1,800)	-	-	186,353	11,981	20
	2,991,775	62,915 (2,573)	-	761	3,052,878	2,071,540	128,841 (9,281)	10,625	337	2,202,062	850,816	

#### 4.2 Assets with zero value

D .	4.5		
Descri	ntion	$\cap \uparrow I$	214226
DUSUII	puon	$o_1 r$	ついいしい

Furniture and fixtures Office equipment Computer installation - basic Computer installation - peripheral Vehicles

	2021		2020				
Cost	Net book value	Number of items	Cost	Net book value	Number of items		
(Rupees	in '000) <b>-</b>	(in '000)	(Rupees	in '000)	(in '000)		
31,926	-	46	28,023	-	44		
17,203	-	47	16,382	-	128		
366,473	-	93	361,678	-	69		
17,651	-	119	16,398	-	31		
79,424	-	91	71,628	-	92		

5	INVESTMENT PROPERTIES	Note	2021 (Rupees i	2020 n '000)	
	Investment properties	5.1	3,222,331	1,749,139	
	Less: Provision for impairment in value	5.4	(2,757)	(895)	
			3,219,574	1,748,244	
	Capital work in progress	5.8	399,393	1,889,898	
			3.618.967	3,638,142	

#### 5.1 Investment Properties

		2021										
		Co	st			Depre	ciation		Written down	Danier Intime		
	As at 1 January	Additions/ (Disposals)	Transfer to Property and Equipment	As at 31 December	As at 1 January	For the year	Transfer to Property and Equipment	As at 31 December/	value as at December 31, 2021	Depreciation (Rate%)		
				(	Rupeesin '000	)				-		
Freehold land Leasehold land Leasehold	274,616 332,697	-	-	274,616 332,697	- 117,217	3,864	-	- 121,081	274,616 211,616	- 1 to 5		
improvements Building, roads and	19,279	-	-	19,279	10,987	248	-	11,235	8,044	5		
structure	1,510,258	1,170,643 -	-	2,680,901	356,201	44,393	-	400,594	2,280,307	1		
Electric installation												
and fittings	1,151,983	474,023	-	1,626,006	1,055,289	122,969	-	1,178,258	447,748	10		
	3,288,833	1,644,666	-	4,933,499	1,539,694	171,474	-	1,711,168	3,222,331			
					2	020						
		Co	ost		Depreciation				Written down			
	As at 1 January	Additions/ (Disposals)	Transfer to Property and Equipment	As at 31 December	As at 1 January	For the year	Transfer to Property and Equipment	As at 31 December/ (Disposal)	value as at December 31, 2020	Depreciation (Rate%)		
					Rupeesin (000)							
Freehold land Leasehold land Leasehold	274,616 332,697	-	-	274,616 332,697	113,353	3,864	-	- 117,217	274,616 215,480	1 to 5		
improvements Building, roads and	20,040	-	(761)	19,279	11,064	260	(337)	10,987	8,292	5		
structure	1,503,200	8,851 (1,793)	-	1,510,258	341,174	15,027	-	356,201	1,154,057	1		
Electric installation and												
fittings	1,146,981	5,002	-	1,151,983	1,038,325	16,964	-	1,055,289	96,694	10		
:	3,277,534	12,060	(761)	3,288,833	1,503,916	36,115	(337)	1,539,694	1,749,139			

- The market value of the investment properties, owned by the Corporation as determined by the independent valuers, amounted to Rs. 64,951 million (2020: Rs. 59,666 million). The forced sale value of the investment properties, owned by the Corporation as determined by the independent valuers (i.e. Fair Water Property Valuer and Surveyors (Private) Limited) as at December 31, 2021, amounted to Rs. 63,002 million (2020: Rs. 57,876 million).
- The above includes, title deeds of 61 land/buildings, that were taken over by the Corporation under the Life Insurance (Nationalization) Order, 1972 (LINO) dated November 01, 1972 and have been transferred in the name of the Corporation. The title deeds 12 buildings / plots (2020: 12 buildings / plots) are still in the name of defunct insurance companies that were merged in the Corporation as per the LINO order.
- There are properties costing Rs. 4.269 million (2020: Rs. 2.250 million) having written down value of Rs. 2.757 million (2020: Rs. 0.895 million) to which the Corporation's title is disputed. Against this, a provision of Rs. 2.757 million (2020: Rs. 0.895 million) exists.
- 5.5 The Corporation has a plot at Rawalpindi costing Rs. 0.581 million (2020: Rs. 0.581 million) for which execution of title deed is pending due to dispute with the Cantonment Board, Rawalpindi.
- The Corporation has a plot at Mirpur (Azad Kashmir) costing Rs. 1.192 million (2020: Rs. 1.192 million) for which execution of title deed remain pending.
- 5.7 The investment properties also include Rs. 23 million (2020: Rs. 23 million) paid by the Corporation to the People Media Foundation (PMF) for acquisition of ground floor measuring 13,000 sq. ft. in PMF Complex (Press Club Building) at G-8, Markaz, Islamabad. The Corporation has taken over the possession of ground floor in July 1996, under an irrevocable General Power of Attorney, as the construction of building was incomplete. The management of the Corporation is of the opinion that under irrevocable General Power of Attorney, the Corporation is in a position to freely transfer the title of said property in its own name.

5.8	Capital work in progress	Note	2021 (Rupees ir	2020
	Opening balance Additions Transfer Closing balance	5.8.1	1,889,898 141,686 (1,632,191) 399,393	1,602,444 287,454 - 1,889,898
5.8.1	This mainly represents the amount incurred in respect	of Islamabad and Rahim Yar Khan projects.		
6	INVESTMENTS IN SUBSIDIARIES			
	Alpha Insurance Company Limited*	6.1	298,918	298,918
	State Life (Lakie Road) Properties (Private) Limited**	6.1	12,910	12,910
	Less provision for impairment State Life (Abdullah Haroon Road) Properties (Private) Limited**	6.1	(12,910) 26,182	(12,910) 26,182
	Less: provision for impairment	3.1	(1,482) 323,618	(1,482) 323,618

#### 6.1 **Investment in Subsidiaries**

2021 (Number	2020 of shares)	Face value Rs.	Company Name	2021 (Rupees	2020 s in '000)
47,574,843	47,574,843	10	Alpha Insurance Company Limited Equity held 95.15% (2020:95.15%)	298,918	298,918
414,916	414,916	10	State Life (Lakie Road) Properties (Pvt) Limited Equity held 100% (2020:100%)	12,910	12,910
779,500	779,500	10	State Life (Abdullah Haroon Road) Properties (Pvt) Limited Equity held 100% (2020:100%)	26,182	26,182
				338,010	338,010

#### 6.2 The Corporation's interests in its subsidiaries were as follows:

				2021		
Name	Country of Incorporation	Assets	Liabilities	Revenues	Profit / ( Loss)	% of interest held
	5					0= 4=0/
Alpha Insurance Company Limited*	Pakistan	1,077,606	364,564	102,878	18,256	95.15%
State Life (Lakie Road) Properties (Private) Limited**	Pakistan	3,057	5,568	121	(293)	100%
State Life (Abdullah Haroon Road)						
Properties (Private) Limited**	Pakistan	31,189	1,100	2,500	1,422	100%
Total at the end of 2021		1,111,852	371,232	105,499	19,385	
				2020		
Name	Country of Incorporation	Assets	Liabilities	Revenues	Profit / ( Loss)	% of interest held
			(парсса	111 000)		
Alpha Insurance Company Limited*	Pakistan	1,082,927	382,809	70,318	1,835	95.15%
State Life (Lakie Road) Properties (Private) Limited**	Pakistan	3,111	5,392	121	(223)	100%
State Life (Abdullah Haroon Road) Properties (Private) Limited**	Pakistan	25,801	1,100	70.400	871	100%
Total at the end of 2020		1,111,839	389,301	70,439	2,483	

The Board of Directors in their meeting held on March 25, 2015 decided to liquidate State Life (Abdullah Haroon Road) Properties (Private) Limited. The Board of Directors in their 240th meeting held on August 11, 2015 approved the above said transaction and authorized certain persons to appear in all matters concerning purchase and transfer of property. As of the reporting date, the transaction is in the process of being executed.

# 7 INVESTMENTS IN EQUITY SECURITIES

		2021		2020			
	Note	Cost	Impairment / provision	Carrying value	Cost	Impairment / provision	Carrying value
FAIR VALUE THROUGH PROFIT AND LOSS				(Rupee	s in '000)		
Related parties Listed shares Unlisted shares	7.1	3,517,424 5,000	-	15,980,374 5,000	3,517,424 5,000	-	18,192,482 5,000
Others Listed shares	7.2	30,414,748	(010.055)	72,867,269	26,072,745	(017.550)	74,659,605
Unlisted shares Unlisted preference shares	7.3	276,511 3,743	(216,855) (2,267)	59,655 1,476	275,897 3,743	(217,553) (1,150)	58,344 2,593
		34,217,426	(219,122)	88,913,774	29,874,809	(218,703)	92,918,024

- 7.1 This includes carrying value of Pakistan Reinsurance Company Limited (associated company) amounting to 1,640 million (2020: Rs. 2,015 million).
- 7.2 This includes 653,995 shares (2020: 653,995) owned by Corporation in National Bank of Pakistan on behalf of Life Insurance Corporation of India (LICI) which has a carrying value of Rs. 22.58 millions (2020: Rs. 28.10 millions).
- 7.3 Name of the chief executives of companies which forms majority portion of total investment in unlisted equities has been given below:

Company	Chief Executive	Shareholding	No of Shares	Carring Value in Rupees
Peoples Steels Mills Limited	Dr Munir Ahmed	N/A	1,998,967	12,681,714
Al Baraka Bank (Pakistan) Ltd.	Ahmed Shuja	1.10%	4,941,176	48,243,275
Arabian Sea Country Club Limited	Arif Ali Khan	N/A	500,000	351,049
State Bank of Pakistan	Raza Baqir	N/A	29,458	3,221,374
Pakistan Emerging Ventures limited	Saeed Khan	3.33%	12,500,000	157,744

0	INIVECTI	ALKITO IKI	MUTUAL	LIMIDG
×	HIVESTI	VIEW S IN	IVIIIIIII	FILIMITIS

Ü				2021			2020	
			Cost	Impairment / provision for the year	Carrying value	Cost	Impairment / provision for the year	Carrying value
	EARD VALUE TURQUIQUE PROFIT AND LOGO	Note			(Rupe	es in '000)		
	FAIR VALUE THROUGH PROFIT AND LOSS							
	Listed - Others							
	Open & close ended mutual fund	8.1	3,282,446	-	6,627,281	3,282,446	-	6,669,127
	Unlisted - Others							
	Close end mutual fund	8.2	594,190	-	1,927,011	594,190	-	2,016,999
			3,876,636		8,554,292	3,876,636	-	8,686,126
8.1	Open & close ended mutual fund							
				2021			2020	
			Number of	Cost	Carrying value	Number of	Cost	Carrying value
	Open ended mutual funds		units	(Rs. in '000)	(Rs. in '000)	units	(Rs. in '000)	(Rs. in '000)
	Pakistan Life Fund				(Rupe	es in 000)		
	National Investment Trust Units		75,996,262	2,304,969	5,278,700	75,996,262	2,304,969	5,276,420
	Pak Capital Market Fund		124,603	373	1,458	119,630	373	1,436
	NIT Government Bond Fund		28,278,954	300,000	288,666	28,278,954	300,000	283,010
	NIT Income Fund		9,831,295	100,000	104,084	9,831,295	100,000	101,726
	NIT Islamic Equity Fund		23,217,566	200,000	197,814	22,665,909	200,000	205,126
	HBL Growth Fund"B"(PICIC Growth Fund)		12,384,663	-	211,902	12,384,663	-	226,144
	HBL Investment Fund -Class"B"		1,663,367	<u>-</u>	14,538	1,663,367	-	15,702
	HBL Money Market Fund Al Meezan Mutual Fund		610,029 9,143,431	50,000 39,311	65,352 156,444	610,029	50,000	64,529 151,690
	Pakistan Premier Fund		34,348	962	3,402	9,143,431 34,348	39,311 962	3,367
	JS Growth Fund		281,952	19,867	46,810	281,952	19,867	50,718
	Close ended mutual funds		201,002	10,001	10,010	201,002	10,007	00,110
	HBL Growth Fund"A"(PICIC Growth Fund)		12,024,904	243,312	246,150	12,024,904	243,311	275,851
	HBL Investment Fund-Class"A"		1,607,710	23,653	11,961	1,607,710	23,653	13,408
				3,282,446	6,627,281		3,282,446	6,669,127
8.2	Close ended mutual funds							
				2021			2020	
			Number of	Cost	Carrying value	Number of	Cost	Carrying value
			units	(Rs. in '000)	(Rs. in '000)	units	(Rs. in '000)	(Rs. in '000)
	Pakistan Life Fund				(Rupe	es in '000)		
	NIT Equity Market Opportunity Fund		10,179,666	594,190	1,927,011	10,179,666	594,190	2,016,999
				594,190	1,927,011		594,190	2,016,999

#### 9 INVESTMENTS IN GOVERNMENT SECURITIES

			2021			20:	20
	Maturity Year	Effective Yield	Amortized	Principal	Carrying	Effective Yield	Carrying Value
	iviaturity real	(%)	Cost	Payment	Value	(%)	Garrying value
		-	(F	Rupees in '000)			(Rupees in '000)
HELD TO MATURITY							
Pakistan Investment Bond							
3 year Pakistan Investment Bonds	2022 - 2023	11.35% - 11.41%	53,457,214	54,090,000	53,457,214	7.22% - 7.89%	147,001,163
5 year Pakistan Investment Bonds	2023 -2025	11.38% - 11.44%	148,924,146	154,850,000	148,924,146	7.75% - 8.83%	127,195,587
10 year Pakistan Investment Bonds	2022 - 2030	11.35% - 11.59%	467,877,767	474,746,600	467,877,767	7.22% - 9.93%	390,955,891
15 year Pakistan Investment Bonds	2023 -2035	11.38% - 13.55%	115,420,011	113,377,100	115,420,011	7.26% - 10.21%	50,886,975
20 year Pakistan Investment Bonds	2024 - 2039	11.37% - 12.63%	70,604,408	69,461,000	70,604,408	8.32% - 10.43%	60,206,205
30 year Pakistan Investment Bonds	2036 - 2038	12.20% -12.47%	37,726,056	40,050,000	37,726,056	10.29% - 10.38%	37,680,832
Sukuk Bonds (Takaful)	2025		174,886	178,900	174,886		40,000
Islamic Republic of Pakistan Bond			9,170,935	-	9,170,935		7,724,485
Treasury Bills							
1 year Pakistan Treasury Bills	2022	7.40% - 11.11%	6,714,396	7,000,000	6,714,396		-
			910,069,819	913,753,600	910,069,819		821,691,138

- 9.1 Government securities include Rs. 485 million (2020: Rs. 485 million) placed with the State Bank of Pakistan, in accordance with Section 29 of the Insurance Ordinance, 2000.
- Market value of government securities carried at amortized cost amounted to Rs. 847,081 million (2020: Rs. 842,952 million). 9.2

#### 10 **INVESTMENT IN DEBT SECURITIES**

		20	21		202	20	
	Note	Cost	Impairment / provision	Carrying value	Cost	Impairment / provision	Carrying value
HELD TO MATURITY - OTHERS				(Rupees	in '000)		
Debentures	10.1	7,573	(7,573)	-	7,573	(7,573)	-
Foreign fixed income securities		4,091,596	-	4,091,596	3,654,344	-	3,654,344
		4,099,169	(7,573)	4,091,596	3,661,917	(7,573)	3,654,344

10.1 Debentures include an amount of Rs. 7.573 million (2020: Rs. 7.573 million) pertaining to those companies which are in liquidation process since 1974. Further, a court case is in process against the Colony Textile Mills Limited against debenture loan amounting to Rs. 0.678 million (2020: Rs. 0.678 million). The Corporation had made full provision against these debentures.

		2021 (Rupee:	2020 s in '000)
11	INSURANCE / REINSURANCE RECEIVABLES  Unsecured and considered good		
	Due from insurance contract holders Less: provision for impairment of receivables from Insurance contract holders	37,056,058	32,151,773 -
	Due from other insurers / reinsurers Less: provision for impairment of due from other insurers/ reinsurers	374,133 -	422,586 -
		37,430,191	32,574,359

			2021	2020
12	LOANS AND OTHER RECEIVABLES	Note	(Rupees in	ו '000)
12	Accrued investment income Loans to agents Loans to employees Advance to contractors & security Other receivables Deposit against bank guarantee	12.1 deposit	52,173,604 81,736 953,738 432,265 2,034,446 546,000 56,221,789	46,598,010 78,493 949,821 464,561 1,388,425 446,000 49,925,310
12.1	This represent interest free loans pro	vided to employees repayable within 12 months.	50,221,769	49,920,010
12.1	This represent interest free loans pro	vided to employees repayable within 12 months.		
13	PREPAYMENTS			
	Prepaid miscellaneous expenses Prepaid rent		50,438 15,929 66,367	46,692 15,428 62,120
14	CASH AND BANK			
	Cash and cash equivalent - Cash in hand - Cash in transit		9,635 33,118	12,838 190,000
	Cash and bank			
	<ul><li>Current account</li><li>Saving account</li><li>Fixed deposits maturing after 1</li></ul>	2 months	30,491,571 62,360,355 8,107,351 101,002,030	14,693,173 31,042,831 10,245,891 56,184,733
14.1	Cash and cash equivalent include the statement of cash flows: Cash and cash equivalent - Cash in hand	the following for the purposes of	9,635	12,838
	- Cash in transit		33,118	190,000
	Cash and bank			
	<ul><li>Current account</li><li>Saving account</li><li>Cash and cash equivalent</li></ul>		30,491,571 62,360,355 92,894,679	14,693,173 31,042,831 45,938,842
14.2	These carry mark-up ranging from	6.6% to 18.00% (2020: 6.46% to 12.66%) per ann	um.	
15	ORDINARY SHARE CAPITAL			
15.1	AUTHORIZED CAPITAL		2021	2020
	2021 2020 Number of shares		(Rupees ir	1 000)
	50,000,000 50,000,000	Ordinary shares of Rs. 100 each.	5,000,000	5,000,000

#### 15.2 Issued, subscribed and paid up share capital

2021	2020			2021	2020
Number o	of shares		Note	(Rupees	in '00)0
46,000,000	43,000,000	Ordinary shares of Rs. 100 each fully paid in cash Issued during the year fully paid in cash	15.3	4,600,000	4,300,000
49,000,000	46,000,000			4,900,000	4,600,000

15.3 During the year, the Corporation issued share capital amounting to Rs. 300 Million with the approval of Finance Division wing of Government of Pakistan with the letters dated December 01, 2021.

16	RESERVES	Note	2021 (Rupees	2020 in '00)0
	Revenue reserves		(113)	
	General reserve		4,725	304,725
17	INSURANCE LIABILITIES			
	Reported outstanding claims (including claims in payment)	17.1	54,464,424	34,878,925
	Incurred but not reported claims (IBNR)	17.2	7,264,935	4,081,391
	Investment Component of Unit Linked and Account Value	4-0	70.000	
	Policies Liabilities under individual conventional insurance contracts	17.3	73,839	-
	Liabilities under individual conventional insurance contracts	17.4	1,240,729,899	1,116,847,629
	Liabilities under group insurance contracts (other than		.,= .0,. =0,000	.,,,.
	investment linked)	17.5	6,859,785	1,462,422
	Other insurance liabilities (premium deficiency reserve)	17.6	1,248,411	206,215
			1,310,641,293	1,157,476,582
17.1	Reported outstanding claims (including claims in payment)			
	Gross of Reinsurance			
	Payable within one year		54,464,424	34,878,925
	Payable over a period of time exceeding one year		-	-
	Paggyarahla from Paingyranga		54,464,424	34,878,925
	Recoverable from Reinsurance Receivable within one year		_	
	Receivable over a period of time exceeding one year		_	
	Joan		-	
	Net reported outstanding claims		54,464,424	34,878,925

			2021	2020
		Note	(Rupees	in '00)0
17.2	Incurred but not reported claims (IBNR)			
	Gross of reinsurance		7,264,935	4,081,391
	Reinsurance recoveries		-	
	Net of reinsurance		7,264,935	4,081,391
17.3	Investment Component of Unit Linked and Account Value Policies			
	Investment Component of Unit Linked Policies		73,839	-
	•			
17.4	Liabilities under individual conventional insurance			
17.4	contracts			
	Gross of reinsurance		1,241,768,840	1,117,793,101
	Reinsurance credit		(1,038,941)	(945,472)
	Net of reinsurance		1,240,729,899	1,116,847,629
17.5	Liabilities under group insurance contracts (other than			
	investment linked) Gross of reinsurance		C 050 705	1 460 400
	Reinsurance credit		6,859,785 -	1,462,422
	Net of reinsurance		6,859,785	1,462,422
17.6	Other insurance liabilities (premium deficiency reserve)			
	Gross of reinsurance		1,250,941	206,215
	Reinsurance recoveries		(2,530)	
	Net of reinsurance		1,248,411	206,215
18	RETIREMENT BENEFIT OBLIGATIONS			
	Post retirement benefit	18.1	1,678,912	482,926
	Accumulated Compensation Absences	18.2	1,805,000	1,613,000
			3,483,912	2,095,926

As stated in note 3.14, the Corporation operates Employees' Pension Fund, Officers' Gratuity Funds, Employees' Unfunded Gratuity Scheme and Employees' Post Retirement Medical benefits.

The latest acturial valuation of the scheme as at December 31, 2021 was carried out using the projected unit credit method. The results of the acturial valuation are as follows:

#### 18.1 Post retirement benefit

2021   2020   2021   2020   2021   2020   2021   2020   2021   2020   2021	2020 
Balance Sheet Reconciliation   Fair value of plan assets   29,813,680   27,954,967   97,996   140,216       (2,798,837   (25,688,071)   (76,328)   (98,509)     (2,798,837   (25,688,071)   (76,328)   (98,509)     (2,798,837   (25,688,071)   (76,328)   (98,509)     (2,798,837   (27,954,967   23,995,544   140,216   131,224     (2,798,837   (25,688,071)   (25,688,071)   (25,688,071)   (25,688,071)   (26,897)   (26	(2,791,529) - (2,791,529) - - - - - - - - 2,445,488
Present value of defined benefit obligations Arrears from July 1, 2021 to December, 31 2021  Recognised liability  1,098,257  2,266,897  21,668  41,707  (2,798,837  Movement in the fair value of plan assets  Fair value as at January 1  27,954,967  23,995,544  140,216  131,224	- (2,791,529) - - - - - - - - - - - - -
Arrears from July 1, 2021 to December, 31 2021  Recognised liability  1,098,257  2,266,897  21,668  41,707  (2,798,837)  Movement in the fair value of plan assets  Fair value as at January 1  Expected return on plan assets  2,848,596  2,848,596  2,803,588  1,2550  11,986	- (2,791,529) - - - - - - - - - - - - -
Novement in the fair value of plan assets   27,954,967   23,995,544   140,216   131,224	- - - - - - 2,445,488
Movement in the fair value of plan assets         27,954,967         23,995,544         140,216         131,224         -	- - - - - - 2,445,488
Fair value as at January 1	2,445,488
Actuarial gains / (losses)	2,445,488
Employer contributions (2,257,742) (7,192) (39,789) 605	2,445,488
Benefits paid	2,445,488
Fair value as at December 31  29,813,680  27,954,967  97,996  140,216	2,445,488
Obligation as at January 1         25,688,070         24,697,350         98,509         153,970         -         10,032         2,791,529           Service cost         834,538         825,917         2,238         3,438         -         178         10,629           Interest cost         2,630,244         2,901,811         8,478         14,654         -         761         283,592           Liability in respect of promotees         - <t< td=""><td></td></t<>	
Service cost         834,538         825,917         2,238         3,438         -         178         108,629           Interest cost         2,630,244         2,901,811         8,478         14,654         -         761         283,592           Liability in respect of promotees         -	
Interest cost 2,630,244 2,901,811 8,478 14,654 - 761 283,592 Liability in respect of promotees	101,172
Liability in respect of promotees Settlement and Curtailment Actuarial losses / (gains) Benefits paid Obligation as at December 31	284,893
Actuarial losses / (gains)       865,247       (1,680,393)       14,068       (9,169)       -       (5,863)       (287,203         Benefits paid       (1,339,421)       (1,056,614)       (46,965)       (64,384)       -       (5,108)       (97,710         Obligation as at December 31       28,678,678       25,688,070       76,328       98,509       -       -       2,798,837	204,033
Benefits paid         (1,339,421)         (1,056,614)         (46,965)         (64,384)         -         (5,108)         (97,710           Obligation as at December 31         28,678,678         25,688,070         76,328         98,509         -         -         2,798,837	-
Obligation as at December 31 28,678,678 25,688,070 76,328 98,509 2,798,837	44,147
	(84,171) 2,791,529
COST	
Current service cost         834,538         825,917         2,238         3,438         -         178         108,629	101,172
Interest cost 2,630,244 2,901,811 8,478 14,654 - 761 283,592  Expected return on plan assets (2,848,596) (2,803,588) (12,550) (11,986)	284,893
Expected return on plan assets (2,848,596) (2,803,588) (12,550) (11,986)	-
Recognition of actuarial loss (402,613) (2,843,420) 15,174 (24,235) - (5,863) (287,203	44,147
Expense 213,573 (1,919,280) 13,340 (18,129) - (4,924) 105,018	430,212
Actual return on plan assets 4,116,517 3,966,615 11,443 27,052	-
Employees' Pension Funds Officers Gratuity Funds Employees' Unfunded Gratuity Employees'	PRMB Scheme
2021 2020 2021 2020 2021 2020 2021 2020 2021	2020
Principal actuarial assumptions used are as follows:	
Discount rate & expected return on plan assets 12.25% 10.25% 12.25% 10.25% 12.25%	10.25%
Salary increase rate 10.75% 8.75% 10.75% 8.75% 10.75%	8.75%
Pension increase rate 8.25% 6.25%	-
Comparison for five years:         2021         2020         2019         2018           As at December 31	2017
Fair value of plan assets (29,911,676) (28,095,183) (24,126,768) (18,427,926	(19,230,452)
Benefit obligations 31,553,843 28,578,109 27,306,840 23,280,703	22,224,922
Arrears from July 1, 2021 to December, 31 2021  Deficit  36,745  1,678,913  482,926  3,180,072  4,852,777	2,994,470
Experience adjustments	2,004,470
Gain / (loss) on plan assets (as percentage of plan assets)  -6% -2% -13% -26%	-16%
Gain / (loss) on plan obligations (as percentage of plan obligations) 5% 2% 12% 21%	13%
The effect of a 1% movement in actuarial assumptions are as follows:	
<b>2021</b> 2020 <b>2021</b> 2020 <b>2021</b> 2020 <b>2021</b> 2020 <b>2021</b>	2020
Impact on the defined benefit obligation (Rupees in '000)	
Increase in assumption of discount rate 24,981,307 23,095,263 75,556 97,089 2,560,923	2,531,573
Decrease in assumption of discount rate 30,958,537 28,820,747 77,116 99,969 3,076,234	3,098,082
Increase in assumption of long term salary increase 29,038,485 27,004,660 77,467 100,434 2,915,345	2,916,497
Decrease in assumption of long term salary increase 26,473,584 24,498,067 75,197 96,609 2,692,424 Increase in assumption of pension increase rate 29,690,339 27,573,172	2,677,664
	-
Decrease in assumption of pension increase rate 25,975,814 24,068,843	
Expected contribution for the year. 2022 2022 2022 2022	
Expected contribution for the year.         2022         2022         2022         2022         2022         (Rs. in '000)         (Rs. in '000)         (Rs. in '000)         (Rs. in '000)	
Expected contribution for the year.         2022         2022         2022         2022         2022         2022         2022         2022         2022         (Rs. in '000)         104,023	
Expected contribution for the year.         2022 (Rs. in '000)	
Expected contribution for the year.         2022 (Rs. in '000)         (Rs. in '000) (Rs. in '000) (Rs. in '000) (Rs. in '000)           Current services cost Interest cost - net         893,385 (1,471) - 104,023 (2,506) - 337,829 (2,506) - 337,829 (1,035) - 441,852           Plan assets comprise of the following:         Employees' Pension Fund         Officers Gratuity Fund	
Expected contribution for the year.         2022 (Rs. in '000)         (Rs. in '000) (Rs. in '000) (Rs. in '000) (Rs. in '000)           Current services cost Interest cost - net         893,385 (1,471) - 104,023 (2,506) - 337,829 (2,506) - 337,829 (1,035) - 441,852         - 337,829 (1,035) - 441,852           Plan assets comprise of the following:         Employees' Pension Fund 2021 2020 2021 2020         Officers Gratuity Fund 2020	0/
Current services cost   R93,385   1,471   - 104,023   102,772,644   1,035   - 2021   2021   2021   2021   2022   2022   2022   2022   2022   2022   2022   2022   2023	)) %
Current services cost   893,385   1,471   - 104,023   102,772,644   1,035   - 2021   2021   2021   2021   2021   2021   2021   2020   2020	) % - 87%
Current services cost   893,385   1,471   - 104,023   102,772,644   1,035   - 102,100   1,035   1,040   1,035   1,03	-

				2021	2020
18.2	Accumulated Compensation Absences Movement in Payable			(Rupees in	1 '000)
	Opening Balance Addition / (Reversal) during the year Closing balance of compensated absences			1,613,000 192,000 1,805,000	1,542,000 71,000 1,613,000
19	DEFERRED TAXATION				
	Deffered tax credit arising in respect of On retained balance on Ledger Account D			3,489,579	1,610,642
		Balance as at January 1, 2021	Recognised in the statement ofprofit and loss(Rupe	Recognised in other comprehensive income	31, 2021
	Deferred credit arising in respect of: - on retained balance on Ledger Account D	1,610,642	1,878,937	, <u> </u>	3,489,579
		Balance as at January 1, 2020	Recognised in the statement ofprofit and loss	Recognised in other comprehensive income es in '000)	31, 2020
	Deferred credit arising in respect of: - on retained balance on Ledger Account D	636,015	974,627		1,610,642
	on rotalised balance on Louger Account D	000,010	· · · · · · · · · · · · · · · · · · ·	2021 (Rupees in	2020
20	INSURANCE / REINSURANCE PAYABLES				
	Due to other insurers / reinsurers		_	521,942	566,647
21	OTHER CREDITORS AND ACCRUALS  Agents commission payable  Accrued expenses Other liabilities			4,928,208 10,499,148 11,489,582 26,916,938	3,550,301 9,936,450 9,156,295 22,643,046

# 22 CONTINGENCIES AND COMMITMENTS

# 22.1 Contingencies

22.1.1 The Corporation had filed nine appeals on different issues before the Honorable High Court of Sindh contesting the decision of the ATIR for the income years 1992-1993 to 2002-2003 mainly relating to turnover tax and excess perquisites. In addition, the issue of tax rate was raised for the income years 1992-93 to 1996-97. The Inland Revenue Department added back the excess perquisites to the taxable income and tax liability was enhanced accordingly. Further, Inland Revenue Department re-opened these assessments and rectified to invoke provisions of turnover tax on the ground that the tax paid under Fourth Schedule of the Income Tax Ordinance, 2001 is less than turnover tax and hence, should be paid accordingly. The Corporation then filed aforesaid appeals on the ground that the Fourth Schedule of the Income Tax Ordinance, 2001 restricts taxable income to that portion of actuarial surplus which is attributed to the shareholders fund by the appointed Actuary.

Out of nine appeals, Sindh High Court vide judgement reference dated November 24, 2020 decided four appeals against the Corporation. Corporation has filed CPLAs before the Honorable Supreme Court of Pakistan against judgement of the Sindh High Court. No next date for hearing has been fixed as of yet due to unavailability of Bench of Honourable Supreme Court at Karachi Registry. The Management of the Corporation and its tax advisor are of the opinion that the Company has a strong case and it will be most likely be decided in favour of the Corporation.

22.1.2 In the year 2010, the Inland Revenue Department served legal notices to the Corporation, requiring it to explain why the withholding tax under section 151(1)(d) of the Income Tax Ordinance, 2001 has not been deducted on payments made to the policyholders on the maturity. Those notices were related to tax years 2008 and 2009.

According to those notices, the Inland Revenue Department were of opinion that Corporation was required to withhold Income Tax on maturity claims by virtue of the said section. The Department considered that the total amount of a matured policy given to the policy holder consist of bonuses and the sum assured. The bonuses are given to the policy holder on the basis of the amount of premium received during the whole term of the policy which is a form of interest or profit on debt. Hence, the Corporation u/s 151 (1)(d) is liable for deducting withholding tax at the rate 10% on the amount of bonuses paid to policyholder on maturity. Therefore, the Inland Revenue Department raised demands of Rs. 710.12 million and Rs. 738.51 million as withholding tax for tax year 2008 and 2009 respectively. The Corporation had filed appeals before CIR(A) on the grounds that policy contract as a debt instrument lacks legal sanctity and the definition of debt is being misinterpreted by the tax authorities.

CIR(A) decided the subject appeals in favor of Corporation vide order No. 27 & 28 dated September 29, 2011 on the grounds that the provisions of section 151(1)(d) of the Income Tax Ordinance, 2001 are not attracted to the payments made by way of bonus on the maturity of the policies as the same can not be construed to be interest or profit on debt.

The demand raised by the Department has not been enforced after above judgment of CIR(A), therefore, no payment was made against the demand. Inland Revenue Department filed appeals before the ATIR against the above orders of CIR(A) which were dismissed by learned ATIR vide order No. 506-07/KB/2012 on April 17, 2014.

Inland Revenue Department has filed appeals before High Court of Sindh, Karachi against the orders of ATIR. Management of the Corporation and its tax advisor are confident that ultimate outcome of this matter will be in favor of the Corporation and accordingly, no provision is required in these financial statements on account of this matter.

22.1.3 Inland Revenue Department served a legal notice u/s 122 (5A) on apportionment of expenses under section 67 of the Income Tax Ordinance, 2001 to the dividend income for tax year 2004. The said notice was replied by Corporation but not agreed by the concerned ACIR. Subsequently amended assessment order was passed u/s 122 (5A) which resulted in tax demand of Rs. 164.88 million. The Corporation was not in agreement with said order and preferred appeal before CIR(A). Said appeal was not upheld at this forum. Next appeal was filed before ATIR. Meanwhile the Department adjusted demand amount from the pending refunds for tax year 2010.

Appellate Tribunal Inland Revenue (ATIR) decided the above appeal in favor of Corporation vide order No/ 925/KB/2010 dated July 24, 2012; wherein the addition made u/s 67 has been deleted.

The said issue has already been decided by the Honorable High Court of Sindh, Karachi in an other appeal on the issue reported as Commissioner (Legal) Inland Revenue v/s EFU General Insurance Ltd 2011-PTD-2042.

Inland Revenue Department has passed an order u/s 124 of the Income Tax Ordinance, 2001 to give effect to the appeal Ref. Document # 11/54 dated June 24, 2014 and also issued refund of Rs. 153.75 million to the Corporation. The Corporation had adjusted Rs. 8.80 million against demand for Tax year 2014. The refund amounting to Rs. 2.33 million is still pending with the Department. In the year 2013, the Inland Revenue Department filed appeal in the Honorable High Court of Sindh against the decision of ATIR which was dismissed by the High Court of Sindh, Karachi vide order dated August 30, 2016. Inland Revenue Department has filed civil appeal before Honorable Supreme Court of Pakistan against the judgement of Honorable High Court of Sindh, Karachi. The case was heard at February 16, 2022 on which no decision was taken, Further the next date of hearing is not yet fixed by the court. The Legal advisor is expecting that the ultimate outcome of the cases shall be decided in favor of the Corporation.

22.1.4 In the year 2013, Inland Revenue Department issued similar notices to Corporation regarding withholding of tax on maturity proceeds of insurance policies as described in note 22.1.2. These notices were related from Tax Year 2010 to 2012 stating that the Department holds a similar stance as described in the said note. Reply was filed by the Corporation through authorized representative which was not accepted by the Department and order u/s 161 and 205 of the Income Tax Ordinance was passed, resulting in total demand of Rs. 1,577.46 million (Rs. 1,249.14 million as withholding tax and Rs. 328.32 million as default surcharge).

The entire principal demand of Rs. 1,249.14 million was paid under protest and without prejudice to its legal right to appeal. The Corporation filed appeals before CIR(A) which was not upheld. The Corporation then filed appeal before ATIR against the above order which has been decided in favour of Corporation vide consolidated order dated February 21, 2017.

Further, LTU, Karachi had also issued notice u/s 161/205 of the Income Tax Ordinance, 2001 similar to the notices issued in the previous years to invoke the section 151 (1)(d) of the Ordinance to recover withholding tax from the Corporation on the amount of bonus paid to the policyholders on the maturity of the polices during the tax year 2013. Reply was filed through tax consultant which was not agreed by Department and order u/s 161/205 was passed and tax demand amounting to Rs. 609.23 million including default surcharge of Rs. 99.11 million was raised in terms of alleged withholding tax on bonus paid to the policy holders. The Corporation filed an appeal before CIR(A) who annulled the impugned order passed by DCI(R) through its order no.34 dated March 30, 2015.

The tax department has filed an appeal against the order passed by the CIR(A) before the ATIR. The appeal is pending before the ATIR.

Inland Revenue Department has issued refund amounting to Rs. 500 million from appeal effect of Tax Year 2013 in July, 2015. Further, IR Department has adjusted outstanding demand for tax year 2009, 2010 and 2011 at Rs. 10.8 million, 12.58 million and Rs. 56.37 million respectively against pending appeal effect of tax year 2013. As at December 31 2021, appeal effect amounting to Rs. 29.48 million is still pending with the Inland Revenue Department. Inland Revenue Department has filed an appeal before ATIR against the said order of the CIR(A) which is pending till to date.

The management and legal counsel are optimistic that ultimate outcome of the cases shall be decided in favor of the Corporation as ATIR has decided the appeals related to similar issue in previous years in favour of the Corporation.

22.1.5 While assessing the income and tax liability thereon for assessment years 2000-01, 2001-02 and 2002-03, Income Tax Department, AJK disallowed excess perquisites u/s 24(i) of the Income Tax Ordinance, 1979 (repealed) as inadmissible business expense of Corporation. Disallowance of said expense increased taxable income for all the three years and tax liability was worked out accordingly which resulted in additional tax demand. The aggregate additional tax demand involved due to addition of excess perquisites to Corporation's taxable income was Rs. 12.67 million (Assessment year 2000-01 to 2002-03 Rs. 1.46 million, Rs. 9.04 million, Rs. 2.17 million respectively).

In addition, Corporation's assessments were also made at higher tax rate of 43% for assessment year 2000-01 and 2001-02 and at 45% for 2002-03 instead at the rate 5% being entire dividend income. These assessments at higher rates also multiplied Corporation's tax liability for each assessment year.

Being aggrieved, Corporation preferred appeal before CIR(A), Mirpur-AJK against the alleged assessment orders. Corporation's appeals before CIR(A), Mirpur AJK were not upheld. Thereafter, Corporation had challenged the orders of CIR(A) before Appellate Tribunal Inland Revenue, Mirpur AJK. The learned ATIR upheld all the appeals of the Corporation vide order # ITAT/969-73 dated August 20, 2009.

Income Tax Department, AJK had filed reference against the order of ATIR-AJK before Honorable High Court of AJK. At present, Departmental references are still pending before High Court of Mirpur, Azad Jammu and Kashmir and fixed for final arguments on 29 April 2022. The Legal advisor expects that the matter will be decided in favour of Corporation.

- 22.1.6 Assessment of the Corporation for assessment years 2000-01 and 2001-02 were finalized at tax liability of Rs. 141.06 million and Rs. 216.83 million respectively. Subsequently, above assessments were revised vide orders passed u/s 221 of the Income Tax Ordinance, 2001 on the grounds that surcharge at the rate 5% as per Part III of First Schedule of the repealed Ordinance was not levied on the tax worked out u/s 80-D of the repealed Ordinance. Accordingly, surcharge amounting to Rs. 7.05 million and Rs. 10.84 million was levied for assessment years 2000-01 and 2001-02 respectively. Corporation, being aggrieved filed appeals before CIR-A against above impugned departmental orders on the grounds that surcharge at the rate 5% was not leviable in the instant case as tax has been worked out u/s 80-D of the repealed Ordinance. However, CIR-A decided the appeals against Corporation. Thereafter, Corporation filed appeals before ATIR against above judgement of CIR-A which were also decided against Corporation. Subsequently, Corporation filed reference applications before Honorable Sindh High Court, Karachi which has been decided in favor of Corporation. Inland Revenue Department has filed civil appeals before Honorable Supreme Court of Pakistan which are pending adjudication. No next date for hearing has been fixed yet by the court. The Legal advisor expects that the matter will be decided in favour of Corporation.
- 22.1.7 Inland Revenue Department initiated monitoring of withholding of taxes from Tax Years 2009 to 2013 vide notices issued u/s 161/205 of the Income Tax Ordinance, 2001.

Based on the reply submitted by Corporation, IR Department passed orders u/s 161/205 of the Ordinance whereby tax demand amounting to Rs. 494.16 million was raised for above Tax Years (Tax Year 2009: Rs. 48.08 million, Tax Year 2010: Rs. 57.43 million, Tax Year 2011: Rs. 53.44 million, Tax Year 2012: Rs. 258.18 million and Tax Year 2013: Rs. 77.03 million). Without prejudice to the legal rights to appeal, Corporation paid above demand under protest.

Being aggrieved, Corporation filed appeals against above departmental orders before Commissioner Inland Revenue - Appeals. CIR(A) has vacated the orders passed by DCIR and directed the concerned DCIR to re-visit the case.

On the directive of CIR(A), DCIR issued notices afresh for above Tax Years. Corporation referred those notices to its tax consultant for compliance. On the basis of reply submitted by Corporation through consultant, DCIR passed revised orders for Tax Years 2009 to 2013 whereby tax demand of Rs. 403.18 million was created (Tax Year 2009: Rs. 58.88 million, Tax Year 2010: Rs. 70.01 million, Tax Year 2011: Rs. 64.09 million, Tax Year 2012: Rs. 100.38 million and Tax Year 2013: Rs. 109.82 million). Corporation filed appeals against aforesaid orders before CIR(A). Tax demand on account of alleged short deduction on salary and incorrect CPRs and penalty / default surcharge has either been deleted or set-aside by CIR(A). Corporation's appeals are pending before Appellate Tribunal Inland Revenue in respect of above Tax Years.

Further, Inland Revenue Department issued show cause notices for monitoring of withholding taxes on similar lines for Tax Year 2014 and 2015. On the basis of reply submitted by Corporation, Inland Revenue Department passed orders whereby tax demand amounting to Rs. 449.94 million and Rs. 572.14 million was raised for the Tax Year 2014 and 2015 respectively. Above orders were subsequently rectified and revised tax demand of Rs. 212.86 million and Rs. 166.42 million was determined for Tax Year 2014 and 2015 respectively.

Without prejudice to the legal right to appeal, Corporation has offered adjustment of tax demand for Tax Year 2014 from available refunds and tax demand for Tax Year 2015 was paid in cash.

Being aggrieved from the order of DCIR for tax year 2014 and 2015, Corporation has filed an appeal before CIR(A) on alleged non-provision of tax payment challans and levy of default surcharge and Penalty on account of absence of mens rea and also because of availability of significant tax refunds due to the Corporation during the default period. CIR(A) has set-aside the orders and directed taxation officer to revisit the issue and levy default surcharge and penalty. Corporation had challenged tax recovery

of Rs. 71.31 million and Rs. 11.35 million on arbitrary basis for alleged non provision of tax payment challans in respect of tax year 2014 and 2015 respectively. CIR(A) has remanded back the issue for adjudication being rectificatory matter. The Corporation has written to the taxation officer to pass appeal effect orders and evidence of tax refunds were also provided, however, appeal effect orders are not yet passed. The Legal advisors expects that there will be favourable outcomes of these appeals.

22.1.8 Additional Commissioner Inland Revenue, Audit Range-B, Zone-III, LTU, Karachi has served legal notice u/s 122 (9) of the Income Tax Ordinance, 2001 dated January 02, 2017 to Corporation for tax year 2016 whereby certain issues regarding deduction claimed on account of provision for impairment in the value of investment properties, deduction claimed on account of gratuity and pension, deduction claimed on account of provision for impairment in shares, rationale for deduction of investment property related expenses, foreign tax credit u/s 103 of the Ordinance claimed in the annual tax return, taxation of dividend income as single basket income, etc. were confronted. Corporation has engaged tax consultant for responding said notice.

Subsequent to the reply filed by Corporation through its counsel, ACIR proceeded to amend an assessment and passed an amended assessment order dated March 06, 2017 u/s 122 (5A) of the Income Tax Ordinance, 2001 whereby demand of Rs. 23.78 million was raised u/s 137 of the Income Tax Ordinance.

Since, Corporation has pending refunds towards Inland Revenue Department, therefore; without prejudice to the legal right to appeal; Corporation through its tax consultant in said case has requested to adjust the above demand against pending refunds.

Corporation filed appeal against the impugned order before CIR(A). Issue related to subjecting dividend income (single basket income) to normal tax rate is decided in favor of Corporation whereas issues related to deduction claimed on account of real estate expenses, provision for impairment in value of shares and value of investment properties and provision for diminution in value of investment are decided against Corporation. Further, issue of refund adjustment amounting to Rs. 220 million against pending appeal effect of tax year 2003 were remanded back to concerned ACIR. Inland Revenue Department as well as Corporation filed appeals before ATIR against order of CIR(A) which are pending till to date. No date for the next hearing has been fixed till date.

22.1.9 Additional Commissioner Inland Revenue, Audit Range-B, Zone-III, LTU, Karachi has served legal notice u/s 122 (9) of the Income Tax Ordinance, 2001 dated March 13, 2017 to Corporation for tax year 2015 whereby almost similar issues as stated in note 22.1.8 were raised. Subsequent to the reply filed by Corporation through its counsel, ACIR proceeded to amend an assessment and passed an amended assessment order dated April 13, 2017 u/s 122 (5A) of the Income Tax Ordinance, 2001 whereby demand of Rs. 163.5 million was raised u/s 137 of the Income Tax Ordinance. In said order, ACIR has incorrectly adjusted Rs. 446.61 million against demand raised u/s 161 / 205 of the Ordinance.

Corporation, not in agreement with above order, filed application for rectification u/s 221 dated April 24, 2017 through tax consultant which was rejected by concerned ACIR vide letter dated April 28, 2017. Corporation tax consultant vide letter dated May 05, 2017 again requested for rectification of order. DCIR passed rectified order vide letter DC # 03/117 dated December 21, 2017 whereby refund of Rs. 316.74 million is determined as refundable to Corporation.

Corporation filed appeal against the impugned order before CIR(A). Issues related to subjecting dividend income (single basket income) to normal tax rate and disallowance on account of exchange loss related to foreign currency balances are decided in favor of Corporation whereas issues related to deduction claimed on account of real estate expenses, provision for impairment in value of shares and provision for bad debts are decided against Corporation. Further, issue of alleged tax adjustment of Rs. 446.61 million was remanded back to taxation officer. Inland Revenue Department as well as Corporation filed appeals before ATIR against order of CIR(A) which are pending till to date. No date for the next hearing has been fixed till date.

22.1.10 Additional Commissioner Inland Revenue, Audit Range-B, Zone-III, LTU, Karachi has served legal notice u/s 122 (9) of the Income Tax Ordinance, 2001 dated December 31, 2014 to Corporation for tax year 2012 whereby certain issues regarding reconciliation of commission expense between cash flow statement and monthly withholding tax statements, short withholding of tax under various provisions of the Ordinance, taxation of dividend income as single basket income, provision for IBNR, etc. were confronted. Tax consultant responded said notice on behalf of Corporation. Additional information/explanation were also called vide letters dated February 24, 2015, September 22, 2015 and January 25, 2017. Subsequent to the reply filed by tax consultant ACIR proceeded to amend an assessment and passed an amended assessment order dated March 10, 2017 u/s122 (5A) of the Income Tax Ordinance, 2001 whereby outstanding refund for same year was utilized to adjust the demand of Rs. 32.67 million. After adjustment, balance refunds stands at Rs. 100.004 million.

Corporation has filed appeal against the impugned order before CIR(A). Issue of subjecting dividend income (single basket income) to normal tax rate, foreign tax credit claimed u/s 103, disallowance of provision for IBNR and disallowance of amount pertaining to investment arrangement between Corporation and Bureau of Emigration and Overseas Employment has been decided by CIR(A) in favor of Corporation vide order dated May 22, 2017. However, CIR(A) has decided the issue relating to disallowance of provision for impairment in value of shares against the Corporation. Further, issues of alleged non-deduction of tax on commission payments, payment for goods and prizes were remanded back to concerned taxation officer, Inland Revenue Department as well as Corporation has filed cross appeal before Appellate Tribunal Inland Revenue against above order of CIR(A) which is still pending till to date. No date for the next hearing has been fixed till date.

- 22.1.11 Additional Commissioner Inland Revenue, Audit Range-B, Zone-III, LTU, Karachi also issued notices u/s 122 of the Ordinance to Corporation related to tax years 2011, 2013 and 2014. Vide Said notices, ACIR confronted almost similar issues as stated at note 22.1.8 and 22.1.9. Corporation engaged its advisor for responding these notices. Subsequently, ACIR passed amended orders whereby demand of Rs. 520.63 million was raised (Tax Year 2011: Rs. 56.37 million, Tax Year 2013 Rs. 107.12 million and Tax Year 2014: Rs. 357.14 million). Inland Revenue Department adjusted the demand related to tax year 2011 from pending appeal effect related to tax year 2013. Further, demand related to tax years 2013 and 2014 was adjusted by Inland Revenue Department from pending refund related to tax year 2015. Corporation, being aggrieved from above orders of ACIR, filed appeals before CIR(A). Issues related to subjecting dividend income (single basket income) to normal tax rate, addition on account of inter-office rent expense, provision for diminution in value of investments and tax on Bureau Fund has been decided in favor of Corporation by CIR(A). However, issues related to deduction claimed on account of real estate expenses and provision for bad and doubtful debts are decided against SLIC. Further, issues of interest free loans to employees, alleged short withholding of tax on advertisement and training expenses and reduction in tax liability due to reduction in taxable surplus for tax years 2012 and 2013 were remanded back to concerned ACIR for re-adjudication. Inland Revenue Department as well as Corporation filed appeals before ATIR against the orders of CIR(A). Further, on the directives of CIR(A), ACIR issued notice dated April 17, 2020 in respect of remand back issues in respect of tax year 2014. Corporation has duly submitted relevant information along with supporting documents to the ACIR. The ACIR has not yet passed an order in respect of the same.
- 22.1.12 Additional Commissioner Inland Revenue, Audit Range-B, Zone-III, LTU, Karachi served notice u/s 122 of the Income Tax Ordinance, 2001 dated January 10, 2018 to Corporation for tax year 2017. Vide Said notice, ACIR confronted issues like investment arrangement between Corporation and Bureau of Emigration and Overseas Employment, deduction claimed on account of provision for diminution in value of investments, provision for impairment in the value of investment properties, provision for impairment in the value of shares, loans/ advances to employees and agents, short withholding of tax under various provisions of the Ordinance. The Corporation engaged its advisor for responding the notice.

Subsequently, ACIR passed amended order whereby demand of Rs. 480.25 million was raised. Corporation, being aggrieved from above amended order, file appeal before CIR(A). Further, Corporation, through its tax consultant, also file application for stay of tax demand vide letter dated April 05, 2018 along with application for out of turn hearing vide letter dated March 28, 2018 before CIR(A). Hearing before CIR(A) was held on April 26, 2018. CIR(A) vide order No. 6 dated May 03, 2018 decided issues which involves major tax impact at Rs. 357.1 million like tax on Bureau Fund, disallowance on account of inter-company rent expenses in favour of Corporation. However, issue of disallowance on account of real estate expenses and provision against other receivables are decided against Corporation. Further, issues of interest free loans to employees, alleged short withholding on training expenses and adjustment of tax liability against pending appeal effect for tax year 2010 were remanded back to concerned ACIR. Inland Revenue Department as well as Corporation filed appeals before ATIR against order of CIR(A) which are pending till to date. No date for the next hearing has been fixed till date.

22.1.13 According to the Sindh Sales Tax on Services Act 2011, sales tax is payable on premium of life and health insurance policies written in the province of Sindh. The Punjab and Baluchistan Revenue Authorities have also introduced sales tax on life and health insurance premium effective from November 01, 2018 and July 03, 2015 respectively.

This being a collective issue of the industry, the Insurance Association of Pakistan (IAP) has actively taken up the matter with the provincial revenue authorities for the exemption on sales tax. The industry's main contention is that life insurance is not a service, but in fact, in sum and substance, a contingent contract under which payment is made on occurrence of an event. specified in the terms of contract or policy and thus is a financial arrangement. Superior courts in foreign jurisdiction have held that insurance is not a service.

In this relation, the legal advisors have also opined that an insurance contract is essentially a financial transaction, which is unrelated to the sale of any identifiable consumer goods or service, and as such, in leading jurisdictions, it has been widely held that insurance is not a service and hence, does not fall within the scope of taxability under the provincial sales tax laws.

Subsequently, life insurance companies collectively filed Constitutional Petitions (CPs) before Hon'ble High Courts of Lahore (writ petition no. 55421/2019) and Sindh (C.P. No. D.7677 of 2019) against the levy of sales tax on life and health insurance in Punjab and levy of sales tax on life insurance in Sindh respectively that are pending adjudication. As far as Baluchistan Revenue Authority (BRA) is concerned, no notice or communication has been received by the Corporation in this respect and hence, no petition was filed before any court.

The Hon'ble LHC in its order dated October 03, 2019 has restrained Punjab Revenue Authority (PRA) from taking any coercive measures against applicants. The Corporation has filed another petition at Hon'ble LHC against impugned show cause notice no. PRA/LIFE/PREMIUM/SLCP/1592 issued by the PRA on October 02, 2019. The Hon'ble LHC, in its order dated December 15, 2021, has directed that no final order shall be passed in pursuance of the impugned show cause by PRA and shall not take any coercive measures. This and the connected petitions are then disposed of accordingly.

Hearing in the main petition related to PRA i.e. WP. 55421 of 2019 was fixed for 28 February 2022 when the legal counsel partly argued the matter. The case was then adjourned to come up after the Eid holidays.

The Hon'ble SHC, in its interim order dated December 02, 2019, directed that the request of the petitioners, seeking exemption in terms of Section 10 of the Sindh Sales Tax Act, 2011, shall be considered by the Sindh Revenue Board (SRB), in accordance with the law. Further, the Hon'ble SHC through its interim order dated December 08, 2020 impleaded that the Federal Government be also added as one of the respondents.

Sindh Revenue Board (SRB) vide notification No.3-4/13/2020 dated June 22, 2020, has exempted life insurance from levy of service tax up to June 30, 2020 subject to the condition that person providing insurance services commences e-depositing the amount of Sindh sales tax due on such services from July, 2020 onwards. The exemption to health insurance has been extended by the SRB up to June 30, 2022, through notification no. SRB-3-4/17/2021 dated June 30, 2021.

Through the Khyber Pakhtunkhwa Finance Act, 2021, the exemption in respect of the sales tax on services of life and health insurance in the province of Khyber Pakhtunkhwa (KP) has been withdrawn from July 01, 2021. As a consequence, life insurance is taxable at the rate of 15% and health insurance is taxable at a reduced rate of 1% without any input tax adjustment. This withdrawal of the exemption was intimated by Khyber Pakhtunkhwa Revenue Authority (KPRA) on July 29, 2021 vide letter no. F.No. 7(10)/KPRA/ADC(HQ)/2021/12114. In reply, the Corporation most respectfully requested KPRA to exempt the levy of sales tax on life and health insurance vide letter no. F&A/KPRA/ST/47 Dated: 9th August, 2021. Moreover, in October 05, 2021, the Corporation sent a letter to the Ministry of Finance, Government of KP, in which the Corporation requested to allow the permanent exemption from sales tax on services under Khyber Pakhtunkhwa Sales Tax on Services Act, 2013.

In view of the opinion of legal advisor the Corporation has calculated estimated aggregated amount of sales tax liability amounting to Rs. 3,882.37 million (December 31, 2020: Rs. 2,082.07 million), which is calculated based on risk premium and excluding the investment amount allocated to policies.

22.1.14 Additional Commissioner Inland Revenue, Audit Range B, Zone-III, LTU Karachi served notice u/s 122(9) of the Ordinance dated November 26, 2019 to Corporation in respect of tax year 2019. Vide above notice, ACIR confronted certain issues like deduction claimed on account of unrealized loss on investment, investment in value, investment related expenses, advances to employees at interest rate lower than benchmark rate and adjustment of tax liability against outstanding appeal effect of prior year.

Based on the reply filed by Corporation through tax consultant, ACIR passed amended order u/s 122(5A) of the Ordinance dated March 13, 2020 and raised demand of Rs. 164.68 million.

Since Corporation has pending refunds/appeal effects towards Inland Revenue Department, therefore Corporation through its authorized representative filed application for stay of demand. Further, being aggrieved from above amended order, Corporation also filed appeal before CIR-A. CIR(A) has passed order dated April 20, 2020 wherein issue related to deduction claimed on account of impairment in value of investment has been decided in favor of Corporation. However, issue of disallowance on account of real estate expenses has been decided against Corporation. Further, matters related to unrealized loss on financial assets, loans/advances to employees, adjustment of tax liability against prior year appeal effect has been remanded back to concerned ACIR for re-adjudication. Inland Revenue Department as well as Corporation filed appeals before ATIR against order of CIR(A) which are pending till to date. No date for the next hearing has been fixed till date.

22.1.15 Additional Commissioner Inland Revenue, Audit Range B, Zone-III, LTU Karachi served notice u/s 122(9) of the Ordinance dated April 29, 2020 to Corporation in respect of tax year 2018. Vide above notice, ACIR confronted certain issues like deduction claimed on account of unrealized loss on financial assets and investment property related expenses, advances to employees at interest rate lower than benchmark rate and difference between profit as per financial statements and as per tax return.

Based on the information/explanation submitted by Corporation to tax authorities against above notice, ACIR passed an amended assessment order u/s 122 (5A) whereby tax refundable position of is determined Rs. 1,007.84 million instead of Rs.1,176.06 million for tax year 2018.

Corporation has filed appeal before CIR(A) against above assessment order which is not yet fixed for hearing.

22.1.16 Additional Commissioner Inland Revenue, Audit Range B, Zone-III, LTU Karachi served notice u/s 122(9) of the Ordinance dated December 10, 2020 to Corporation in respect of tax year 2020. Vide above notice, ACIR confronted certain issues like deduction claimed on account of investment property related expenses, advances to employees at interest rate lower than benchmark rate, difference between profit as per financial statements and as per tax return, alleged short withholding of tax on commission and advertisement/sales promotion, etc. Based on the information/expalanation submitted by Corporation to tax authorities against above notice, ACIR passed an amended assessment order u/s 122 (5A) whereby tax demad of Rs. 458.25 million was raised. Out of aforesaid tax demand, recovery of Rs. 306.04 million was not enforced by Inland Revenue Department as Lahore High Court has granted stay to Field Worker's Federation of Pakistan. Balance tax demand amounting to Rs. 152.21 million has been adjusted against tax refund pertaining to tax year 2012. Corporation has filed appeal before CIR-A against amended assessment order which is pending adjudication.

#### 22.2 Commitments

The Corporation is committed in respect of capital expenditure contract aggregating to Rs. 627.5 million (2020: Rs. Rs. 100 million). There were no other commitments as at the reporting date.

2021	2020
(Rupee	s in '000)
546,000	446,000

Letter of Guarantee

		2021	2020
23	NET PREMIUM REVENUE	(Rupees	in '000)
	Gross Premium		
	Regular premium individual policies First year Second year renewal Subsequent year renewal	16,440,728 11,141,186 88,030,192	14,059,221 9,348,287 83,894,776
	Group policies with cash values Group policies without cash values Less: experience premium refund	46,037 55,295,480 (8,473,272)	45,312 21,813,492 (9,746,456)
	Total Gross Premium	162,480,351	119,414,632
	Less: Reinsurance Premium Ceded On individual life first year business On individual life second year business On individual life renewal business On group policies -Less: Reinsurance commission on risk premium	(97,763) (34,725) (186,524) (399,957) 27,304	(40,314) (28,012) (178,430) (149,962) 16,626 (380,092)
	NA Providence and a second	(691,665)	
	Net Premium revenue	161,788,686	119,034,540
24	INVESTMENT INCOME		
	Income from equity securities Fair value through profit or loss - Dividend income Income from government and debt securities	7,384,070	4,721,727
	Held to maturity - Return on government and debt securities	88,717,179 96,101,249	82,485,359 87,207,086
25	NET REALISED FAIR VALUE GAIN ON FINANCIAL ASSETS		
	Fair value through profit or loss Realised gain on equity securities	58,719	207,639
26	NET FAIR VALUE (LOSS) /GAIN ON FINANCIAL ASSETS AT FAIR VALUE THROUGH PROFIT OR LOSS		
	Net unrealised (loss) / gain on investments at fair value through profit and loss Reversal in value Reversal related to the appreciation on shares held by LICI Investment related expenses	(8,479,407) 1,385 5,520 (82,864) (8,555,366)	670,560 5,738 222 (61,765) 614,755
27	NET RENTAL INCOME		
	Rental income Less: Expenses of investment property	1,202,038 (789,653) 412,385	1,060,590 (501,072) 559,518

Net insurance benefit expense

98,037,891

64,688,426

29.1 There are various cases pertaining to policyholders in relation to individual and group insurance policies, claiming amount due as per policy amounting to Rs. 490.42 million (December 31, 2020: 581.14 million) but the Corporation is of the view that such claims are not valid based on the criteria provided in the policy issued. In total there are 410 cases out of which 22 cases are in the Supreme Court of Pakistan, 219 cases are pending in different High Courts of Pakistan and remaining in the lower courts.

29.2	Claim Development Accident years Estimate ofultimate claims cost: -	2017	2018	2019 (Rupees in '000) -	2020	2021
	At the end of accident year	3,151,939	3,183,132	3,983,390	5,568,549	8,592,766
	One year later	4,699,001	4,730,194	5,791,503	6,811,201	-
	Two years later	4,941,658	4,853,501	6,142,388	-	-
	Three years later	4,976,747	4,980,092	-	-	-
	Four years later	5,024,237	-	-	-	-
	Current estimate of cumulative claims	5,024,237	4,980,092	6,142,388	6,811,201	8,592,766
	Cumulative payments	(5,388,510)	(5,998,685)	(6,963,095)	(7,058,046)	(10,222,442)
		(364,273)	(1,018,593)	(820,707)	(246,845)	(1,629,676)
	Claim prior to 2017					6,425,055
	Liability recognized in the statement					
	offinancial position					4,795,379

### 30 **UNCLAIMED INSURANCE BENEFIT**

Circular 11 of 2014 dated May 19, 2014 issued by the Securities and Exchange Commission of Pakistan (SECP) has established requirement for all insurers to disclose age wise break up of unclaimed insurance benefits in accordance with format prescribed in the annexure to the said circular.

The unclaimed benefits are described in the circular as the amounts which have become payable in accordance with the terms and conditions of an insurance policy but have not been claimed by the policyholders or their beneficiaries. Such unclaimed amounts may fall into the following categories:

Description	Total Amount	1-6 Months	7-12 Months	13-24 Months	25-36 Months	Beyond 36 Months
			(Rupees in '	000)		
Unclaimed maturity benefits	10,221,898	6,951,195	1,121,769	1,228,717	920,217	-
Unclaimed death benefits	4,795,379	2,968,519	733,198	657,818	435,844	-
Unclaimed disability benefits	425,351	182,791	59,054	92,831	90,675	-
Claims not encashed	-	-	-	-	-	-
Other unclaimed benefits	39,021,796	10,491,422	10,191,834	11,232,988	7,105,552	
	54,464,424	20,593,927	12,105,855	13,212,354	8,552,288	-

			2021	2020
		Note	(Rupees	in '000)
32.1	Employee benefit cost			
	Salaries, allowances and other benefits		7,710,390	8,406,571
	Charges for post employment benefit		99,141 7,809,531	(2,106,637) 6,299,934
0.0	OTHER EVERYORS		7,009,001	0,299,934
33	OTHER EXPENSES		45.540	0.004
	Auditors' remuneration	33.1	15,548 63,900	9,301 56,677
	Revenue stamps Conference and meetings		43,206	34,105
	Insurance charges		148,082	174,831
	Office maintenance		91,185	88,393
	Entertainment		20,943	16,333
	Other expenses		47,454	48,777
33.1	Auditors' remuneration		430,318	428,417
55.1	Business within Pakistan			
	Annual audit and half yearly review fee			
	BDO Ebrahim & Co.		3,650	2,484
	Grant Thornton Anjum Rahman		4,652	2,961
			8,302	5,445
	Out of Pocket		007	0.50
	BDO Ebrahim & Co. Grant Thornton Anjum Rahman		825 825	650 900
	Grant Mornton Anjum Namman		1,650	1,550
	Business Outside Pakistan Audit fee		1,000	1,000
	Sajjad Haider and Co		5,596	2,306
	Out of pocket expenses		-	-
			5,596	2,306
34	INCOME TAX EXPENSE		15,548	9,301
	For the year			
	Current		829,221	745,133
	Deferred		1,878,937	974,627
			2,708,158	1,719,760
	For the prior year			
	Current		267	508
	Total income tax charge for the year		2,708,425	1,720,268
34.1	Relationship between tax expense and accounting profit			
	Profit before tax		9,333,897	5,926,610
	Tax at the applicable rate @ 29% (2020: 29%)		2,706,830	1,718,717
	Reconciliation:			
	Education cess for the year		1,328	1,043
	Recognition of prior year provision		267	1 720 269
	Tax expense for the year		2,708,425	1,720,268

			2021	2020 s in '000)	
35	Earning (after tax) per share - Rupees	Note	(паросс	, III (000)	
	Profit (after tax) for the year		6,625,472	4,206,342	
			Numbers in '000		
Weighted average number of ordinary shareoutstanding as at year end			46,255	43,016	
			(Rug	nees)	
	Earnings per share		143.24	97.78	

The Corporation has not issued any instrument which would dilute its basic earnings per share when exercised. Therefore, there is no dilutive effect on earnings per share.

# 36 REMUNERATION OF DIRECTORS AND EXECUTIVES

	Chairman		Direc	ctors	Executives		
	2021 2020 2		2021	2020	2021	2020	
			Rs in	'000			
Fees	-	-	-	-	-	-	
Managerial remuneration	18,000	-	6,053	3,807	411,001	329,254	
House rent allowance	-	-	4,996	1,715	212,518	146,422	
Utilities	-	-	2,942	1,408	161,352	113,924	
Special allowance	-	-	-	-	-	-	
Medical	-	-	-	-	-	-	
Car allowance	-	-	-	-	-	-	
Others	-	-	8,275	3,156	79,352	59,285	
Reimbursements	-	-	-	-	-	-	
Retirement benefits	-	-	-	-	-	-	
Staff provident fund	-	-	-	-	-	_	
	18,000	-	22,266	10,086	864,223	648,885	
Number of persons	1	-	3	3	284	239	

- 36.1 In addition to the above, Chairman, Directors and Executives are also entitled to the Corporation maintained vehicles and mobile phone facility.
- 36.2 Fee paid to Non-Executive Directors during the year amounted to Rs. 2.11 Million (2020: Rs. 2.96 Million).
- 36.3 Chariman has taken charge as an additional duty as appointed by the ministry.

# 37 TRANSACTIONS AND BALANCES WITH RELATED PARTIES

The Corporation has related party relationships with provident fund, pension fund scheme, gratuity fund, state owned profit oriented entities and its key management personnel.

Accrual of liability in respect of the funds are made annually. Remuneration to key management personnel are determined in accordance with the terms of their employment / appointment. Certain key management personnel are also provided with free use of the Corporation maintained vehicles and post retirement benefits in accordance with their entitlement under the terms of their employment.

The related parties also comprise subsidiaries, directors, key management personnel and employees' benefits funds. The Corporation in the normal course of business carries out transactions with various related parties. Amounts due from and to related parties, amounts due from chairman and executive directors are disclosed in the relevant notes.

# Terms and conditions of transactions with related parties

Transactions with related parties are made at arms length prices. There have been no guarantees provided or received for any related party receivables or payables.

Other material transactions and balances with related parties are given below:

No Profit oriented state-controlled entities common ownership	ote -	2021 (Rupees Aggr	2020 in '000) regate
Investment in shares - State Bank of Pakistan PIBs deposited with State Bank of Pakistan	=	3,221 485,000	3,221 485,000
Subsidiaries Rental income received - Alpha Insurance Company Limited			
(95.15% holding)		4,642	3,976
Staff retirement fund Contribution to provident fund Contribution to pension fund Contribution to funded gratuity	=	2,532 223,219 2,963	3,152 534,231 3,056
Expense charged for pension fund		1,339,421	1,056,614
Transactions with associated companies			
Dividend received during the year Pakistan Reinsurance Company Limited (24.41% of holding)	=	183,081	146,464
Transactions with related parties:			
Dividend received during the year Fauji Fertilizer Company Limited Sui Northern Gas Pipelines Company Limited Security Papers Limited Pak Data Communication Pak Cables Limited Balances with related parties - common directorship	= = = = = = = = = = = = = = = = = = = =	1,548,175 164,899 45,203 1,248 20,091	1,288,452 54,966 45,203 756
Investment in units: NIT Islamic Equity Fund	_	200,000	200,000
Balances with related parties Retirement benefit obligation		3,483,913	2,095,926

Balances with related parties - common directorship	2021	2020
	(Rupees	in '000)
Investment in shares:		
Fauji Fertilizer Company Limited	11,714,718	12,677,508
Sui Southern Gas Company Limited	536,536	838,591
Sui Northern Gas Pipelines Company Limited	919,311	1,220,801
Alpha Insurance Company Limited	298,918	298,918
Pakistan Cables Limited	394,707	337,448
Security Papers Limited	602,148	889,034
Shahtaj Sugar Mills Limited	40,272	48,417
Pak Data Communication Limited	48,958	99,106
Premier Insurance Company Limited	32,519	26,552
Pakistan Reinsurance Company Limited	1,640,401	2,015,350
Arabian Sea Country Club Limited	5,000	5,000
PICIC Insurance Limited	4,208	6,234
Nina Industries Limited	4,500	4,500
Mirpurkhas Sugar Mills Ltd.	42,096	28,942
State Life Abdullah Haroon Road Property (Private) Limited (Subsidiary		
Company) (100% holding)	26,182	26,182
State Life Lackie Road Property (Private) Limited (Subsidiary		
Company) (100% holding)	12,910	12,910

### 38 SEGMENTAL INFORMATION

### Revenue account by statutory fund 38.1

	Statutory Funds					Aggregate
For the year ended December 31, 2021	Pakistan Life Fund	Overseas Life Fund	Pension Fund	Accidental and Health Insurance Fund	Family Takaful	2021
			(Rs in	'000)		
Income						
Premium less reinsurances Rental income from investment property	127,270,554 412,385	2,145,712 -	46,037 -	32,136,624	189,759 -	161,788,686 412,385
Net investment income	102,001,332	3,848,299	43,134	2,701,818	11,550	108,606,133
Total net income	229,684,271	5,994,011	89,171	34,838,442	201,309	270,807,204
Insurance benefits and expenditure Insurance beneifits, including bonuses, net ofre insurance						
recoveries	69,185,780	2,452,456	22,713	26,376,942	-	98,037,891
Management expenses less recoveries	28,756,928	411,849	604	988,678	143,412	30,301,471
Total insurance benefits and expenditure	97,942,708	2,864,305	23,317	27,365,620	143,412	128,339,362
Excess/(Shortfall) of income over insurance benefits and expenditiures	131,741,563	3,129,706	65,854	7,472,822	57,897	142,467,842
Net change in insurance liabilities ( other than outstanding claims)	(123,438,728)	(2,083,246)	10,160	(1,041,924)	(84,270)	(126,638,008)
Surplus/(deficit) before tax	8,302,835	1,046,461	76,014	6,430,897	(26,373)	15,829,834
Movement in policyholders' liabilities	123,438,728	2,083,246	(10,160)	1,041,924	84,270	126,638,008
Transfers to and from shareholders' fund - Surplus appropriated to shareholders' fund - Capital returned to shareholders' fund	(2,372,183)	(35,901)	-	-	-	(2,408,084)
- Capital contributions from shareholders' fund	-	_	_	_	100,000	100,000
Net transfer to/from shareholders' fund	-	_	_	_	-	-
Balance of statutory fund at beginning of the year	1,099,097,119	23,294,315	436,128	5,284,382	39,664	1,128,151,608
Balance of statutory fund at end of the year	1,228,466,499	26,388,121	501,982	12,757,203	197,561	1,268,311,366

Revenue account by statutory fund	Statutory Funds Aggregate					
For the year ended December 31, 2020	Pakistan Life Fund	Overseas Life Fund	Pension Fund	Accidental and Health Insurance Fund	Family Takaful	2020
			(Rs in	'000)		
Income						
Premium less reinsurances	108,808,617	2,205,268	45,312	7,975,343	-	119,034,540
Rental income from investment property	559,518	-	-	-	-	559,518
Net investment income	101,194,724	1,745,990	45,780	1,607,865	11,170	104,605,529
Total net income	210,562,859	3,951,258	91,092	9,583,208	11,170	224,199,587
Insurance benefits and expenditure Insurance beneifits, including bonuses, net of reinsurance						
recoveries	56,084,643	2,301,149	20,717	6,281,917	-	64,688,426
Management expenses less recoveries	23,799,535	478,295	227	664,262	30,549	24,972,868
Total insurance benefits and expenditure	79,884,178	2,779,444	20,944	6,946,179	30,549	89,661,294
Excess/(Shortfall) of income over insurance benefits and expenditiures	130,678,681	1,171,814	70,148	2,637,029	(19,379)	134,538,293
Net change in insurance liabilities ( other than outstanding claims)	(122,724,172)	(977,049)	46,478	(23,483)	-	(123,678,226)
Surplus/(deficit) before tax	7,954,509	194,765	116,626	2,613,546	(19,379)	10,860,067
Movement in policyholders' liabilities	122,724,172	977,049	(46,478)	23,483	-	123,678,226
Transfers to and from shareholders' fund - Surplus appropriated to shareholders' fund - Capital returned to shareholders' fund - Capital contributions from shareholders' fund Net transfer to/from shareholders' fund	(2,125,598)	(12,417) (650,000)	- - -	- - -	- - -	(2,138,015) (650,000)
Balance of statutory fund at beginning of the year	970,544,036	22,784,918	365,980	2,647,353	59,043	996,401,330
Balance of statutory fund at end of the year	1,099,097,119	23,294,315	436,128	5,284,382	39,664	1,128,151,608

Segmental results by line of business		S	Statutory Funds		ı	Aggregate
Income	Pakistan Life Fund	Overseas Life Fund	Pension Fund	Accidental and Health Insurance Fund	Family Takaful	2021
Gross premium			(Rs in	'000)		
- First year	16,100,449	150,118	-	_	190,161	16,440,728
- Second year	10,974,249	166,937	_	-	-	11,141,186
- Subsequent year renewal	86,172,321	1,857,871	-	-	-	88,030,192
Group policies with cash value	-	-	46,037	-	-	46,037
Group policies without cash value	14,808,378	-	-	40,487,102	-	55,295,480
Less experience premium refund	(161,972)	-	-	(8,311,300)	-	(8,473,272)
Total gross premium	127,893,425	2,174,926	46,037	32,175,802	190,161	162,480,351
Less: reinsurance premium ceded						
On individual life first year business	(56,190)	(1,993)	-	(39,178)	(402)	(97,763)
On individual life second year business	(34,725)	-	-	-	-	(34,725)
On individual life renewal business	(144,350)	(42,174)	-	-	-	(186,524)
On group policies	(399,957)	- 44.050	-	-	-	(399,957)
Less : Reinsurance commission on risk premium	12,351	14,953		(00.470)	(400)	27,304
	(622,871)	(29,214)	-	(39,178)	(402)	(691,665)
Net Premium	127,270,554	2,145,712	46,037	32,136,624	189,759	161,788,686
Rental income from investment property	412,3850	-	-	-	-	412,385
Net investment income	102,001,332	3,848,299	43,134	2,701,818	11,550	108,606,133
Total net income	229,684,271	5,994,011	89,171	34,838,442	201,309	270,807,204
Insurance benefits and expenditures						
Claims, including bonuses, net of reinsurance recoveries						
	69,185,780	2,452,456	22,713	26,376,942	-	98,037,891
Management expenses less recoveries	28,756,928	411,849	604	988,678	143,412	30,301,471
Total insurance benefits and expenditures	97,942,708	2,864,305	23,317	27,365,620	143,412	128,339,362
Excess/(Shortfall) of income over insurance benefits	131,741,563	3,129,706	65,854	7,472,822	57,897	142,467,842
Add : Policyholder liabilities at the beginning of year	1,057,342,675	19,588,962	131,214	75,001	-	1,077,137,852
Less : Policyholder liabilities at the end of year	1,180,781,403	21,672,207	121,054	1,116,926	84,270	1,203,775,860
Surplus/(deficit) before tax	8,302,835	1,046,460	76,014	6,430,897	(26,373)	15,829,834

38.2

Segmental results by line of business		Aggregate				
Income	Pakistan Life Fund	Overseas Life Fund	Pension Fund	Accidental and Health Insurance Fund	Family Takaful	2020
Gross premium			Rs in	'000		
<ul> <li>First year</li> <li>Second year</li> <li>Subsequent year renewal</li> <li>Group policies with cash value</li> <li>Group policies without cash value</li> <li>Less experience premium refund</li> </ul>	13,837,942 9,157,923 82,069,311 - 4,333,980 (242,287)	221,279 190,364 1,825,465 - -	- - - 45,312 - -	- - - 17,479,512 (9,504,169)	- - - - -	14,059,221 9,348,287 83,894,776 45,312 21,813,492 (9,746,456)
Total gross premium	109,156,869	2,237,108	45,312	7,975,343	-	119,414,632
Less: reinsurance premium ceded On individual life first year business On individual life second year business On individual life renewal business On group policies Less: Reinsurance commission on risk premium	(37,252) (28,012) (135,079) (149,962) 2,053 (348,252)	(3,062) - (43,351) - 14,573 (31,840)	- - - -	- - - -	- - - - -	(40,314) (28,012) (178,430) (149,962) 16,626 (380,092)
Net Premium	108,808,617	2,205,268	45,312	7,975,343	-	119,034,540
Rental income from investment property	559,518	-	-	-	-	559,518
Net investment income	101,194,724	1,745,990	45,780	1,607,865	11,170	104,605,529
Total net income	210,562,859	3,951,258	91,092	9,583,208	11,170	224,199,587
Insurance benefits and expenditures						
Claims, including bonuses, net of reinsurance recoveries Management expenses less recoveries	56,084,643 23,799,535	2,301,149 478,295	20,717 227	6,281,917 664,262	- 30,549	64,688,426 24,972,868
Total insurance benefits and expenditures	79,884,178	2,779,444	20,944	6,946,179	30,549	89,661,294
Excess/shortfall of income over insurance benefits	130,678,681	1,171,814	70,148	2,637,029	(19,379)	134,538,293
Add : Policyholder liabilities at the beginning of year Less : Policyholder liabilities at the end of year	934,618,503 (1,057,342,675)	18,611,913 (19,588,962)	177,692 (131,214)	51,518 (75,001)	-	953,459,626 (1,077,137,852)
Surplus/(deficit) before tax	7,954,509	194,765	116,626	2,613,546	(19,379)	10,860,067

### 38.3 Segment Statement of financial position

Segment Statement of financial position	Statutory Funds	Shareholders Fund	2021	Statutory Funds	Shareholders Fund	2020
Assets			(R s in '	000)		
Property and equipment	881,186	-	881,186	850,816	-	850,816
Investment property	3,618,967	-	3,618,967	3,638,142	-	3,638,142
Investments in subsidiaries	323,618	-	323,618	323,618	-	323,618
Investments	1,007,180,734	4,448,747	1,011,629,481	922,804,838	4,144,794	926,949,632
Loans secured against life insurance policies	151,464,401	-	151,464,401	129,180,723	-	129,180,723
Insurance / reinsurance receivables	37,430,191	-	37,430,191	32,574,359	-	32,574,359
Other loans and receivables	55,165,237	1,056,552	56,221,789	47,693,932	2,231,378	49,925,310
Taxation - payments less provision	3,474,427	-	3,474,427	3,693,190	-	3,693,190
Prepayments	66,367	-	66,367	62,120	-	62,120
Cash & Bank	101,002,030	-	101,002,030	56,184,666	67	56,184,733
Total assets	1,360,607,158	5,505,299	1,366,112,457	1,197,006,404	6,376,239	1,203,382,643
Liabilities						
Insurance liabilities net of reinsurance recoveries	1,310,641,293	-	1,310,641,293	1,157,476,582	-	1,157,476,582
Retirement benefit obligations	3,483,912	-	3,483,912	2,095,926	-	2,095,926
Deferred capital grant	15,886	-	15,886	36,957	-	36,957
Premium received in advance	5,569,399	-	5,569,399	8,644,311	-	8,644,311
Insurance / reinsurance payables	521,942	-	521,942	566,647	-	566,647
Deferred tax	1,610,642	1,878,937	3,489,579	(2)	1,610,644	1,610,642
Other creditors and accruals	26,916,938	-	26,916,938	22,643,046	-	22,643,046
Total Liabilities	1,348,760,012	1,878,937	1,350,638,948	1,191,463,467	1,610,644	1,193,074,111

### 39 MOVEMENT IN INVESTMENTS

At beginning of previous year Additions Disposals (sale and redemptions) Amortization of premium Reversal during the year Unrealised fair value gain

Held to Maturity	Fair value through profit and loss	Total
	Rs in '000	
825,345,482	101,604,150	926,949,632
363,322,605	4,392,735	367,715,340
(280,995,025)	(53,221)	(281,048,246)
6,488,352	-	6,488,352
-	698	698
-	(8,476,296)	(8,476,296)
914,161,414	97,468,066	1,011,629,480

### 40 MANAGEMENT OF INSURANCE RISK AND FINANCIAL RISK

### 40.1 Insurance risk

### 40.1.1 Insurance contracts - classification

The Corporation maintains five statutory funds which are as follows:

- Pakistan Life Fund
- Overseas Life Fund
- Pension Fund
- Accidental and Health Insurance Fund
- Family Takaful Fund

Within the Pakistan Life Fund the business can be further classified as individual life conventional business, group insurance business and a small amount of annuity business.

Most of the new individual life conventional policies written by the Corporation contain a Discretionary Participation Feature (DPF).

The Overseas Life Fund entirely consists of individual life conventional business. Most of the new business written under the overseas life fund contains a DPF.

The Pension Fund consists of funds administered under Group Pension Deposit Administration contracts.

The Accident and Health Insurance Fund consists of Group Health and Accident Insurance Contracts.

Family Takaful Fund is consist of individual family takaful business.

Considering all the five statutory funds together, the bulk of Corporation business consists of individual life conventional policies. Most of the remaining business consists of group life insurance business. Group Health is a relatively new venture of the Corporation which started in 2012 and has yet to register any significant growth. The Corporation also offers some supplementary benefits attached in the form of riders to the individual life policies and the group life contracts. Each of these classes of business are described in greater detail below.

### 40.1.2 Contract details and measurement

The insurance contracts offered by the Corporation are described below:

# 40.1.2.1 Individual life policies

# Individual life conventional products

These are long term contracts with either level or single premiums. These plans generally provide death benefit on death during the tenure of the policy and a survival benefit either on the happening of certain contingencies or on the maturity of the policy. The premiums are payable only in the life time of the policyholder. In case of term insurance products there is no survival benefit.

# Universal life policies

Under these plans a certain amount is set aside from the premium for expenses and meeting the mortality cost and the remainder of the premium is invested to earn some investment return. Investment return is allocated to these products on an annual basis keeping in view the investment earnings of the Pakistan Life Fund.

# Term insurance policies

A few products of the Corporation are term insurance plans providing benefits only in case of death. Under these policies no benefit is due if the policy holder survives the duration of the policy. The Corporation sells both level term insurances and decreasing term insurances also known as mortgage protection plans.

# **Annuities**

The Corporation also has a small number of individual and group life-annuities on its books. Under these contracts a periodic income benefit is payable to the insured life for as long as annuitant is alive. Besides, the Corporation offers annuity-certain plans under which periodic income benefit is payable for a stipulated period and is not dependent on the life of the policyholder.

# Supplementary riders

The Corporation offers various types of supplementary riders. Some of these riders offer additional life coverage, in some cases they offer accidental death and disability benefits. The benefits can take various forms such as lump sum payment or an income benefit or waiver of premiums due under the host policy contract.

# Insured event

Under the individual life insurance policies in most cases the insured event is either death or survival until the maturity date of the policy, except in case of term insurance where there is no maturity benefit. Under the annuity policies the Corporation is exposed to the risk of longevity. In this case the insured event is survival of the life insured for a long duration, exceeding the period normally expected under standard mortality tables.

In case of supplementary rider the insured event is either death or just accidental death or disability whether accidental or natural or both.

# **Distribution channel**

The individual life business of the Corporation is sold through its dedicated sales force which is present all over the country. This field force is organised under a two tier system consisting of sales representatives and sales managers. Each sales sector headed by a sector head is further grouped over 1243 area offices, more than 166 sector offices, 33 zones and 7 regional offices in addition to one zone for the Gulf Region. The Gulf zone has its own marketing team of sector heads, area managers and sales force.

The individual life policy holders of the Corporation come from all strata of society, with greater representation of the rural areas due to wider outreach of its field force. New policyholders have an average age of around 34 years.

# 40.1.2.2 Group life policies

# Basic coverage

The group life policies are generally one year renewable term insurance contracts. In most cases they provide group coverage to the employees of an employer. Some times the coverage is tied up with loans extended by the employer for house building or purchase of motor vehicles or other household items. In some cases group policies are issued to lending agencies such as banks to provide group coverage to their borrowers. There are also a small number of group endowment policies which provide benefits identical to individual life policies but under the umbrella of a group contract.

# Supplementary coverage

In many cases the group policies also provide supplementary coverage which may include accidental or natural disability benefits and additional accidental death benefit. These riders also take the form of one year renewable term insurance policies.

# Insured event

Under the group life insurance policies in most cases the insured event is death due to any cause. In case of supplementary coverage the insured event can include accidental death or disability or natural disability.

# **Distribution channel**

The group insurance business is sold through four group and pension zones of the Corporation. Each zone has its own marketing force consisting of sector heads who are full time salaried employees of the Corporation, however, some of the group business is also procured through individual life field force of the Corporation.

Most of the lives covered under the group insurance consist of industrial and office workers, civil servants and employees of Corporations, banks, other financial institutions, armed forces etc.

# 40.1.2.3 Pension business

The pension portfolio of the Corporation consists of group deposit administration pension contracts. These are long-term contracts providing pension benefits to the employees of the policyholder. Under these contracts, the Corporation does not retain any insurance risk apart from a nominal investment return guarantee. The services offered by the Corporation include benefit administration, funding advice and investment of the funds.

These contracts do not transfer any significant insurance risk from the policyholders to the Corporation. These are therefore by nature similar to investment contracts.

The distribution channel employed for the pension business is the same as for the group insurance business.

The target market for this business is also similar to the target market for group insurance business.

# 40.1.2.4 Group Health Business

In 2012, the Corporation entered the Health Insurance Market by signing an agreement with the Benazir Income Support Programme (BISP) authorities for providing Health Insurance to the beneficiaries enrolled under BISP Waseela-e-Sehat Programme. This contract terminated on June 30, 2015. However, settlement of the Equalisation Reserve Fund (ERF) balance is still pending. Consequently, a provision for this has been kept in the Actuarial Reserves.

In the year 2015, the Corporation entered into two other agreements, namely Prime Minister's National Health Insurance Scheme (PMNHIS) and KPK Micro Health Insurance Scheme. However, no health cards were issued under either scheme in 2015. Therefore, no specific liability was kept for these contracts.

# Insured event

The PMNHIS and the KPK schemes are aimed at providing the underprivileged sector of the society the access to health care to cope with a variety of health shocks. The schemes provide in-patient health insurance facilities to enrolled families, subject to Rupee limits prescribed under the respective agreements.

### 40.1.3 Reserving method

# 40.1.3.1 Individual life policies

The Corporation values its individual life policy liabilities by a modified net level premium method. Under this method the Corporation's future obligations in respect of guaranteed sums assured and declared bonuses are discounted using a conservative interest basis. The policy liabilities are calculated by deducting from this amount the discounted value of future net premiums receivable under the valued policies, using a conservative basis for calculating the net premiums.

# 40.1.3.2 Universal life policies

For universal life policies the amount of reserve is equal to the actual accumulated value of the portion of premiums invested in the Pakistan Life Fund after accounting for the investment return allocated to these policies.

# 40.1.3.3 Group life policies

Group life business consists of short duration one year renewable term insurance policies. Besides, it contains a two year life insurance scheme for emigrants. It is the Corporation's policy to record only the earned premium in the revenue account. The Corporation holds reserve for claims incurred but not reported up to the valuation date and provision for experience refunds where applicable.

The Corporation also holds a premium deficiency reserve for this block of business. This reserve is calculated on the basis of the unearned premium reserve. The amount of this reserve reflects the view of the Appointed Actuary regarding the eventual loss ratio expected under group insurance contracts.

# 40.1.3.4 Supplementary riders

For the supplementary riders attached to individual life policies the Corporation holds a reserve equal to one full year's premium due under these policies. On the other hand, the supplementary riders attached to the group life policies are valued in the same way as the group life policies themselves.

# 40.1.3.5 Pension plans

The Corporation holds a reserve equal to the market value of the assets backing the pension business statutory fund. Classification of the Government bonds held by this statutory fund as Held to Maturity means that they are valued on an IRR basis, which is currently less than their market value.

### 40.1.4 Reserves for outstanding claims

The Corporation holds a reserve for all claims which have been reported but are still outstanding at the reporting date. Another estimated reserve is kept within the actuarial liability for claims which have been incurred but have not yet been reported. The pattern of time lag in reporting of claims observed in previous years is used as a means of estimating as accurately as possible the liability expected to arise from the incurred but not reported claims using the chain ladder method of estimation.

### 40.1.5 Liability adequacy test

The adequacy of liability held by the Corporation has been tested using an alternative reserving method based upon realistic estimates of future mortality, expenses, lapses and investment return. Based on the results of this test the Appointed Actuary considers that the liability being kept by the Corporation is adequate.

### 40.1.6 Reinsurance contracts held

The Corporation reinsures its Pakistan business under a surplus treaty arrangement. Under this arrangement any insurance risk on a particular life which exceeds the retention is automatically ceded to the reinsurer. The retention level is fixed by the Corporation at a level which it considers optimum and safe.

There is a similar surplus treaty arrangement for reinsurance of the Corporation's Gulf business. The retention level of the Gulf business is fixed by the Corporation which it deems to be safe for that business.

Under both these treaties the re-insurer is not under an obligation to reinsure certain high sum assured cases which exceed the obligatory limit of the reinsurer as specified in the respective treaty. Such cases are reinsured by the Corporation on a facultative basis.

The reinsurers of the Corporation are highly rated companies with a sound credit record.

Primarily, reinsurance assets are amounts due from reinsurers with respect to recoveries under claims and profit commission. Reinsurance recoveries are measured according to the terms and conditions of the reinsurance contracts.

Reinsurance liabilities consist of amounts due to reinsurers on account of reinsurance premiums due which are measured according to the terms of the arrangements.

The Corporation assesses impairment on its reinsurance assets on a regular basis to identify any losses in recoveries. As of now, the Corporation's all reinsurance assets are due from re-insurers with a credit rating of "A or above". The reinsurers maintain a sound credit history and hence no impairment provision is required.

### 40.1.7 Accounting estimates and judgments and process used for deciding assumptions

# 40.1.7.1 Mortality and disability

Due to nature of its business the Corporation is exposed to the risk of mortality. The reserving basis utilizes a conservative estimate of mortality. The Corporation carries out a continuous mortality investigation of its individual life and group life business to assess the actual level of mortality experienced by it. The result of this study utilized to ascertain the safety margin built into its reserving basis and the mortality level to be utilized for testing the adequacy of its liability.

The Corporation also has a small exposure to disability risk covered by some of its supplementary contracts. The Corporation constantly monitors its disability experience and an investigation is carried out whenever it assesses that there is an adequate data for arriving at credible results.

# 40.1.7.2 Investment income

Due to the long term nature of its individual life policies the Corporation is exposed to the risk of adverse fluctuations in interest rates. In particular a long term declining trend in the interest rates can produce a financial strain for the Corporation. To some extent this risk is mitigated by the Corporation's policy to match the duration of its assets with the duration of its liabilities, whenever this is possible. The reserving basis employed by the Corporation for valuing its liabilities contains adequate safeguards to counter any residual interest rate risk.

The past trend in returns available on Government bonds and the relationship of these returns to other financial variables such as inflation rate and short term interest rates is constantly analysed to form an opinion regarding the investment returns expected to be earned in the future on a medium term and long term basis. These estimates are utilized in testing the adequacy of liabilities on a realistic basis.

# 40.1.7.3 Expenses

The Corporation is also exposed to the risk of management expenses being beyond the permissible limits or increase in expenses at a pace faster than expected. The Corporation carries out an annual expense analysis to keep track of its expenses. The result of this study is utilized in the estimation of liability under realistic assumptions to ensure the adequacy of the reserves being held.

### Frequency and severity of claims 40.1.8

# 40.1.8.1 Frequency

Since the Corporation covers a large number of lives from diverse backgrounds, which are geographically spread all over the country, the frequency of claims is normally expected to remain relatively stable over time due to the law of large numbers. However, the frequency can be affected in case there is a variation in the mortality rates experienced by the group of lives insured by the Corporation. An unusual catastrophic event such as a disease epidemic, flash floods or a major earthquake can produce a sudden spike in the frequency.

# 40.1.8.2 Severity

To some extent the Corporation is protected from isolated large claims because the liability for any claim exceeding its retention level is automatically passed on to the reinsurer under the existing treaty arrangements. However, there is also the risk of a large number of small claims occurring due to a catastrophic event. Exposure to catastrophic events is also dependent upon the concentration of risk.

The Corporation is represented by 33 zones which are spread out all over the country. However, as the population of the country is concentrated more in the Punjab and Sindh provinces, the business distribution of the Corporation naturally reflects the same pattern. Nearly 87 % of the Corporation's business emanates from these two provinces.

In addition, there is also some concentration of risk due to the nature of group business. These policies are typically issued to an employer for coverage of all the persons in their employment. Normally, the employees of an employer are distributed over one or more establishments maintained by the employer's business. This produces local concentration of risk wherever such establishments happen to exist. Furthermore, a large number of such establishments can exist in a small geographical area such as an industrial zone or the business district of a major city.

### 40.1.9 Sources of uncertainty in estimation of future benefit payments and premium receipts

There are many theoretical reasons giving rise to uncertainty in estimation of future benefit payments and premium receipts.

Generally, mortality rates for a large segment of the population are quite stable from year to year but mortality is dependent upon a number of factors. Unhygienic living conditions, inadequate health care facilities, prevalence of general stress in society or emergence of epidemic disease are some socio-economic reasons which may give rise to an adverse trend in mortality rates.

Life insurance also serves as a channel for savings. However, in times of economic recession the savings rate can fall. This can reflect upon the Corporation in the form of lower new business growth and higher lapse rates of existing policies.

# 40.1.10 Management of insurance risk

The insurance law has laid down some minimum criteria for insurance risk management, which is mandatory for all insurers. This includes guidance regarding minimum capital requirement for insurers, requirement to submit a financial condition report on an annual basis, minimum reserving basis for the financial condition report, minimum solvency requirements and requirement to match the currency of assets and liabilities. Also the law lays down certain restrictions on the assets that may be counted as admissible assets, prescribes guidelines for valuation of assets and liabilities, prescribes reinsurance arrangements and prescribes guidelines for investment of funds.

The Corporation's strategy for management of insurance risk meets the minimum standards laid down by the law in addition to certain other practices which are specified by the Corporation.

# 40.1.10.1Financial risk

# Interest risk

The Corporation values its liabilities at the rate of 3.75% per annum, which is a requirement prescribed by the SECP. However, the actual return earned by the Corporation is much more than this. This large gap between the valuation discount rate and the market rate ensures that there is an adequate margin for the Corporation to absorb any impact of adverse fluctuation in the interest rates.

As a further security mechanism all the guaranteed liabilities of the Corporation are fully backed by the combined value of cash in hand, Government bonds and policy loans. The first two of these asset classes are by definition risk free. Also the policy loans are fully backed by the cash values of the underlying policies. Hence this asset class also does not carry any default risk.

The practice of valuing the assets Held to Maturity by the IRR method precludes any possibility of sudden changes in the investment return for which credit is taken in the accounts. This stability in the returns add another layer of security against interest risk.

# b) Expense risk

Expense risk is the risk that the actual expenses of the Corporation will exceed the expense margins built in the premium rates. To cover this risk, a specific provision is kept in the actuarial reserves.

# Mortality risk

The mortality used in the reserving basis is the mortality prescribed by the SECP, which is the SLIC 2001-2005 table. Due to advancement in health care technology the current mortality levels are lower than the mortality rates of this table. Hence, the reserving basis has adequate margins for absorbing the impact of adverse fluctuation in mortality.

### Surrenders risk d)

The reserving basis used by the Corporation does not assume any surrenders. However, the Corporation ensures that the reserves kept by it for each policy are more than its surrender value. This ensures that the Corporation does not suffer any adverse impact in case any policies are surrendered.

# Inflation risk

To a certain extent some inflation risk is already built into the reserving basis, since the average premium size and the average sum assured per policy tends to increase in line with inflation. Also at each actuarial valuation date the Appointed Actuary reviews the special provisions required to be kept as described under the heading Expense risk, keeping in view the expense level of the Corporation on the valuation date. This provides a mechanism of adjusting for any unanticipated movements in the inflation rate.

### f) Catastrophe risk

The business of the Corporation is spread all over the country. However the insurance penetration rate in the country is still very low. This means that for any localized segment of the population only a small proportion of the people would be covered under life insurance. The proportion covered by the Corporation's policies is expected to be even smaller. As a result any localized catastrophic event is not expected to have any significant impact on the Corporation.

The situation is a bit different on the group insurance side where there is a higher concentration of risk because by its very nature this business often covers a large number of persons located within a restricted geographical area, such as a building or a factory premises.

This risk is mitigated to an extent due to the presence of reinsurance cover for the individual and group policies. In addition the premium rates of the Corporation are designed to adequately cater for this risk. Premium deficiency reserve held by the Corporation for its group business provides an extra layer of security against this risk.

# Currency risk

The Corporation deals in only one currency within Pakistan. Hence, this risk is non-existent for the Pakistan Life Fund.

In case of the Gulf business the Corporation writes business in UAE Dirhams and US Dollars. The exchange rate parity between these two currencies is relatively stable. Also, there is a high degree of matching between the assets and liabilities in these two currencies.

The effect of fluctuation of currency risk upto 10% on the net assets to the revenue account will be as follows:

	UAE Dirhams	US Dollars
December 31, 2021		
10% increase	766,319	1,894,072
10% decrease	(766,319)	(1,894,072)
December 31, 2020		
10% increase	662,531	1,664,787
10% decrease	(662,531)	(1,664,787)

# 40.1.10.2 Credit risk and asset risk

Management of credit risk and asset risk deals with risks emanating from the assets side of the statement of financial position. Management of this risk has already been adequately explained under the heading "Financial risk management objectives and policies". Hence, no further explanation is deemed to be necessary.

# 40.1.10.3 Operational risk or pricing risk

The Corporation utilizes industry recognized underwriting practices to ensure that only standard risks are written on standard rates. Any sub standard risks identified during the underwriting process are charged suitable extra premiums. This ensures fair and equitable treatment between various risk categories and helps in keeping its standard rates competitive by the insurance industry standards.

This practice also protects the Corporation against the risk of large number of sub-standard impaired lives accumulating on its policy portfolio, since extra premium automatically charged to commensurates with such risk.

For lives which are otherwise uninsurable, the Corporation offers a special product line known as the non-declinature scheme. Individuals who are unable to obtain insurance cover due to their poor state of health can choose to obtain cover under this scheme, which by passes normal underwriting in return for a suitable extra premium and waiting period.

# 40.1.11 Sensitivity analysis

Mortality rates and the discounting factor are the two most significant variables which can have an impact on the policyholder liabilities. The Corporation has tested the sensitivity of its liabilities to both these variables which is as follows:

<i>Variable</i>	Quantum of Change	% change in liability
Increase in mortality	10%	0.10%
Decrease in mortality	10%	-0.10%
Increase in discount rate	0.5% addition in rate	-3.94%
Decrease in discount rate	0.5% reduction in rate	4.15%

According to the Life Insurance (Nationalization) Order, 1972, any increase or decrease in the actuarial surplus is shared by the policyholders and the Government as the sole shareholder in the ratio of 97.5% and 2.5% respectively.

# 40.2 Financial risk

The Corporation is exposed to variety of financial risks: market risk (comprising interest rate risk, currency risk, and other price risk), credit risk and liquidity risk in relation to the financial statements on its statement of financial position. The Corporation's risk management program is geared to ensure the survival of the Corporation as a going concern in the face of all sources of significant identifiable financial risks. It focuses on the unpredictability of financial markets and seeks to minimize potential adverse effects on the Corporation's financial performance.

The Board of Directors has the overall responsibility for establishment and oversight of the Corporation's risk management framework and is responsible for developing risk management policies and its monitoring.

### 40.2.1 Interest rate risk

			rest / Markup bear	dona	2021	reet / Non-markun	haaring	
		Maturity upto	Maturity after		Maturity upto	rest / Non-markup Maturity after		T
		one year	year	Sub total	one year	year	Sub total	Total
Financial Assets	Note				(Rupeesin '000) -			
Investments								
Equity securities Government securities	7 9	- 124,015,575	- 786,054,244	910,069,819	88,913,774 -	-	88,913,774 -	88,913,77 910,069,81
Debt securities	10	124,010,070	4,091,596	4,091,596	-	-	-	4,091,59
Mutual funds	8			· · ·	8,554,292	-	8,554,292	8,554,2
Loans secured against life insurance			151 464 401	151 464 401		<u>-</u>		151 464 4
policies Insurance / reinsurance receivables	11	-	151,464,401 -	151,464,401 -	37,056,058	374,133	37,430,191	151,464,4 37,430,1
Loans and other receivables	12	-	-	-	54,754,050	-	54,754,050	54,754,0
Cash & bank	14	62,360,355	8,107,351	70,467,706	30,534,324	-	30,534,324	101,002,0
As at December 31, 2021		186,375,930	949,717,592	1,136,093,522	219,812,498	374,133	220,186,631	1,356,280,1
Financial Liabilities								
Insurance liabilities	17	-	-	-	54,464,424	1,256,176,869	1,310,641,293	1,310,641,29
Premium received in advance	00	-	-	-	5,569,399	-	5,569,399	5,569,39
Insurance / reinsurance payables Other creditors and accruals	20 21	-	-	-	521,942 25,384,289	-	521,942 25,384,289	521,9 25,384,2
As at December 31, 2021	-1	-	-	-	85,940,054	1,256,176,869	1,342,116,923	1,342,116,9
Off Balance Sheet Financial Instrument								
As at December 31, 2021		186,375,930	949,717,592	1,136,093,522	133,872,444	(1,255,802,736)	(1,121,930,292)	14,163,23
					2020			
		Inte	rest / Markup bea	ring	Non-inte	rest / Non-markup	bearing	
		Maturity upto one year	Maturity after year	Sub total	Maturity upto one year	Maturity after year	Sub total	Total
F1 114 1	Note				-(Rupe es in '000) -			
Financial Assets								
Investments	7				02 01 0 024		02 010 024	02 010 0
Equity securities Government securities	7 9	201,152,699	620,538,439	821,691,138	92,918,024 -	-	92,918,024 -	92,918,0 821,691,1
Debt securities	10	-	3,654,344	3,654,344	-	-	-	3,654,3
Mutual funds	8	-		-	8,686,126	-	8,686,126	8,686,1
Loans secured against life insurance policies		14,617,187	114,563,536	129,180,723	_	_	_	129,180,7
Insurance / reinsurance receivables	11	14,017,107	114,000,000	123,100,120	32,151,774	422.585	32.574.359	32,574,3
Loans and other receivables	12	-	-	-	48,896,996	422,303	48,896,996	32,374,3 48,896,9
Cash & bank	14	31,042,831	10,245,891	41,288,722	14,896,011	-	14,896,011	56,184,7
As at December 31, 2020		246,812,717	749,002,210	995,814,927	197,548,931	422,585	197,971,516	1,193,786,4
			. /		2020	. / 11		
		Inte	rest / Markup bea	ring	Non-inte	rest / Non-markup	bearing	
		Maturity upto one year	Maturity after year	Sub total	Maturity upto one year	Maturity after year	Sub total	Total
	Note				-(Rupe es in '000) -			
Financial Liabilities								
Insurance liabilities	17	-	-	-	34,878,925	1,122,597,657	1,157,476,582	1,157,476,5
Premium received in advance	20	-	-	-	8,644,311	- FCC CA7	8,644,311	8,644,3
Insurance / reinsurance payables Other creditors and accruals	20 21	-	-	-	21,489,457	566,647 -	566,647 21,489,457	566,64 21,489,4
As at December 31, 2020				-	65,012,693	1,123,164,304	1,188,176,997	1,188,176,9
Off Balance Sheet Financial Instrument								
		246,812,717	749,002,210	995,814,927	132,536,238	(1,122,741,719)	(990,205,481)	

### 40.2.2 Market risk

"Market risk is the risk of adverse financial impact as a consequence of market movements of prices of financial instruments and securities. Such price movements can arise due to variation of market interest rates, currency exchange rates, industry profitability and other economic factors.

The Corporation's investments are primarily in long term Government bonds. In addition, the Corporation also has a significant exposure to the equity market and invests some funds in corporate term finance certificates. Funds awaiting long term investment are kept in short duration fixed deposits with banks.

### 40.2.3 Interest rate risk

Interest rate risk is the risk that the value of future cash flows of a financial instrument will fluctuate because of changes in market interest rates. The Corporation is exposed to interest rate risk since it issues insurance policies which are long term in nature. These policies are essentially backed by long term Government bonds and cash at bank.

It is the policy of the Corporation to match the average duration of its investments in Government bonds with the average duration of its policyholders liabilities as much as possible but this is not always possible due to market limitations. This is because sufficient quantities of the Government bonds of longer duration are not available in the market. As a result some mismatch in the average duration of the Corporation's liabilities and assets is possible.

Interest rate risk exposures from options and guarantees embedded in insurance liabilities

The Corporation's deposit administration pension contracts have certain guarantees that transfer interest rate risk to the Corporation. These guarantees include a minimum guaranteed investment return of 0.375% per month on the pension funds being managed by the Corporation. The pension liabilities of the Corporation are a very insignificant proportion of overall liabilities of the Corporation and historically investment return earned on the assets backing these liabilities has never been below the amount of the guaranteed return.

### 40.2.4 Currency risk

Currency risk is the risk that the fair value or future cash flows of financial instruments will fluctuate because of changes in foreign exchange rates. This risk arises if there is a currency mismatch between the assets and liabilities.

All assets and liabilities of the Corporation within Pakistan are in Pakistan rupees. This business is therefore not exposed to any currency risk.

The Corporation's Overseas Life Fund undertakes business in US Dollars and UAE Dirhams. It is policy of the Corporation to ensure the maximum possible currency matching between its assets and liabilities in each currency. Historically, UAE Dirham has remained pegged to US Dollar, hence any inadvertent mismatch between these two currencies is not expected to entail any significant currency risk.

Carrying amounts of the Corporation's foreign currency denominated assets, liabilities and reserves are as follows:

	2021		2020	
	UAE Dirhams US Dollars		UAE Dirhams	US Dollars
	('000)		('000)	
Assets Liabilities Reserves	214,359 59,547 154,812	140,378 34,623 105,755	213,293 61,037 152,256	129,824 25,667 104,157

### 40.2.5 Other price risk

Other price risk is the risk that equity prices can fluctuate due to speculative investment activity, variations in the profit outlook of industries, interest rates prevailing in the market and general market sentiment, whether those changes are caused by factors specific to the individual financial instrument or its issuer, or factors affecting all similar financial instruments traded in the market.

The Corporation's investment in listed securities are exposed to market price risk arising from uncertainties about the future value of investment securities. The Corporation limits market risk by maintaining a diversified portfolio and by continuous monitoring of developments in equity. In addition, the Corporation actively monitors the key factors that affect stock market.

### 40.2.6 Credit risk

Credit risk refers to the risk that a counterparty will default on its contractual obligation resulting in financial loss to the Corporation. The key areas of exposure to credit risk for the Corporation are in relation to its investment portfolio, reinsurance program and to a lesser extent amounts due from policyholders and intermediaries.

The Corporation has adopted a policy of only dealing with creditworthy counterparties and obtaining sufficient collateral where appropriate, as a means of mitigating the risk of financial loss from defaults. The Corporation only transacts with entities that are rated the equivalent to investment grade and above.

This information is supplied by independent rating agencies where available and if not available the Corporation uses other publicly available financial information and its own trading records to rate its major policyholders and reinsurers. The Corporation's exposure and credit ratings of its counterparties are continuously monitored and the aggregate value of transactions concluded is spread amongst approved counterparties.

Receivables consist of a large number of policyholders, spread across diverse industries and geographical areas. The Corporation extends policy loans to its policyholders. These loans are entirely backed by the cash values of their policies.

The Corporation does not have any significant credit risk exposure to any single counterparty or any group of counterparties. Concentration of credit did not exceed 5% of gross monetary assets at any time during the year. The credit risk on liquid funds is limited because the counterparties are banks with high credit-ratings. The Corporation does not invest in derivative financial instruments.

The carrying amount of financial assets represents the maximum credit exposure, as specified below:

	2021	2020
Note	(Rupees	s in '000)
	(-10-10-10-10-10-10-10-10-10-10-10-10-10-	
Bank deposits	100,959,277	55,981,895
Loans	152,499,875	130,209,037
Investments	1,011,629,481	926,949,632
Insurance / reinsurance receivables 11	37,430,191	32,574,359
Other receivables	54,208,050	47,986,435
Total	1,356,726,874	1,193,701,358
The age analysis of insurance/reinsurance receivable:		
Up to 1 year	37,056,058	32,151,773

Subsequent years premium falling due under the policy are recognized if received before expiry of the grace period, or if advanced by the corporation under the Automatic Non-forfeiture provisions. However, premiums due in the month of December but not received are recognized if the grace period is to expire after the next 1st January. Hence the age of outstanding premium is always less than one year.

The credit quality of the Corporation's bank balances can be assessed with reference to external credit ratings as follows:

Bank name	Long	Short	Rating	2021	2020
Dank name	term	term	Agency	(Rupees	s in '000)
Allied Bank Limited	AAA	A1+	PACRA	1,395	1,382
AL Habib bank Limited	AAA	A1+	JCR-VIS	1,500,298	1,302
Bank Al Falah Limited	AA+	A1+	PACRA	4,239,881	1,783,772
Dubai Islamic Bank	AA	AA+	JCR-VIS	69,123	100,925
First Women Bank Limited	A-	A2	PACRA	6,993	6,502
Habib Bank Limited	AAA	A1+	JCR-VIS	65,166,027	16,233,469
MCB Bank Limited	AAA	A1+	PACRA	1,500,335	-
National Bank of Pakistan	AAA	A1+	PACRA	71,839	80,246
Barclays Banks	-	-	-	23,249	20,845
NIB Bank Limited	AAA	A1+	PACRA	16,267	11,689
The Bank of Punjab	AA	A1+	PACRA	1,513,565	25
Faysal Bank Limited	AA+	A1+	JCR-VIS	1,556,651	_
Samba Bank Limited	AA	A-1	PACRA	8,999	5,404
Silk Bank Limited	A-	A-2	JCR-VIS	5,492	9,928
Sindh Bank Limited	A+	A1+	JCR-VIS	1	1
Soneri Bank Limited	AA	A1+	PACRA	1,513,248	54,789
Standard Chartered Bank Limited	AAA	A1+	PACRA	-	150
Summit Bank Limited	BBB-	A-3	JCR-VIS	17,347	47,951
United Bank Limited	AAA	A1+	JCR-VIS	21,965,211	32,856,045
Habib Metropolitan Bank	AA+	A1+	PACRA	10,796	2
Julius Bar Bank	-	-	-	73,341	3,418,774
Al Ahli Bank Kuwait	-	-	-	43,365	1,255,654
Emirates NBD	-	-	-	-	358
Bank of Singapore	-	-	-	1,655,854	93,985
				100,959,277	55,981,895

The credit quality of amount due from other insurers and reinsurers can be assessed with reference to external credit ratings as follows:

	2021	2020
	(Rupees	in '000)
Amount due from other insurers / reinsurers		
A or above	374,133	422,586

### 40.2.7 Liquidity risk

Liquidity risk is the risk that the Corporation cannot meet its obligations associated with financial liabilities as they fall due.

The Corporation has adopted an appropriate liquidity risk management framework for the management of the Corporation's liquidity requirements. The Corporation manages liquidity risk by maintaining banking facilities by continuously monitoring forecast and actual cash flows and matching the maturity profiles of assets and liabilities. The Corporation is exposed to liquidity risk arising from clients on its insurance and investment contracts. The Corporation maintains adequate liquid reserves to meet any eventuality arising from a catastrophe.

Liquidity management ensures that the Corporation has sufficient access to funds necessary to cover insurance claims, surrenders, withdrawals and maturing liabilities. In practice, most of the Corporation's assets are marketable securities which could be converted into cash when required.

40.2.8 The fair values of all major financial assets are estimated to be not significantly different from their carrying values except for the following:

	2021		
	Carrying	Fair	
	value	value	
	(Rupees i	n '000)	
Government securities	910,069,819	847,081,346	
	202	20	
	Carrying	Fair	
	value	value	
	(Rupees i	n '000)	
Government securities	821,691,138	842,952,048	

### 41 CAPITAL RISK MANAGEMENT

The Corporation manages its capital to ensure that it remains financially solvent while maintaining adequate financial strength to sustain business growth. It also complies with the minimum capital requirements of the SECP. The capital structure of the Corporation consists of equity attributable to the Government which is the sole shareholder of the Corporation and accumulated surplus.

There were no changes made to the objectives, policies and processes for managing capital.

Further details are given in the table below:

Accumulated surplus Ledger account C & D General reserve Capital contributed to statutory fund Issued, subscribed and paid-up capital Sharholders' equity

2021		2020
(Rupees	s in	'000)
(		/
1,923,866		1,460,496
8,544,917		3,943,311
4,725		304,725
100,000		-
4,900,000		4,600,000
15,473,508		10,308,532

0000

# 42 FAIR VALUE OF FINANCIAL INSTRUMENTS

# 42.1 Carrying amount versus fair value

The following table compares the carrying amounts and fair values of the Corporation's financial assets and financial liabilities as at December 31, 2021.

The Corporation considers that the carrying amount of the following financial assets and financial liabilities are a reasonable approximation of their fair value:

	As at Decem Carrying amount	Fair value	As at December Carrying amount in '000)	Fair value
Financial Assets				
- Cash and bank deposits	101,002,030	101,002,030	56,184,733	56,184,733
- Loans secured against life insurance				
policies	151,464,401	151,464,401	129,180,723	129,180,723
- loan to agents	81,736	81,736	78,493	78,493
- loan to employees	953,738	953,738	949,821	949,821
Investments Fair value through Profit and loss				
Listed equity securities and mutual				
fund units	95,474,924	95,474,924	99,523,806	99,523,806
Unlisted equity securities and	00,171,021	00,171,021	00,020,000	00,020,000
mutual fund units	1,993,141	1,993,141	2,080,343	2,080,343
Held to maturity	1,000,111	1,000,111	2,000,010	2,000,010
Government securities	910,069,819	847,081,346	821,691,138	842,952,048
Holding in subsidiary companies	323,618	323,618	323,618	323,618
Other fixed income securities	3,654,344	4,348,878	3,654,344	4,348,878
Cutof fixed income dedunities	1,011,515,846	949,221,907	927,273,249	949,228,693
	1,011,010,010	010,221,001	02.,2.0,2.0	0 10,220,000
- Other receivable- excluding taxation	91,638,241	91,638,241	79,407,508	79,407,508
Financial Liabilities				
- Balance of statutory funds-including				
policyholders' liabilities	1,310,641,293	1,310,641,293	1,157,476,582	1,157,476,582
- Creditors and accruals	25,384,289	25,384,289	21,489,457	21,489,457
- Premium received in advance	5,569,399	5,569,399	8,644,311	8,644,311
- Insurance / reinsurance payables	521,942	521,942	566,647	566,647

# 42.2 FAIR VALUE HIERARCHY

The level in the fair value hierarchy within which the asset or liability is categorised is determined on the basis of the lowest level input that is significant to the fair value measurement.

Assets and liabilities are classified in their entirety into only one of the three levels.

The fair value hierarchy has the following levels:

- Level 1 quoted prices (unadjusted) in active markets for identical assets or liabilities.
- Level 2 inputs other than quoted prices included within Level 1 that are observable for the asset or liability, either directly (i.e. as prices) or indirectly (i.e. derived from prices).
- Level 3 inputs for the asset or liability that are not based on observable market data (unobservable inputs).

The table below analyses assets measured at the end of the reporting period by the level in the fair value hierarchy into which the fair value measurement is categorised:

	As at December 31, 2021	Level 1	Level 2	Level 3
		(Rupees in	า '000)	
Financial Assets at carrying value Investments at carrying value Fair				
value through Profit and loss Listed equity securities and mutual fund units	95,476,400	95,476,400	-	-
Unlisted equity securities and mutual fund units	1,991,666	-	1,991,666	
Holding in subsidiary companies	325,100	-	-	325,100
	97,793,166	95,476,400	1,991,666	325,100
	As at December 31, 2020	Level 1	Level 2	Level 3
		(Rupees in	า '000)	
Financial Assets at carrying value Investments at carrying value Fair value through Profit and loss				
Listed equity securities and mutual fund units	99,523,806	99,523,806	-	-
Unlisted equity securities and mutual fund units	2,080,343	-	2,080,343	
Holding in subsidiary companies	323,618			323,619
	101,927,767	99,523,806	2,080,343	323,619

Carrying values of all other financial assets and liabilities approximate their fair value.

### Transfers during the period 42.3

During the year to December 31, 2021:

- There were no transfers between Level 1 and Level 2 fair value measurements.
- There were no transfers into or out of Level 3 fair value measurements.

### 42.4 Valuation techniques

Fair value of investments is determined as follows:

- Fair value of listed equity securities is determined on the basis of closing market prices quoted on the respective stock exchange.
- Unlisted equity securities are carried at cost.
- Investments in subsidiary companies are being carried at cost.

### 43 SUBSEQUENT EVENTS

The Board of Directors of the Corporation in their meeting held on April 28, 2022 declared dividend of Rs. 1,720.286 million.

These unconsolidated financial statements for the year ended December 31, 2021 do not include the effect of these appropriations and these will be accounted in the unconsolidated financial statements for the year ending December 31, 2022.

44	NUMBER OF EMPLOYEES	2021	2020
	The details of number of employees are as follows:		
	Permanent employees as at year end	3,650	3,831
	Area managers	1,247	1,242
		4,897	5,073
	Average number of employees during the year	4,985	5,178

### 45 DATE OF AUTHORISATION FOR ISSUE

These unconsolidated financial statements were authorised for issue by the Board of Directors of the Corporation on 28 April 2022.

### 46 **GENERAL**

Figures in these unconsolidated financial statements have been rounded off to nearest thousand of rupees. In narrative notes, certain figures have been rounded off to million of rupees.

Shoaib Javed Hussain Chairman

Humayun Bashir Director

Pouruchisty Sidhwa Director

Broller



































عزم عالى شان شادرهىے پاكستان





# INDEPENDENT AUDITORS' REPORT

To the members of State Life Insurance Corporation of Pakistan

# Report on the Audit of the Consolidated Financial Statements

# Opinion

We have audited the annexed consolidated financial statements of **State Life Insurance Corporation of Pakistan** and its subsidiaries (the Group), which comprise the consolidated statement of financial position as at December 31, 2021, and the consolidated statement of comprehensive income, the consolidated statement of changes in equity and the consolidated statement of cash flows for the year then ended, and notes to the consolidated financial statements, including a summary of significant accounting policies and other explanatory information.

In our opinion, consolidated financial statements give a true and fair view of the consolidated financial position of the Group as at December 31, 2021, and of its consolidated financial performance and its consolidated cash flows for the year then ended in accordance with the accounting and reporting standards as applicable in Pakistan.

# **Basis for Opinion**

We conducted our audit in accordance with International Standards on Auditing (ISAs) as applicable in Pakistan. Our responsibilities under those standards are further described in the *Auditors' Responsibilities for the Audit of the Consolidated Financial statements section of our report.* We are independent of the Group in accordance with the International Ethics Standards Board for Accountants' *Code of Ethics for Professional Accountants* as adopted by the Institute of the Chartered Accountants of Pakistan (the Code), and we have fulfilled our other ethical responsibilities in accordance with the Code. We believe that the audit evidence we have obtained is sufficient and appropriate to provide a basis for our opinion.

# **Emphasis of Matter**

We draw attention to note 22.1.13 to the consolidated financial statements, which describes the chargeability of sales tax on premium by provincial revenue authorities.

Our opinion is not modified in respect of the above matters.

# Information Other than the Consolidated Financial Statements and Auditors' Report Thereon

Management is responsible for the other information. The other information comprises the information included in the annual report, but does not include the consolidated financial statements and our auditors' report thereon.

Our opinion on the consolidated financial statements does not cover the other information and we do not express any form of assurance conclusion thereon.

In connection with our audit of the consolidated financial statements, our responsibility is to read the other information and, in doing so, consider whether the other information is materially inconsistent with the consolidated financial statements or our knowledge obtained in the audit or otherwise appears to be materially misstated. If, based on the work we have performed, we conclude that there is a material misstatement of this other information; we are required to report that fact. We have nothing to report in this regard.

# Responsibilities of Management and the Board of Directors for the Consolidated Financial Statements

Management is responsible for the preparation and fair presentation of the consolidated financial statements in accordance with accounting and reporting standards as applicable in Pakistan and the requirements of Insurance Ordinance, 2000 and Companies Act, 2017 (XIX of 2017) and for such internal control as management determines is necessary to enable the preparation of consolidated financial statements that are free from material misstatement, whether due to fraud or error.

In preparing the consolidated financial statements, management is responsible for assessing the Group's ability to continue as a going concern, disclosing, as applicable, matters related to going concern and using the going concern basis of accounting unless management either intends to liquidate the Group or to cease operations, or has no realistic alternative but to do so.

The Board of Directors is responsible for overseeing the Group's financial reporting process.

# Auditor's Responsibilities for the Audit of the Consolidated Financial Statements

Our objectives are to obtain reasonable assurance about whether the consolidated financial statements as a whole are free from material misstatement, whether due to fraud or error, and to issue an auditors' report that includes our opinion. Reasonable assurance is a high level of assurance, but is not a guarantee that an audit conducted in accordance with ISAs as applicable in Pakistan will always detect a material misstatement when it exists. Misstatements can arise from fraud or error and are considered material if, individually or in the aggregate, they could reasonably be expected to influence the economic decisions of users taken on the basis of these consolidated financial statements.

As part of an audit in accordance with ISAs as applicable in Pakistan, we exercise professional judgment and maintain professional skepticism throughout the audit. We also:

- Identify and assess the risks of material misstatement of the consolidated financial statements, whether due to fraud or error, design and perform audit procedures responsive to those risks, and obtain audit evidence that is sufficient and appropriate to provide a basis for our opinion. The risk of not detecting a material misstatement resulting from fraud is higher than for one resulting from error, as fraud may involve collusion, forgery, intentional omissions, misrepresentations, or the override of internal control.
- Obtain an understanding of internal control relevant to the audit in order to design audit procedures that are appropriate in the circumstances, but not for the purpose of expressing an opinion on the effectiveness of the Group's internal control.
- Evaluate the appropriateness of accounting policies used and the reasonableness of accounting estimates and related disclosures made by management.
- Conclude on the appropriateness of management's use of the going concern basis of accounting and, based on the audit evidence obtained, whether a material uncertainty exists related to events or conditions that may cast significant doubt on the Group's ability to continue as a going concern. If we conclude that a material uncertainty exists, we are required to draw attention in our auditors' report to the related disclosures in the consolidated financial statements or, if

such disclosures are inadequate, to modify our opinion. Our conclusions are based on the audit evidence obtained up to the date of our auditors' report. However, future events or conditions may cause the Group to cease to continue as a going concern.

- Evaluate the overall presentation, structure and content of the consolidated financial statements, including the disclosures, and whether the consolidated financial statements represent the underlying transactions and events in a manner that achieves fair presentation.
- Obtain sufficient appropriate audit evidence regarding the financial information of the entities or business activities within the Group to express an opinion on the consolidated financial statements. We are responsible for the direction, supervision and performance of the group audit. We remain solely responsible for our audit opinion.

We communicate with the Board of Directors regarding, among other matters, the planned scope and timing of the audit and significant audit findings, including any significant deficiencies in internal control that we identify during our audit.

The engagement partners on the audit resulting in this independent auditors' report are Muhammad Khalid Aziz and Qasim E. Causer on behalf of Grant Thornton Anjum Rahman and BDO Ebrahim & Co. respectively.

Creant Thousand Hofra Relinan,

**Grant Thornton Anjum Rahman** Chartered Accountants

Karachi

Dated: April 28, 2022

UDIN: AR202110154FqpylGm6d

**BDO Ebrahim & Co** Chartered Accountants

RNJL

Karachi

Dated: April 28, 2022

UDIN: AR202110067mBqeYbUhQ

# Consolidated Statement of Financial Position

As at December 31, 2021

		2021	2020
	Note	(Rupees	in '000)
ASSETS			
Property and equipment	4	901,696	876,030
Intangible asset	5	-	-
Investment properties	6	3,618,967	3,638,141
Investments			
Equity securities	7	89,130,282	93,141,078
Mutual funds	8	8,554,292	8,686,127
Government securities	9	910,517,568	822,222,734
Debt securities	10	4,091,596	3,654,344
Loans secured against life insurance policies		151,464,401	129,180,723
Insurance / reinsurance receivables	11	37,495,543	32,600,487
Loans and other receivables	12	56,275,367	49,928,402
Reinsurance recoveries against outstanding claims		78,372	120,357
Salvage recoveries accrued		12	8
Deferred commission expense/acquisition cost		12,579	7,434
Taxation - payments less provision		3,547,747	3,769,038
Prepayments	13	99,466	78,774
Cash & bank	14	101,071,513	56,231,120
TOTAL ASSETS		1,366,859,401	1,204,134,797
EQUITY AND LIABILITIES			
CAPITAL AND RESERVES ATTRIBUTABLE TO GROUP'S EQUITY			
HOLDERS			
Ordinary share capital	15	4,900,000	4,600,000
Ledger account C & D		8,544,917	3,943,311
Group reserves	16	2,309,926	2,038,409
Capital contributed to statutory fund	16	100,000	<del>-</del>
		15,854,843	10,581,720
Non-controlling interest		35,668	35,041
TOTAL EQUITY		15,890,511	10,616,761
LIADILITIES		, ,	, ,
LIABILITIES  Insurance liabilities	17	1,310,855,701	1,157,735,301
Insurance liabilities	18	3,483,729	2,094,747
Retirement benefit obligations	10	15,886	36,957
Deferred capital grant Deferred taxation	19	3,479,317	1,600,906
	19	5,576,324	8,650,137
Premium received in advance Insurance / reinsurance payables	20	5,576,324	604,454
1 ,	21	26,982,151	22,795,534
Other creditors and accruals TOTAL LIABILITIES	۷1	1,350,968,890	1,193,518,036
TO THE EMPIRITIES		1,000,000,000	1,100,010,000
TOTAL EQUITY AND LIABILITIES		1,366,859,401	1,204,134,797
CONTINGENCIES AND COMMITMENTS	22		

The annexed notes from 1 to 47 form an integral part of these consolidated financial statements. Zellus

Shoaib Javed Hussain Chairman

Humayun Bashir Director

Pouruchisty Sidhwa Director

# Consolidated Statement of Comprehensive Income For the year ended December 31, 2021

		2021	2020
	Note	(Rupees in '000)	
Premium revenue		162,623,333	119,519,330
Premium ceded to reinsurers		(731,768)	(414,472)
Net insurance premium revenue	23	161,891,565	119,104,858
Investment income	24	96,160,030	87,267,438
Net realised fair value gain on financial assets	25	58,719	207,639
Net fair value (loss) / gain on financial assets at fair value			
through profit or loss	26	(8,565,698)	602,728
Net rental income	27	414,885	559,518
Other income	28	21,559,620	17,019,283
Net income		109,627,556 271,519,121	105,656,606 224,761,464
Insurance benefits Recoveries from reinsurers		98,363,868	64,938,331
Premium deficiency		(314,117) 1,705	(219,070) (25,989)
Claim related expense		14,410	13,715
oralli rolatoa orpolioo		11,110	10,710
Net insurance benefits	29	98,065,866	64,706,987
Net change in insurance liabilities (other than outstanding			
claims)		133,579,212	129,039,485
Acquisition expenses	31	20,020,841	16,617,255
Marketing and administration expenses	32	9,968,370 433,309	8,042,085 432,083
Other expenses Total expenses	33	164,001,732	154,130,908
Results of operating activities		9,451,523	5,923,569
Finance cost	34	(1,582)	(2,159)
	01	9,449,941	
Profit before tax Income tax expense	35	(2,715,695)	5,921,410 (1,718,038)
Profit for the year	33	6,734,246	4,203,372
Other comprehensive income		-	-
Total comprehensive income for the year		6,734,246	4,203,372
Profit for the year attributable to:		, ,	
Equity holder of parent		6,733,619	4,203,634
Non-controlling interest		627	(262)
		6,734,246	4,203,372
Earnings per share - Rupees	36	145.58	97.72

The annexed notes from 1 to 47 form an integral part of these consolidated financial statements.

Shoaib Javed Hussain Chairman

Humayun Bashir Director

Pouruchisty Sidhwa Director

# Consolidated Statement of Cash Flow

For the year ended December 31, 2021

		Note	2021	2020
	Operating Cash flows	Note	(Rupees in	'000)
(a)	Underwriting activities Premium received Reinsurance premium paid Claims paid Surrenders paid Reinsurance and other recoveries received Commissions paid Commission received Other underwriting payments, if any Net cash flow from underwriting activities		154,499,448 (834,675) (48,807,863) (30,062,818) 570,809 (13,355,714) 1,411 (5,358,855) 56,651,743	100,918,344 (294,901) (23,163,653) (30,046,296) 163,674 (12,316,617) 434 (4,824,757) 30,436,228
(b)	Other operating activities Income tax paid Other operating payments General management expense paid Other operating receipts Other loans Loans secured against life insurance policies - advanced Loans secured against life insurance policies - repayments received Net cash flow used in other operating activities Total cash flow from all operating activities		(621,082) (1,549,770) (5,727,123) 11 (873) (22,351,163) 2,181,049 (28,068,951) 28,582,792	(571,702) - (6,449,953) 284,198 (287) (5,847,788) 12,998,612 413,080 30,849,308
	Investment activities Profit / return received Dividends received Rentals received Payments for investments Proceeds from disposal of investments Fixed capital expenditure Proceeds from disposal of fixed assets Total cash flow generated from / (used in) investing activities		97,006,091 7,360,959 1,170,773 (368,978,009) 283,740,489 (440,463) 1,861	69,074,711 4,579,688 1,050,715 (246,043,992) 106,939,236 (365,017) 487 (64,764,172)
	Financing activities			
	Unclaimed dividend paid during the period Lease payments Dividends paid Total cash flow used in financing activities		(5,064) (1,460,496) (1,465,560)	(5,082) (1,046,880) (1,051,962)
	Net cash flow generated from / (used in) all activities		46,978,933	(34,966,826)
	Cash and cash equivalents at beginning of the year		45,985,229	80,952,055
	Cash and cash equivalents at end of the year	14.1	92,964,162	45,985,229
	Reconciliation to profit or loss account Operating cash flows Depreciation expense Gain on disposal of fixed assets Investment income Amortization/capitalization Non-Cash Adjustments (APL) Other income Increase in assets other than cash Increase in liabilities other than running finance Allocation of surplus Other adjustments Net change in insurance liabilities (other than outstanding claims)		28,582,795 (108,523) - 109,526,265 872,480 (2,067,304) 12,916 28,474,592 (23,188,284) - (1,791,479) (133,579,212)	30,849,308 (120,719) 408 105,605,628 561,434 (14,045,545) 58,885 22,016,544 (11,351,484) - (331,602) (129,039,485)
	Profit after taxation		6,734,246	4,203,372
	The annexed notes from 1 to 47 form an integral part of these consolidated financia	I statements.		
	the same	Brother	JA.	Bary D

Shoaib Javed Hussain Chairman

Humayun Bashir Director

Pouruchisty Sidhwa Director

# Consolidated Statement of Changes In Equity

For the year ended December 31, 2021

Balance	as at	January	1.	2020
		J a	٠,	

Dividend paid for the year ended December 31, 2019 Total comprehensive income for the year Surplus for the year retained in statutory funds-net of tax Capital contributed to statutory fund Transfer for the issuance of share capital Balance as at December 31, 2020

# Balance as at January 1, 2021

Dividend paid for the year ended December 31, 2020 Total comprehensive income for the year Surplus for the year retained in statutory funds-net of tax Capital contributed to statutory fund Transfer for the issuance of share capital Balance as at December 31, 2021

Attributable to equity holders of the parent					
Ordinary share capital	Capital contributed to Statutory Fund	Ledger Account C & D*	Group reserves	Non Controlling Interest	Total
		(Rupæs	in '000)		
4,300,000	(650,000)	2,207,145	1,567,821	35,303	7,460,269
-	-	_	(1,046,880)	-	(1,046,880)
-	-	-	4,203,634	(262)	4,203,372
_	-	1,736,166	(1,736,166)	-	-
-	650,000	-	(650,000)	-	-
300,000	-	-	(300,000)	-	-
4,600,000		3,943,311	2,038,409	35,041	10,616,761
4,600,000	-	3,943,311	2,038,409	35,041	10,616,761
-	-	-	(1,460,496)	-	(1,460,496)
-	-	-	6,733,619	627	6,734,246
-	-	4,601,606	(4,601,606)	-	-
-	100,000	-	(100,000)	-	-
300,000			(300,000)		-
4,900,000	100,000	8,544,917	2,309,926	35,668	15,890,511

<sup>\*</sup> This includes balances maintained in accordance with the requirements of Section 35 of the Insurance Ordinance, 2000 read with Rule 14 of the Insurance Rules, 2017 (previously the SEC Insurance Rules, 2002) to meet solvency margins, which are mandatorily maintained for the carrying on of the life insurance business.

The annexed notes from 1 to 47 form an integral part of these consolidated financial statements.

Shoaib Javed Hussain Chairman

Humayun Bashir Director

Pouruchisty Sidhwa Director

Fieller

# Notes to the Consolidated **Financial Statements**

For the year ended December 31, 2021

# 1 LEGAL STATUS AND NATURE OF BUSINESS

The Group consists of:

Holding Corporation: State Life Insurance Corporation of Pakistan

Subsidiary companies:

- 1 State Life (Lakie road) properties (Private) Limited
- 2 State Life (Abdullah Haroon Road) Properties (Private) Limited
- 3 Alpha Insurance Company Limited

# a) State Life Insurance Corporation of Pakistan

The State Life Insurance Corporation of Pakistan (the Holding Corporation) was incorporated in Pakistan on November 1, 1972 under the Life Insurance Nationalization Order, 1972 (LINO). The Holding Corporation's principal office is located at State Life Building No. 9, Dr. Ziauddin Ahmad Road, Karachi. It operates in Pakistan through 33 zones for individual life business, 4 zones for Group life business and in the gulf countries {comprising United Arab Emirates (UAE) and Kuwait} through zonal office located at Dubai (UAE).

The Holding Corporation is engaged in the life insurance business and accident and health insurance business.

# b) State Life (Lakie road) properties (Private) Limited

State Life (Lakie road) properties (Private) Limited (the Company) was incorporated in Pakistan in the month of July 1979 as Private Limited Company under the Companies Ordinance 1984. The Company was incorporated to deal in Real Estate including Renting, Purchase & Sale of properties. The Company is wholly owned subsidiary of the Holding Corporation. The geographical location and address of the Company's registered office and business unit is situated at 6th Floor State Life Building No. 09, Dr. Ziauddin Road, Karachi.

# c) State Life (Abdullah Haroon Road) Properties (Private) Limited

State Life (Abdullah Haroon Road) Properties (Pvt) Limited (the Company) was incorporated in Pakistan in the month of June 1979 as Private Limited Company under the Companies Ordinance 1984. The Company is wholly owned subsidiary of the Holding Corporation. The Company was incorporated to deal in Real Estate including Renting, Purchase & Sale of properties. The geographical location and address of the Company's registered office and business unit is situated at 6th Floor State Life Building No. 09, Dr. Ziauddin Road, Karachi.

# d) Alpha Insurance Company Limited

Alpha Insurance Company Limited (the Company) was incorporated in Pakistan on December 24, 1951 under the Indian Companies Act VII of 1913 as a public limited company and registered as a non-life insurance company by the Securities and Exchange Commission of Pakistan (SECP) under the Insurance Ordinance, 2000. The Company is engaged in providing non-life insurance business comprising fire and property, marine, motor, health, credit and suretyship and miscellaneous. The Company commenced its commercial operations on January 23, 1952.

The registered office of the Company is situated at 4th Floor, Building # 1-B, State Life Square, I. I. Chundrigar Road, Karachi. The Company has 11 (December 31, 2020: 12) branches in Pakistan. The parent entity of the Company is State Life Insurance Corporation of Pakistan holding 95.15% (31 December 2020: 95.15%) shares of the Company.

- 1.1 The Holding Corporation was issued the certificate of authorization for commencement of Window Takaful Operation under rule 6 of the Takaful rules, 2012 by Securities Exchange Commission of Pakistan vide letter no. 0097, dated September 22, 2016. For the purpose of carrying on the takaful business, the Holding Corporation has formed an Individual Family Participant Takaful Fund (IFPTF) on August 18, 2017 under the Wagf deed and ceded Rs. 1 million to the IFPTF. The Wagf deed governs the relationship of Holding Corporation and participants for management of takaful operations. The Holding Corporation launched the Window Takaful Operations on January 28, 2021.
- 1.2 The Presidential Order dated April 06, 2016 in respect of State Life (Reorganization and Conversion) Ordinance, 2016 was issued by Government of Pakistan Ministry of Law and Justice to provide for the re-organization and conversion of the State Life Insurance Corporation of Pakistan into a Public Limited Company. After the commencement of this Ordinance, the Federal Government established a Company namely, State Life Insurance Company Limited under the repealed Companies Ordinance, 1984 (XLVII of 1984) with the objective of taking over the business, functions, contracts, policies, proceedings, undertakings, assets, liabilities etc. of the Corporation on fulfillment of the statutory requirements. The National Assembly converted the said Ordinance into Bill for the conversion of State Life Insurance Corporation of Pakistan to State Life Insurance Company Limited and sent the Bill to Senate for approval and the Senate, instead of passing the Bill, proposed few amendments in the Bill. For the consideration of the proposed amendments the matter was moved to National Assembly Standing Committee on Commerce. Subsequently, Ministry of Commerce vide letter No.1(7)/2013-SLIC-INS dated 10-09-2020 informed that the Senate of Pakistan passed the Bill with certain amendments. The amended Bill, as passed by the Senate, was forwarded to the National Assembly as per Article 70(2) of the Constitution of Pakistan. The National Assembly did not pass the amended Bill within 90 days, therefore, request was made to the Ministry of Parliamentary Affairs to place the same before the Joint Session of the Parliament for consideration. However, Bill was not passed by the Joint Session due to dissolution of Assembly at that day. Hence, in terms of Article 76(3) of the Constitution of Pakistan said Bill has been lapsed, despite the fact that it had been passed by the Senate. After detailed deliberation on the issue between Privatization Commission and Ministry of Commerce, it was agreed that view/comments/input from SLIC may first be obtained in the matter.

Ministry of Commerce conveyed the decision of cabinet committee dated September 10, 2021 vide MoC letter No. 1(1)/2020-Ins.Misc/Services dated 22 September, 2021 requesting to prepare draft amendments in LINO for divestment of SLIC and share it with Ministry of Commerce at the earliest. The Corporation has prepared draft amendment after obtaining the expert advice from its legal Counsel and has sent the draft amendments in LINO to MoC on October, 6 2021.

1.3 The Group maintains a shareholders' fund and five statutory funds, separately in respect of its each class of life insurance business. The details relating to each fund has been described in note 3.4.

### 1.4 SUMMARY OF SIGNIFICANT EVENTS AND TRANSACTIONS

During the year the Holding Corporation has introduced new product called "Sehat Card" in collaboration with Government of Pakistan in whole KPK and Punjab province.

### 2 BASIS OF PREPARATION

These consolidated financial statements have been prepared on the format of financial statements issued by the Securities and Exchange Commission of Pakistan (SECP) through the Insurance Rules, 2017 vide its S.R.O. 89(1) / 2017 dated February 09, 2017.

### 2.1 BASIS OF CONSOLIDATION

Subsidiaries are those entities over which the Holding Corporation has control. Control is achieved when the Holding Corporation is exposed, or has rights, to variable returns from its involvement with the investee and has the ability to affect those returns through its power over the investee. Specifically, the Holding Corporation controls an investee if, and only if, the Holding Corporation has:

- power over the investee (i.e., existing rights that give it the current ability to direct the relevant activities of the investee);
- exposure, or rights, to variable returns from its involvement with the investee; and
- the ability to use its power over the investee to affect its returns.

Generally, there is a presumption that a majority of voting rights results in control. To support this presumption and when the Holding Corporation has less than a majority of the voting or similar rights of an investee, the Holding Corporation considers all relevant facts and circumstances in assessing whether it has power over an investee, including:

- the contractual arrangement(s) with the other vote holders of the investee;
- rights arising from other contractual arrangements; and
- the Holding Corporation's voting rights and potential voting rights.

The Holding Corporation re-assesses whether or not it controls an investee if facts and circumstances indicate that there are changes to one.

Subsidiaries are consolidated from the date on which the Holding Corporation obtains control, and continue to be consolidated until the date when such control ceases. Assets, liabilities, income and expenses of a subsidiary acquired or disposed off during the year are included in the consolidated statement of profit or loss account from the date the Holding Corporation gains control until the date the Holding Corporation ceases to control the subsidiary.

Identifiable assets acquired and liabilities and contingent liabilities assumed in a business combination are measured initially at their fair values at the acquisition date, irrespective of the extent of any non-controlling interest. The excess of the cost of acquisition is recorded as goodwill. If the cost of acquisition is less than fair value of the net assets of the subsidiary acquired, the difference is recognised directly in the consolidated statement of comprehensive income.

After initial recognition, goodwill is measured at cost less accumulated impairment losses, if any. For the purposes of impairment testing, goodwill acquired in a business combination is, on the acquisition date, allocated to each of the Holding Corporation's cash generating units that are expected to benefit from the combination. Goodwill is tested annually or whenever there is an indication of impairment exists. Impairment loss in respect of goodwill is recognized in consolidated statement of comprehensive income and is not reversed in future periods.

The assets, liabilities, income and expenses of subsidiary companies are consolidated on a line by line basis and the carrying value of investments held by the Holding Corporation is eliminated against the subsidiaries' shareholders' equity in these consolidated financial statements.

All intra-Group transactions, balances, income, expenses and unrealized gains and losses on transactions between Group companies are eliminated in full.

Subsidiaries have same reporting period as that of the Holding Corporation. The accounting policies of subsidiaries have been changed to confirm with accounting policies of the Holding Corporation, wherever needed.

#### 2.2 STATEMENT OF COMPLIANCE

These consolidated financial statements have been prepared in accordance with the approved accounting and reporting standards as applicable in Pakistan. The approved accounting and reporting standards comprise of International Financial Reporting Standards (IFRS) issued by the International Accounting Standards Board (IASB) as are notified under the Companies Act, 2017 and provisions of and directives issued under the Companies Act, 2017 and Insurance Ordinance, 2000, Insurance Rules, 2017, Insurance Accounting Regulations, 2017 and the Takaful Rules, 2012. In case requirements differ, the provisions or directives of the Companies Act, 2017, the Insurance Ordinance, 2000, the Insurance Rules, 2017, the Insurance Accounting Regulations, 2017 and the Takaful Rules, 2012, shall prevail.

### 2.3 Basis of measurement

These consolidated financial statements have been prepared under the historical cost convention except as disclosed in the accounting policies mentioned below (refer note 3).

### 2.4 Functional and presentation currency

These consolidated financial statements have been presented in Pakistani Rupee, which is the Group's functional and presentation currency. Amounts have been rounded off to the nearest thousand.

2.5 Standards, amendments and interpretations to the published standards that are relevant to the Group and adopted in the current vear

The Group has adopted the following new standards, amendments to published standards and interpretations of IFRSs which became effective during the current year.

# Standard or Interpretation

Effective Date (Annual period beginning on or after)

IBOR Reform and its Effects on Financial Reporting-Phase 2

January 1, 2021

Adoption of the above standard have no significant effect on the amounts for the year ended December 31, 2021.

Amendment to IFRS 4 'Insurance Contracts' - Applying IFRS 9 'Financial Instruments' with IFRS 4 addresses issue arising from the different effective dates of IFRS 9 and the forthcoming new standard IFRS 17 'Insurance Contracts'. The amendments introduce two alternative options for entities issuing contracts within the scope of IFRS 4, notably a temporary exemption and an overlay approach. The temporary exemption enables eligible entities to defer the implementation date of IFRS 9. The overlay approach allows an entity applying IFRS 9 from 01 July 2018 onwards to remove from profit or loss account the effects of some of the accounting mismatches that may occur from applying IFRS 9 before IFRS 17 is applied.

The Group has determined that it is eligible for the temporary exemption option since the Group has not previously applied any version of IFRS 9, its activities are predominantly connected with insurance as the percentage of the total carrying amount of its liabilities connected with insurance relative to the total carrying amount of all its liabilities is greater than 90 percent and the Group doesn't engage in significant activities unconnected with insurance based on historical available information. Under the temporary exemption option, the Group can defer the application of IFRS 9 until the application IFRS 17.

To determine the appropriate classification of financial assets under IFRS 9, an entity would need to assess the contractual cash flows characteristics of any financial asset. Indeed, the contractual terms of the financial asset give rise, on specified dates, to cash flows that are solely payments of principal and interest on the principal amount outstanding ("SPPI") i.e. cash flows that are consistent with a basic lending arrangement. In a basic lending arrangement, consideration for the time value of money and credit risk are typically the most significant elements of interest.

IFRS 9 defines the terms "principal" as being the fair value of the financial asset at initial recognition, and the "interest" as being compensation for (i) the time value of money, and (ii) the credit risk associated with the principal amount outstanding during a particular period of time.

The tables below set out the fair values as at the end of reporting period and the amount of change in the fair value during that period for the following two Groups of financial assets separately:

a) financial assets with contractual terms that give rise on specified dates to cash flows that are solely payments of principal and interest ("SPPI") on the principal amount outstanding, excluding any financial asset that meets the definition of held for trading in IFRS 9, or that is managed and whose performance is evaluated on a fair value basis, and

#### b) all other financial assets

		2021									
	F	ail the SPPI te	est	Pass the SPPI test							
Description	Fair Value	Impairment	Change in unrealised Gain / loss during the year	Carrying Value	Impairment	Change in unrealised Gain / loss during the year					
	(Rupees in '000)										
Cash at bank	101,027,564	-	-	-	-	-					
Investment in equity securities	89,130,282	-	-	-	-	-					
Investment in government securities	-	-	-	910,517,568	-	-					
Investment in debt securities	-	-	-	4,091,596	7,573	-					
Investment in mutual funds	8,554,292	-	-	-	-	-					
Loans and other receivables	56,275,367	-	-	-	-	-					
Loans secured against life insurance policies	-	-	-	151,464,401	-	-					

	2021										
Description		Gross Carrying amount ofdebt instrument that pass the SPPI test									
	AA	A+	А	AA-	AAA	A-	A-1	A-2	Unrated		
	(Rupees in '000)										
Investment in Debt Securities	-	-	4,091,596	-	-	-	-	-	7,573		
Investment in Govt Securities	-	-	-	-	-	-	-	-	910,517,568		
Loans secured against life									151,464,401		
insurance policies	-	_	-	-	_	-	-	-	101,101,101		

### 2.6 Standards, amendments to published standards and interpretations that are effective but not relevant

The other new standards, amendments to published standards and interpretations that are mandatory for the financial year beginning on January 01, 2021 are considered not to be relevant or to have any significant effect on the Corporation's financial reporting and operations and are therefore not presented here.

### 2.7 Standards, interpretations and amendments to published accounting and reporting standards that are relevant but not yet effective and nor early adopted by the Group

The following new standards, amendments to published standards and interpretations would be effective from the dates mentioned below against the respective standard or interpretation.

# Standard or Interpretation

Effective Date (Annual period beginning on or after)

Fees in '10 percent' Test for Derecognition of Financial Liabilities (Amendment to IFRS 9)

January 1, 2022

# Standard or Interpretation

# Effective Date ( Annual period beginning on or after)

Onerous Contracts—Cost of Fulfilling a Contract (Amendments to IAS 37)	January 1, 2022
Property, Plant and Equipment: Proceeds before Intended Use (Amendments to IAS 16)	January 1, 2022
Subsidiary as a First-time Adopter (Amendment to IFRS 1)	January 1, 2022
Taxation in Fair Value Measurements (Amendment to IAS 41)	January 1, 2022
Updating a Reference to the Conceptual Framework (Amendments to IFRS 3)	January 1, 2022

# Effective Date (Annual period beginning on or after)

Classification of Liabilities as Current or Non-current (Amendments to IAS 1)

January 1, 2022

Deferred Tax related to Assets and Liabilities arising from a Single

Transaction (Amendments to IAS 12)

January 1, 2023

Definition of Accounting Estimates (Amendments to IAS 8)

January 1, 2023

Disclosure Initiative—Accounting Policies

January 1, 2023

The management of the Corporation is in the process of assessing the impact of these Standards, amendments and interpretations to the published standards on the consolidated financial statements of the Group.

# 2.8 Standards, amendments and interpretations to the published standards that are not yet notified by the Securities and Exchange Commission of Pakistan (SECP)

Following new standards have been issued by the International Accounting Standards Board (IASB) which are yet to be notified by the SECP for the purpose of applicability in Pakistan.

# IASB effective date (Annual periods beginning on or after)

# Standard or Interpretation

IFRS 1 First Time Adoption of International Financial
Reporting Standards

July 01, 2009

IFRS 17 Insurance Contract (Amendment to Insurance Contract)

January 1, 2023

# 2.9 CRITICAL ACCOUNTING ESTIMATES AND JUDGMENTS

The preparation of consolidated financial statements in conformity with approved accounting standards, as applicable in Pakistan, requires management to make judgments, estimates and assumptions that affect the application of policies and reported amounts of assets and liabilities, income and expenses. The estimates and associated assumptions are based on historical experience and various other factors that are believed to be reasonable under the circumstances, the result of which form the basis of making the judgments about carrying values of assets and liabilities that are not readily apparent from other sources.

Actual results may differ from these estimates. The estimates and underlying assumptions are reviewed on an ongoing basis. Revisions to accounting estimates are recognised in the period in which the estimate is revised if the revision affects only that period or in the period of the revision and future periods if the revision affects both current and future periods.

Significant areas where assumptions and estimates were exercised in application of accounting policies relate to:

# a) Classification of investments

In investments classified as "amortized cost", the Group has included financial assets with fixed or determinable payments and fixed maturity. In making this judgment, the Group evaluates its intention and ability to hold such investments to maturity.

# b) Provision for outstanding claims (including IBNR)

The Group records claims based on the sum assured or other basis set by the Group. However, settlement of all the claims is made based on the nature of insured event.

Provision of claims incurred but not reported (IBNR) is made on the basis of actuarial valuation. Actuarial valuation is made on the basis of past trend and pattern of reporting of claims. Actual amount of IBNR may materially differ from the actuarial estimates.

#### Provision for income taxes C)

In making estimates for income taxes currently payable by the Group, management looks at the current income tax law and the decisions of appellate authorities on certain issues in the past.

#### d) Impairment of other assets, including premium due but unpaid

The Group also considers the need for impairment provision against other assets, including premium due but unpaid and provision required there-against. While assessing such a requirement, various factors including delinquency in the account and financial position of the policyholders are considered.

#### e) Fixed assets, investment properties, depreciation and amortisation

In making estimates of depreciation / amortisation, management uses method which reflects the pattern in which economic benefits are expected to be consumed by the Group. The method applied is reviewed at each financial year end and if there is a change in expected pattern of consumption of future economic benefits embodied in the assets, the method would be changed to reflect the change in pattern. Such change is accounted for as change in accounting estimate in accordance with International Accounting Standard - 8, "Accounting Policies, Changes in Accounting Estimates and Errors".

The assets residual values, useful lives and methods are reviewed, and adjusted if appropriate, at each financial year end.

The Group also reviews value of the assets for possible impairment on an annual basis. Any change in estimates in future years might affect the carrying amounts of respective items of fixed assets with a corresponding effect on the depreciation / amortization charge and impairment.

#### f) Staff retirement benefits

Staff retirement benefits are provided as per actuarial valuation or following the actuarial advice which is based upon certain assumptions.

#### 3 SUMMARY OF SIGNIFICANT ACCOUNTING POLICIES

The significant accounting policies and methods of computation adopted in the preparation of this consolidated financial statement are same as those applied in the preparation of the annual consolidated financial statements of the Group for the year ended December 31, 2020.

### 3.1 Property and equipment

These are stated at cost less accumulated depreciation and impairment losses, if any.

### Subsequent costs

Subsequent costs are included in the assets carrying amount or recognized as separate asset, as appropriate, only when it is probable that future economic benefit associated with the item will flow to the Group and the cost of the item can be measured reliably. Normal repairs and maintenance are charged to income currently.

# Depreciation

Depreciation is calculated on straight-line method to write off the cost of assets over their expected useful lives at the rates specified in note 4 to the financial statements, after taking into account residual values, if any. The useful lives, residual values and depreciation methods are reviewed and adjusted, if appropriate, at each balance sheet date. Depreciation on fixed assets is charged on a proportionate basis.

# Gain and losses on disposal

An item of fixed asset is derecognized upon disposal or when no future economic benefits are expected from its use or disposal. Gains and losses on disposal of fixed assets are included in current year's income and expenses respectively.

### Capital work in progress

Capital work in progress is stated at cost less impairment, if any and consist of expenditure incurred and advances made in respect of fixed assets in the course of their acquisition, erection, construction and installation. The assets are transferred to relevant category of fixed asset when they are available for use.

#### 3.2 Investment properties

Investment properties are accounted for under the cost model in accordance with International Accounting Standard 40, 'Investment Property' and S.R.O. 938 (1)/2002 dated December 12, 2002 issued by the SECP.

These are carried at cost less accumulated depreciation and impairment losses, if any. Subsequent expenditure, depreciation and gains or losses on disposal are accounted for in the same manner as of operating fixed assets.

#### Other assets 3.3

Stock of stationery, printed material and maintenance store in hand for investment properties etc. are valued at lower of cost or net realizable value. Cost is determined on 'first in first out' basis.

#### 3.4 **Funds**

The Group maintains a shareholders' fund and five statutory funds, separately in respect of its each class of life insurance business, namely:

- Pakistan Life Fund (ordinary life);
- Overseas Life Fund (ordinary life);
- Pension Fund;
- Health Insurance Fund; and
- Family Takaful Fund.

Assets, liabilities, revenues and expenses are referable to respective statutory funds or allocated to shareholders' fund.

Expenses of principal office are distributed among all funds on fair and equitable basis.

#### Pakistan Life Fund (ordinary life) a)

Pakistan Life Fund comprises individual life business and Group life business carried out in Pakistan as well as individual life Rupee business conducted outside Pakistan. Policyholders' liabilities as shown in the Pakistan Life Fund are based on an actuarial valuation conducted by the Appointed Actuary as at the reporting date.

Within the Pakistan Life Fund, business can be further classified as individual life conventional business, BANCA business, Group insurance business and a small amount of annuity business. Most of the policies contain Discretionary Participation Feature (DPF).

#### Overseas Life Fund (ordinary life) b)

The Overseas Life Fund entirely consists of individual life conventional business carried out at UAE, Kingdom of Saudi Arabia and Kuwait through zonal office located in Dubai (UAE). Policyholders' liabilities as shown in the Overseas Life Fund are based on an actuarial valuation conducted by the Appointed Actuary as at the reporting date.

Exchange gains and losses on translation of currencies of Overseas Life Fund and Pakistan Life Fund (Rupee business) are taken to revenue account through statement of investment income. Most of the new business written under the Overseas Life Fund contains a Discretionary Participation Feature (DPF).

#### c) Pension Fund

The Pension Fund consists of funds on account of Group pension deposit administration contracts. Policyholders' liabilities as shown in the pension fund are based on an actuarial valuation conducted by the Appointed Actuary as at the reporting date.

#### d) Accidental and Health Insurance Fund

The Group is implementing mega health insurance programs, i.e. Federal Sehat Sahulat Program and KP Sehat Sahulat Program. These programs covered the 80 million population of Pakistan across 90+ districts to provide them with health insurance coverage through a vast network of 450+ panel hospitals. The Federal Sehat Sahulat Program, with expansion to target more than 68 districts across Pakistan, is covering around 10 million families (i.e. 50 million individuals). The growth in the scheme has a massive impact on the quality of health care available to the poor. The scheme is providing the secondary coverage of Rs. 60,000/- and Rs. 300,000/- under tertiary coverage per annum. The beneficiaries are also paid additional benefits such as cash payments of transportation and funeral charges. Besides pure BISP data, the entire FATA, FR Region, Tharparkar and AJK regions have been covered under this scheme. The coverage was further extended to all the disabled person and registered transgender community of Pakistan. Plans are underway to expand the scheme to cover 100% population of GB, Islamabad and Punjab. The KP Sehat Card Plus Program has covered the entire population of Khyber Pakhtunkhwa, where more than 7 million families would be covered. This scheme has a worth of around 87+ billion in the next five years. The scheme provides inpatient hospitalization secondary coverage of Rs. 40,000/- per member and Rs. 400,000/- under tertiary coverage per annum. State Life being a public sector organization would strive to extend its services to manage social health programs most efficiently and economically.

#### e) Family Takaful Fund

The Group on receipt of license to start Window Takaful Operations, established a statutory fund namely 'Family Takaful Fund' to offer Family Takaful Contracts. Family Takaful Contract is an arrangement which rests on key Shariah principles of mutual cooperation, solidarity and well-being of a community, and is based on the principles of Wakala Wagf Model. Under a Takaful arrangement, individuals come together and contribute towards the common objective of protecting each other against financial losses by sharing the risk on the basis of mutual assistance.

The obligation of Wagf for "Wagf participants" liabilities is limited to the amount available in the Wagf fund. In case there is a deficit in the Waqf Fund, the Window Takaful Operator shall grant an interest free loan (Qard-e-Hasna) to make good the deficit. The loan shall be repayable from the future surpluses generated in the Wagf Fund, without any excess of the actual amount given to it. Repayment of Qard-e-Hasna shall receive priority over surplus distribution to Participants from the Waqf Fund.

#### 3.5 Insurance contracts - classification

The Group maintains five statutory funds which are as follows:

- Pakistan Life Fund
- Overseas Life Fund
- Pension Fund
- Accidental and Health Insurance Fund
- Family Takaful Fund

Within the Pakistan Life Fund the business can be further classified as individual life conventional business, Group insurance business and a small amount of annuity business.

Most of the new individual life conventional policies written by the Group contain a Discretionary Participation Feature (DPF). DPF indicates policies in which the investor receives an additional payment, the amount or timing of which is contractually at the discretion of the issuer.

The Overseas Life Fund entirely consists of individual life conventional business. Most of the new business written under the overseas life fund contains a DPF.

The Pension Fund consists of funds administered under Group Pension Deposit Administration contracts.

The Accident and Health Insurance Fund consists of Group Health and Accident Insurance Contracts.

Considering all the five statutory funds together, the bulk of Group business consists of individual life conventional policies. Most of the remaining business consists of Group life insurance business. Group Health is a relatively new venture of the Group which started in 2012 and has yet to register any significant growth. The Group also offers some supplementary benefits attached in the form of riders to the individual life policies and the Group life contracts. Each of these classes of business are described in greater detail below.

### Contract details and measurement

The insurance contracts offered by the Group are described below:

# 3.5.1 Individual life policies

# Individual life conventional products

These are long term contracts with either level or single premiums. These plans generally provide for some death benefit on death during the currency of the policy and a survival benefit either on the happening of certain contingencies or on the maturity of the policy. The premiums are payable only in the life time of the policyholder. In case of term insurance products there is no survival benefit.

# Universal life policies

Under these plans a certain amount is set aside from the premium for expenses and meeting the mortality cost and the remainder of the premium is invested to earn some investment return. Investment return is allocated to these products on an annual basis keeping in view the investment earnings of the Pakistan Life Fund.

### Term insurance policies

A few products of the Group are term insurance plans providing benefits only in case of death. Under these policies no benefit is due if the policy holder survives the duration of the policy. The Group sells both level term insurances and decreasing term insurances also known as mortgage protection plans.

# **Annuities**

The Group also has a small number of individual and Group life-annuities on its books. Under these contracts a periodic income benefit is payable to the insured life for as long as annuitant is alive. Besides, the Group offers annuity-certain plans under which periodic income benefit is payable for a stipulated period and is not dependent on the life of the policyholder.

# Supplementary riders

The Group offers various types of supplementary riders. Some of these riders offer additional life coverage, in some cases they offer accidental death and disability benefits. The benefits can take various forms such as lump sum payment or an income benefit or waiver of premiums due under the host policy contract.

### Insured event

Under the individual life insurance policies in most cases the insured event is either death or survival until the maturity date of the policy, except in case of term insurance where there is no maturity benefit. Under the annuity policies the Group is exposed to the risk of longevity. In this case the insured event is survival of the life insured for a long duration, exceeding the period normally expected under standard mortality tables.

In case of supplementary rider the insured event is either death or just accidental death or disability whether accidental or natural or both.

### Distribution channel

The individual life business of the Group is sold through its dedicated sales force which is present all over the country. This field force is organised under a two tier system consisting of sales representatives and sales managers. Each sales sector headed by a sector head is further Grouped over 1000 area offices, more than 1,200 sector offices, 33 zones and 7 regional offices in addition to one zone for the Gulf Region. The Gulf zone has its own marketing team of sector heads, area managers and sales force.

The individual life policy holders of the Group come from all strata of society, with greater representation of the rural areas due to wider outreach of its field force. New policyholders have an average age of around 34 years.

### 3.5.2 Group life policies

### Basic coverage

The Group life policies are generally one year renewable term insurance contracts. In most cases they provide Group coverage to the employees of an employer. Some times the coverage is tied up with loans extended by the employer for house building or purchase of motor vehicles or other household items. In some cases Group policies are issued to lending agencies such as banks to provide Group coverage to their borrowers. There are also a small number of Group endowment policies which provide benefits identical to individual life policies but under the umbrella of a Group contract.

# Supplementary coverage

In many cases the Group policies also provide supplementary coverage which may include accidental or natural disability benefits and additional accidental death benefit. These riders also take the form of one year renewable term insurance policies.

### Insured event

Under the Group life insurance policies in most cases the insured event is death due to any cause. In case of supplementary coverage the insured event can include accidental death or disability or natural disability.

### Distribution channel

The Group insurance business is sold through four Group and pension zones of the Group. Each zone has its own marketing force consisting of sector heads who are full time salaried employees of the Group, however, some of the Group business is also procured through individual life field force of the Group.

Most of the lives covered under the Group insurance consist of industrial and office workers, civil servants and employees of Groups, banks, other financial institutions, army, navy etc.

### 3.6 Insurance contracts (Non Life Business)

Insurance contracts are those contracts under which the Holding Corporation, as insurer, has accepted insurance risk from the insurance contract holder (insured) by agreeing to compensate the insured if a specified uncertain future event (the insured event) adversely affects the insured.

Once a contract has been classified as an insurance contract, it remains an insurance contract for the remainder of its tenure, even if the insurance risk reduces significantly during this period, unless all rights and obligations are extinguished or expired.

Insurance contracts are classified into the following main categories, depending on the nature and duration of risk and whether or not the terms and conditions are fixed.

- Fire and property damage;
- Marine, aviation and transport;
- Motor;
- Accident and health;
- Credit and suretyship; and
- Miscellaneous.
- Fire and property damage insurance contracts mainly compensate the Company's customers for damage suffered to their (a) properties or for the value of property lost. Customers who undertake commercial activities on their premises could also receive compensation for the loss of earnings caused by the inability to use the insured properties in their business activities.
- Marine, aviation and transport insurance covers the loss or damage of vessels, cargo, terminals, and any transport or property (b) by which cargo is transferred, acquired or held between the points of origin and final destination.
- (c) Motor insurance provides protection against losses incurred as a result of theft, traffic accidents and against third party liability that could be incurred in an accident.
- Accident and health insurance covers unforeseen cash flows and financial hardships arising due to ailments, accidents and (d) other natural causes necessitating hospitalization.
- Credit and suretyship insurance covers performance bonds in which surety assures the oblige that the principal can perform the (e) task.
- (f) Other types of insurance contracts are classified in the miscellaneous category which includes mainly engineering, terrorism, worker compensation, and travel insurances, etc.

These contracts are provided to individuals as well as commercial organizations with various tenures according to the nature and terms of the contract and the needs of the insurer.

#### 3.7 Policyholders' liabilities

"Policyholders' liabilities are stated at a value determined by the appointed actuary through an actuarial valuation carried out as at each reporting date. In determining the value, both acquired policy values (which forms the bulk of policyholders' liabilities) as well as estimated values which will be payable against risks which the Corporation underwrites are taken into account. The basis used are applied consistently from year to year.

The basic liability consists of the estimated actuarial liability against each contract, which is in force. Following elements are added to this amount:

- a) any reserve required for premiums;
- reserve for incurred but not reported (IBNR) claims; b)
- reserve for income benefit in course of payment; and C)

d) reserve for potential losses on a policy to policy basis.

The unearned premium liability in respect of group life and health insurance schemes is included in actuarial liability.

#### 3.8 Re-insurance contracts held

The Group has re-insurance arrangements with Swiss Re. The net retention limit of the Group for individual life is Rs. 5 million (2020: Rs. 5 million) per policy and for Group life is Rs. 5 million (2020: Rs. 5 million) per person of risk. Re-insurance premium is recorded as an expense evenly over the period of the re-insurance contract and is off-set against the premium income of the respective year.

The claim recoveries arising out of re-insurance contracts are off-set against the claims expenses of respective year.

Alpha Insurance Company Limited enters into reinsurance contracts in the normal course of business in order to limit the potential for losses arising from certain exposures. Outward reinsurance premiums is accounted for in the same period as the related premium for the direct business being reinsured. Reinsurance premium is recognised as expense after taking into account the proportion of deferred premium expense which is calculated using pattern similar to calculation of premium income for the same policy. The deferred portion of premium expense is recognised as prepaid reinsurance premium ceded.

#### 3.9 Claims

The liability in respect of outstanding claims represents the ascertained value of claims incurred and reported before the end of the accounting year. Incurred but not reported (IBNR) cases are provided on the basis of actuarial advice and included in the policyholders' liabilities.

On May 19, 2014, Securities and Exchange Commission of Pakistan (SECP) has issued Circular No. 11 of 2014 in which they have prohibited all life insurers from writing back the unclaimed insurance benefit amount in any circumstances. The unclaimed insurance benefits are the amount which have become payable in accordance with the terms and conditions of an insurance policy but have not been claimed by the policyholders or their beneficiaries. Such unclaimed amounts include unclaimed maturity benefits, long outstanding claims and un-intimated or unclaimed death or disability claims. The Group has a practice of writing back claims which are outstanding for more than three years from the date from which the claims become payable and an equivalent amount has been placed in 'reserve for unpaid insurance benefits' within the policyholders' liabilities. The Group has received letter dated May 22, 2015 from SECP clarifying that the practice to retain the unclaimed insurance benefits in its actuarial reserve is in compliance with the clause 3 of the aforementioned Circular.

#### 3.10 Amount due to other insurers / reinsurers

Liabilities for other insurers / reinsurers are carried at cost which is the fair value of consideration to be paid in future for services.

### 3.11 Premiums due but unpaid

Premiums due but unpaid are recognised at cost, which is the fair value of consideration to be received less provision for impairment, if any.

#### 3.12 Amount due from other insurers / reinsurers

Amount due from other insurers / reinsurers are carried at cost less provision for impairment, if any.

#### 3.13 **Premium deficiency**

The cumulative unearned premium reserve for any classes of business is not adequate to meet the expected future liability, after reinsurance, from claims and other supplementary expenses, including reinsurance expense, commissions and other underwriting expenses, expected to be incurred after the reporting date in respect of policies in that class of business in force at the reporting date, a premium deficiency reserve is recognised as a liability to meet the deficit. The movement in premium deficiency reserve is recorded as an expense / income in the profit or loss account for the year.

### 3.14 Acquisition costs

These are costs incurred in acquiring and maintaining insurance policies and include without limitation all forms of remuneration paid to insurance agents and certain field force staff.

# 3.15 Expenses of management

Expenses of management represent directly attributable expenses and indirect expenses allocated to statutory funds.

### 3.16 Staff retirement benefits

### a) Provident fund

The Group operates a defined contribution plan, a recognized contributory provident fund scheme for all its eligible employees. For employees who have opted for the gratuity scheme, monthly contributions at the rate of 8.33% of their basic salaries are made to the fund by the Group. However, in respect of employees who have opted for the pension scheme, no contribution is made by the Group to the provident fund.

### b) Gratuity fund

### Officers

The Group maintains a funded defined benefit plan for those officers who opted for gratuity rules. On retirement, resignation, termination or on death they will be paid last month's drawn salary for each completed year of service. Liability for the fund is based on the advice of appointed actuary.

### Staff

The Group maintains a unfunded defined benefit plan for those staff who opted for gratuity rules. On retirement, resignation, termination or on death they will be paid last month's drawn salary for each completed year of service. Liability for the fund is based on the advice of appointed actuary.

Previously, the Group maintained a defined contribution plan in respect of all those officers of the Group who initially opted for the unfunded gratuity scheme. At the end of each month, starting from the effective date of admission of a member to the fund, the Group used to make a contribution equal to 8.33% of the member's basic salary. However, pursuant to decision of the Board of Directors taken in their 241st meeting held on October 20, 2015, the gratuity scheme of the officers of the Group has been revamped from defined contribution plan to defined benefit plan.

### c) Pension fund

The Group operates a defined benefit plan, a funded pension scheme for its employees opting for the pension scheme established in 1984 and payments are made annually to the extent allowed under the Income Tax Rules, 2002 to meet the obligations there-under on the basis of actuarial valuation. From a previous year pursuant to the order of Honorable Supreme Court of Pakistan, the Group has restored its pension scheme, as aforesaid, that was in effect before December 31, 1999. Liability for the fund is based on the advice of appointed actuary.

### d) Compensated absences

From the year 2002, the un-availed earned leave balance of officers is encashed to the extent of two third of the leave balance with simultaneously proceeding on leave for one third leave balances, minimum for twelve days. A policy is already in force for the staff on similar lines. For officers leaves up to 60 days can be carried forward up to the date of retirement and can be encashed at retirement. Similarly, in respect of staff leaves up to 180 days can be carried forward up to the date of retirement and can be encashed at retirement.

The liability in respect of compensated absences as at December 31, 2021 amounting to Rs.1,805 million (2020: Rs. 1,613 million) has been provided in these unconsolidated financial statements based on actuarial valuation.

#### Post retirement medical benefits e)

The Group provides medical facilities to its retired officers and their spouses in accordance with the service regulations. As at December 31, 2021, liability for post retirement medical benefit as computed by the appointed actuary is estimated at Rs. 2,799 million (2020: Rs. 2,792 million) and the same has been provided in these unconsolidated financial statements.

#### 3.17 Loans secured against life insurance policies

### Cash loans

Loans in cash against the security of life insurance policies may be extended to the policyholders to the extent of 80% of surrender value of the respective policy, provided the policy has been in force for at least two years.

Automatic non-forfeiture provisions

- (a) Automatic Premium Loans secured against surrender value of the policy may be extended to the extent of the surrender value of the respective policy, provided the policyholder has exercised Automated Premium Loan option.
- (b) An advance equal to one year premium may be allowed to the policyholder only once, if the policyholder has exercised Auto Paid-up option provided the respective policy has been in force for at least two years.

#### 3.18 Revenue recognition

### Premium

#### Individual life policies (a)

The initial premium is recognized when the policy is issued after receipt of that premium. Subsequent premiums falling due under the policy are recognized if received before expiry of the grace period, or if advanced by the Group under the Automatic Non-Forfeiture provisions. However, premiums due in the month of December but not received by 31st December are recognized if the grace period is to expire after the next 1st January.

#### (b) Group life policies

The premium on Group life policies is recognized on a proportionate basis.

### Premium - General insurance

Premium received / receivables under a policy is recognised as written from the date of attachment of the policy to which it relates. Premium income under a policy for direct businesses is recognised over the period of insurance from inception to expiry evenly over the period of the policy.

Receivables under insurance contracts are recognised when due, at the fair value of the consideration receivable less provision for doubtful debts, if any. If there is objective evidence that the receivable is impaired, the Holding Corporation reduces the carrying amount of the receivable accordingly and recognizes that impairment loss in the profit or loss account.

Premium income under a policy is recognised over the period of insurance contract from the date of inception of the policy to which it relates till the expiry in case of marine cargo business whereas, for all other cases of premium, income is recognised as a difference between total premium written and provision for unearned premium.

# Rental income on investment properties

Rental income is recognized on an accrual basis except where dues are more than six months old in which case income is recognized on a receipt basis, except for the cases that are under litigation.

### Investment income

Income on government securities, term finance certificates and other fixed income securities is recognized on an accrual basis for the number of days these are held taking into account effective yield on the instruments.

Dividend income is recognized when the Group's right to receive dividend is established. Income on debentures is recognized at the prescribed rates, except where recovery is considered doubtful in which case the income is recognized on a receipt basis.

Capital gain / loss arising on sale of listed securities is recognized on settlement date.

Income on future transactions is taken to income as the difference between ready market purchase price and future sale at settlement of future transactions. Income on reverse repurchase transactions is taken to income at the date of settlement.

# Deferred capital grant

Grants received for capital expenditure is credited to "Deferred liabilities". Amount equal to the depreciation charged during the year as per rate applicable to the respective assets is transferred to other income. Grants received in cash for revenue expenditure are treated as income on the basis of expenditure incurred.

### **Others**

All other income are recognised on accrual basis.

### 3.19 Taxation

### Current

Provision of current tax is based on the taxable income for the year determined in accordance with prevailing laws (Fourth Schedule to the Income Tax Ordinance, 2001) for taxation of income. All sources of income of the Group are taxed as one basket income using prevailing tax rate expected to apply to the profit for the year, if enacted. The charge for the current tax also includes adjustments, where considered necessary, to the provision for tax made in previous years arising from assessments finalized during the current year for such years.

### **Deferred**

Deferred taxation is accounted for using the balance sheet liability method providing for temporary differences between the carrying amounts of assets and liabilities for financial reporting purposes and the amounts used for taxation purposes. The amount of deferred tax provided is based on the expected manner of realization on settlement of the carrying amount of assets and liabilities using the tax rates enacted at the reporting date.

A deferred tax asset is recognised only to the extent that it is probable that future taxable profits will be available and credits can be utilized. Deferred tax assets are reduced to the extent that it is no longer probable that the related tax benefit will be realized.

### 3.20 Bad and doubtful debts

Known bad debts are written off and impairment loss is recognized for debts / receivables considered doubtful.

### 3.21 Provisions

Provisions are recognized when the Group has a present legal or constructive obligation as a result of past events and it is probable that an outflow of resources embodying economic benefits will be required to settle the obligation, and a reliable estimate of the amount can be made.

### 3.22 Impairment of non financial assets

The carrying amounts of non financial assets are assessed at each reporting date to ascertain whether there is any indication of impairment. If any such indication exists then the asset's recoverable amount is estimated. An impairment loss is recognised, as an expense, for the amount by which the asset's carrying amount exceeds its recoverable amount.

The recoverable amount is the higher of an asset's fair value less cost to sell and value in use. Value in use is ascertained through discounting of the estimated future cash flows using a discount rate that reflects current market assessments of the time value of money and the risk specific to the assets. For the purpose of assessing impairment, assets are Grouped at the lowest levels for which there are separately identifiable cash flows (cash generating units).

#### 3.23 Related party transactions and transfer pricing

Transactions and contracts with the related parties are carried out at arm's length price determined in accordance with comparable uncontrolled price method.

#### 3.24 Cash and cash equivalents

These include cash and bank balances and deposits maturing within twelve months.

### 3.25 Dividend distributions and appropriations

Dividend distributions and appropriations are recorded in the period in which the distributions and appropriations are approved.

#### 3.26 Earnings per share

The Group presents basic and diluted Earnings Per Share (EPS) for its shareholders. Basic EPS is calculated by dividing the profit or loss attributable to ordinary shareholders of the Group by the weighted average number of ordinary shares outstanding during the year. Diluted EPS is calculated if there is any potential dilutive effect on the Group's reported net profits.

### 3.27 Segment reporting

Operating segment is a distinguishable component of the Group that is engaged in providing services that are subject to risks and returns that are different from those of other operating segments. The Group accounts for segment reporting of operating results using the classes of business as specified under the Insurance Ordinance, 2000 and the Insurance Regulations, 2017.

The Group's business segments are currently reported as shareholders' fund and five statutory funds, separately in respect of each class of life insurance business.

#### 3.28 Foreign currency translations

Foreign currency transactions during the year are recorded at the exchange rate approximating those ruling on the date of transaction. Monetary assets and liabilities in foreign currencies are translated at the rate of exchange which approximates those prevailing on the reporting date. Gains and losses on translations are taken to income currently. Non monetary items that are major in terms of historical cost in a foreign currency are translated using the exchange rates as at the date of initial transactions. Non monetary items measured at fair value in a foreign currency are translated using the exchange rate at the date when the fair value was determined.

#### 3.29 Leases

The Group recognizes a right-of-use asset and a lease liability at the lease commencement date. The right-of-use asset is initially measured based on the initial amount of the lease liability adjusted for any lease payments made at or before the commencement date, plus any initial direct costs incurred and an estimate of costs to dismantle and remove the underlying asset or to restore the underlying asset or the site on which it is located, less any lease incentives received. The right-of-use asset is depreciated on a straight-line method over the lease term as this method most closely reflects the expected pattern of

consumption of the future economic benefits. The lease term includes periods covered by an option to extend if the Group is reasonably certain to exercise that option. In addition, the right-of-use asset is periodically reduced by impairment losses, if any, and adjusted for certain remeasurements of the lease liability.

The lease liability is initially measured at the present value of the lease payments that are not paid at the commencement date, discounted using the interest rate implicit in the lease or, if that rate cannot be readily determined, the Group's incremental borrowing rate. Generally, the Group uses its incremental borrowing rate as the discount rate.

The lease liability is subsequently measured at amortized cost using the effective interest method. It is remeasured when there is a change in future lease payments arising from a change in fixed lease payments or an index or rate, if there is a change in the Group's estimate of the amount expected to be payable under a residual value guarantee, or if the Group changes its assessment of whether it will exercise a purchase, extension or termination option.

When the lease liability is remeasured in this way, a corresponding adjustment is made to the carrying amount of the right-ofuse asset, or is recorded in profit or loss if the carrying amount of the right-of-use asset has been reduced to zero.

The Group has elected to apply the practical expedient to account for each lease component and any non-lease components as a single lease component and not to recognize right-of-use assets and lease liabilities for short-term leases that have a lease term of 12 months or less and leases of low-value assets. The lease payments associated with these leases is recognised as an expense on a straight-line basis over the lease term.

#### 3.30 Financial instruments

Financial assets and financial liabilities are recognised when the Group becomes a party to the contractual provisions of the financial instrument.

Financial assets and financial liabilities are recognised initially at cost including associated transaction costs which is the fair value of the consideration given.

The financial assets and financial liabilities are measured subsequently as described below:

### Financial assets

For the purpose of subsequent measurement, financial assets are classified into the following categories upon initial recognition:

- loans and receivables;
- held to maturity; and
- fair value through profit or loss financial assets.

### Loans and receivables

Loans and receivables are non-derivative financial assets with fixed or determinable payments that are not quoted in an active market. After initial recognition, these are carried at amortized cost.

### Held to maturity

These include held to maturity investments that are financial assets with fixed or determinable payments and fixed maturity and the Group has a positive intent and ability to hold these investments till maturity. After initial recognition, these are carried at amortized cost.

### Fair value through profit or loss

These are investment are initially recognised at cost being the fair value of the consideration given and its related transaction cost are charged to profit or loss account. These investment are subsequently measured at their market value with any gain or loss in consolidated statement of comprehensive income.

# Impairment of financial assets

A financial asset is assessed at each reporting date to determine whether there is any objective evidence that it is impaired. A financial asset is considered to be impaired if objective evidence indicates that one or more events have had a negative effect on the estimated future cash flows of that asset.

An impairment loss is reversed if there has been a change in the estimates used to determine the recoverable amount. An impairment loss is reversed only to the extent that the asset's carrying amount does not exceed the carrying amount that would have been determined, if no impairment loss had been recognized.

# Derecognition

Financial assets are derecognized at the time when the Group loses control of the contractual rights that comprise the financial assets. Financial liabilities are derecognized at the time when they are extinguished, that is, when the obligation specified in the contract is discharged, cancelled, or expired. Any gains or losses on derecognition of financial assets and financial liabilities are taken to the consolidated statement of comprehensive income immediately.

### Off setting

Financial assets and liabilities are off set and the amount is reported in the balance sheet if the Group has a legal right to set-off the transactions and also intends either to settle on a net basis or to realize the asset and settle the liability simultaneously.

### Fair / market value measurements

For investments in Government securities, fair / market value is determined by reference to quotations obtained from Reuters page (PKRV) / (PKISRV) where applicable. For investments in quoted marketable securities, other than Term Finance Certificates / Corporate Sukuks, fair / market value is determined by reference to Stock Exchange quoted market price at the close of business on balance sheet date. The fair market value of Term Finance Certificates / Corporate Sukuks and investment in Mutual Fund is as per the rates issued by the Mutual Funds Association of Pakistan (MUFAP).

### Financial liabilities

For the purpose of subsequent measurement, financial liabilities are measured at amortized cost using effective interest method, which approximates to its cost except for policyholders' liabilities and liability for claims incurred but not reported (IBNR) which are measured on the basis of actuarial valuations.

### 4 PROPERTY AND EQUIPMENT

Operating assets Right-of-use assets

	2021	2020		
Note	Rupees	s in '000		
4.1	894,836	865,588		
4.2	6,860	10,442		
	901,696	876,030		

# 4.1 Operating assets

						20	021					
			Cost					Depreciation			Written	
Description	As at 1 January	Additions/ (disposals)	Adjustment	Transfer from Investment Property	As at 31 December	As at 1 January	For the year / (disposals)	Adjustment	Transfer from Investment Property	As at 31 December	down value as at 31 December	Depreciation Rate (%)
						Rupees in '000	)					-
Building, roads and structure	630,484	4,384 -	-	-	634,868	147,958	6,677	-	-	154,635	480,233	1
Electric installation and fittings	488,832	197,306 (367)	-	-	685,771	488,498	146,074 (331)	-	-	634,241	51,530	10
Furniture and fixture	605,699	41,155 (203)	-	-	646,651	271,102	44,036 (182)	-	-	314,956	331,695	10
Office equipment	216,218	10,433 (526)	-	-	226,125	191,597	15,751 (473)	-	-	206,875	19,250	10 to 30
Computer installations- basic	858,444	27,984 (2,169)	-	-	884,259	858,215	27,996 (1,952)	-	-	884,259	-	30
Computer installations- peripherals	85,627	3,550 (11)	-	-	89,166	77,743	4,474 (11)	-	-	82,206	6,960	30
Vehicles	234,668	992	-	-	235,660	219,271	11,221	-	-	230,492	5,168	20
	3,119,972	285,804 (3,276)	-	-	3,402,500	2,254,384	256,229 (2,949)	-	-	2,507,664	894,836	

	2020											
			Cost					Depreciation			Written	
Description	As at 1 January	Additions/ (disposals)	Adjustment	Transfer from Investment Property	As at 31 December	As at 1 January	For the year / (disposals)	Adjustment	Transfer from Investment Property	As at 31 December	down value as at 31 December	Depreciation Rate (%)
					F	Rupees in '000	)					
Building, roads and structure	627,488	3,744 (748)	-	-	630,484	142,418	6,440	(900)	-	147,958	482,526	1
Electric installation and fittings	479,681	9,151	-	-	488,832	475,747	18,427	(5,676)	-	488,498	334	10
Furniture and fixture	579,481	25,501 (43)	-	760	605,699	221,503	36,161	13,101	337	271,102	334,597	10
Office equipment	208,892	7,416 (90)	-	-	216,218	176,113	15,007	477	-	191,597	24,621	10 to 30
Computer installations- basic	844,021	14,445 (47)	-	25	858,444	826,637	33,789	(2,215)	4	858,215	229	30
Computer installations- peripherals	82,488	3,164	-	(25)	85,627	73,816	5,394	(1,463)	(4)	77,743	7,884	30
Vehicles	236,898	291 (2,521)	-	-	234,668	206,217	15,494 (640)	(1,800)	-	219,271	15,397	20
	3,058,949	63,712 (3,449)	-	760	3,119,972	2,122,452	130,712 (640)	1,524	337	2,254,384 -	865,588	-

# 4.2 Right-of-use assets

Balance at 1 January Depreciation charge Less: Disposal - *written down value* Balance at 31 December

	2021	2020
Note	Rupees	s in '000
	10,442	16,212

(3,582) (3,664) - (2,106) 6,860 10,442

					2021					
	As at 1 January	Additions/ (disposals)	Cost Adjustment	As at 31 December	As at 1 January	For the year / (disposals)		As at 31 December	Written down value as at 31 December	Depreciation rate %
Right-of-use assets	17,634	-		17,634	Rupees in '000 7,192			10,774	6,860	20 & 33
	17,634		-	17,634	7,192	3,582	-	10,774	6,860	-
					2020					
			Cost			Depreciation	n / Impairment		Written	
	As at 1 January	Additions/ (disposals)	Adjustment	As at 31 December	As at 1 January	For the year / (disposals)	Aujustinent	As at 31 December	down value as at 31 December	Depreciatio rate %
Right-of-use assets	20,385	-	-	17,634	-Rupees in '000 4,173	3,664	-	7,192	10,442	20 & 33
	20,385	(2,751) (2,751)		17,634	4,173	(645 3,019		7,192	10,442	-
										•
Assets with zero values		_						000		
				Net b		mber of		202 Net b		ımber of
Description of Assets			Cost	valu		tems	Cost	valu		items
				/Dungga i	n 1000)			Dungg	in 1000)	
				(nupees i	11 000)			(nupees	111 000)	
Furniture and fixtures			31,92	26	-	46	28,02		-	44
Office equipment			17,20		-	47	16,38		-	128
Computer installation - I Computer installation - I			366,47 17,65		-	93 119	361,67 16,39		-	69 31
Vehicles	periprierai		79,42		-	91	71,62		-	92
INTANGIBLE										
					2021					
			Cost				tization		Written	Amortization
	As at 1 January	Additions/ (disposals)	Adjustments	As at 31 December	As at 1 January	For the year / (disposals)	Adjustments	As at 31 December	down value as at 31 December	rate %
					Rupees in '000					
Computer software	2,411,912	-	-	2,411,912	2,411,912	-	-	2,411,912	-	30%
Computer software	2,411,912	-		2,411,912	•			2,411,912	-	30%
Computer software	As at 1 January	Additions/ (disposals)	Cost Adjustments	2,411,912 As at 31 December	2,411,912	Amor	tization Adjustments	2,411,912 As at 31 December	Written down value as at 31 December	
Computer software	As at 1		Cost	As at 31 December	2,411,912 2020 As at 1	Amor For the year / (disposals)	tization Adjustments	As at 31	down value as at 31	Amortization rate
Computer software  Computer software	As at 1		Cost Adjustments	As at 31 December	2,411,912 2020 As at 1 January	Amor For the year / (disposals)	tization Adjustments	As at 31	down value as at 31	Amortization rate
Computer software	As at 1 January	(disposals)	Cost Adjustments	As at 31 December	2,411,912 2020 As at 1 January	Amor For the year / (disposals)	tization Adjustments	As at 31 December 2,411,912	down value as at 31 December	Amortizatio rate % 30%
Computer software  INVESTMENT PROPERTIES	As at 1 January	(disposals)	Cost Adjustments	As at 31 December	2,411,912 2020 As at 1 January	Amor For the year / (disposals)	Adjustments - 2021	As at 31 December 2,411,912 Rupees ii	down value as at 31 December	Amortization rate % 30%
Computer software  INVESTMENT PROPERTIES  Investment properties	As at 1 January 2,411,912	(disposals)	Cost Adjustments	As at 31 December	2,411,912 2020 As at 1 January	Amor For the year / (disposals)	Adjustments - 2021	As at 31 December 2,411,912 Rupees ii	down value as at 31 December	Amortizatio rate % 30% 20 749,139
	As at 1 January 2,411,912	(disposals)	Cost Adjustments	As at 31 December	2,411,912 2020 As at 1 January	Amor For the year / (disposals)	Adjustments  2021  3,222	As at 31 December 2,411,912 Rupees ii	down value as at 31 December	Amortization rate % 30%
Computer software  INVESTMENT PROPERTIES  Investment properties	As at 1 January 2,411,912	(disposals)	Cost Adjustments	As at 31 December	2,411,912 2020 As at 1 January	Amor For the year / (disposals)	2021 3,222 3,215	As at 31 December 2,411,912 Rupees ii 2,332 2,757) 9,575 9,392	down value as at 31 December	Amortization rate % 30% 30% 020 749,139 (895)

4.3

5

6

#### 6.1 Investment properties

Electric installation and fittings

in room on properties				20	21					
		С	ost			Depre	eciation		Written down	
	As at 1 January	Additions/ (Disposals)/ Adjustments	Transfer to Property and Equipment	As at 31 December	As at 1 January	For the year	Transfer to Property and Equipment/ Adjustment	As at 31 December/ (Disposal)	value as at December 31, 2021	Depreciation Rate %
				Ru	peesin '000					
Freehold land Leasehold land Leasehold	274,616 332,697	-	-	274,616 332,697	113,353	- 3,864	-	- 117,217	274,616 215,480	1 1 to 5
improvements Building,roads	27,913	-	-	27,913	10,386	249	-	10,635	17,278	5
and structure	1,520,821	1,170,643	-	2,691,464	357,115	44,391	-	401,506	2,289,958	1
Electric installation and fittings	1,156,983	474,023	-	1,631,006	1,083,037	122,969	-	1,206,006	425,000	10
	3,313,030	1,644,666	-	4,957,696	1,563,891	171,473	-	1,735,364	3,222,332	
				20:	20					
_		C	ost			Depre	Written down			
	As at 1 January	Additions/ (Disposals)/ Adjustments	Transfer to Property and Equipment	As at 31 December	As at 1 January	For the year	Transfer to Property and Equipment/ Adjustment	As at 31 December/ (Disposal)	value as at December 31, 2020	Depreciation Rate %
-					upeesin '000	O				-
Freehold land Leasehold land Leasehold	274,616 332,697	-	-	274,616 332,697	109,489	3,864	-	- 113,353	274,616 219,344	1 1 to 5
improvements Building, roads and	28,673	-	(760)	27,913	10,462	261	(337)	10,386	17,527	5
structure	1,503,199	19,415	_	1,520,821	342,088	14,946	81	357,115	1,163,706	1

6.2 The market value of the investment properties, owned by the Group as determined by the independent valuers, amounted to Rs. 64,951 million (2020: Rs. 59,666 million). The forced sale value of the investment properties, owned by the Group as determined by the independent valuers (i.e. Fair Water Property Valuer and Surveyors (Private) Limited) as at December 31, 2021, amounted to Rs. 63,002 million (2020: Rs. 57,876 million).

1,066,073

1,528,112

16,964

36,035

1,083,037

1,563,891

73,946

1,749,139

10

1,156,983

3,313,030

(760)

(1,793)

10,002

27,624

1,146,981

3,286,166

- 6.3 The above includes, title deeds of 61 land/buildings, that were taken over by the Group under the Life Insurance (Nationalization) Order, 1972 (LINO) dated November 01, 1972 and have been transferred in the name of the Group. The title deeds 12 buildings / plots (2020: 12 buildings / plots) are still in the name of defunct insurance companies that were merged in the Group as per the LINO order.
- There are properties costing Rs. 4.269 million (2020: Rs. 2.250 million) having written down value of Rs. 2.757 million (2020: Rs. 6.4 0.895 million) to which the Group's title is disputed. Against this, a provision of Rs. 2.757 million (2020: Rs. 0.895 million) exists.
- 6.5 The Group has a plot at Rawalpindi costing Rs. 0.581 million (2020: Rs. 0.581 million) for which execution of title deed is pending due to dispute with the Cantonment Board, Rawalpindi.
- 6.6 The Group has a plot at Mirpur (Azad Kashmir) costing Rs. 1.192 million (2020: Rs. 1.192 million) for which execution of title deed remain pending.

6.7 The investment properties also include Rs. 23 million (2020: Rs. 23 million) paid by the Group to the People Media Foundation (PMF) for acquisition of ground floor measuring 13,000 sq. ft. in PMF Complex (Press Club Building) at G-8, Markaz, Islamabad. The Group has taken over the possession of ground floor in July 1996, under an irrevocable General Power of Attorney, as the construction of building was incomplete. The management of the Group is of the opinion that under irrevocable General Power of Attorney, the Group is in a position to freely transfer the title of said property in its own name.

			2021	2020
C 0	0.71	Note	Rupees	s in '000
6.8	Capital work in progress			
	Opening balance		1,889,897	1,602,444
	Additions	6.8.1	141,686	287,453
	Transfer		(1,632,191)	-
	Closing balance		399,392	1,889,897

6.8.1 This mainly represents the amount incurred in respect of Islamabad and Rahim Yar Khan projects.

### **INVESTMENTS IN EQUITY SECURITIES**

			2021			2020	
	Note	Cost	Impairment / provision	Carrying value	Cost	Impairment / provision	Carrying value
Fair value through profit or loss account				Rupees i	n '000		
Related parties Listed shares Unlisted shares		3,517,424 5,000	-	15,980,374 5,000	3,517,424 5,000	-	18,192,482 5,000
Others Listed shares Unlisted shares Unlisted preference shares	7.1	30,542,003 276,511 3,743	(25,575) (216,855) (2,267)	73,083,776 59,656 1,476	26,198,613 275,897 3,743	(22,180) (217,553) (1,150)	74,882,659 58,344 2,593
		34,344,681	(244,697)	89,130,282	30,000,677	(240,883)	93,141,078

- 7.1 This includes 653,995 shares (2020: 653,995) owned by Group in National Bank of Pakistan on behalf of Life Insurance Corporation of India (LICI) which has a carrying value of Rs. 22.58 millions (2020: Rs. 28.10 millions).
- 7.2 Name of the chief executives of companies which forms majority portion of total investment in unlisted equities has been given below:

Company	Chief Executive	Shareholding	No of Shares	Carrying value in Rupees
Peoples Steels Mills Limited	Dr Munir Ahmed	N/A	1,998,967	12,681,714
Al Baraka	Ahmed Shuja	1.10%	4,941,176	48,243,275
Arabian Sea Country Club Limited	Arif Ali Khan	N/A	500,000	351,049
State Bank of Pakistan	Raza Baqir	N/A	29,458	3,221,374
Pakistan Emerging Ventures limited	Saeed Khan	3.33%	12,500,000	157,744

# INVESTMENTS IN MUTUAL FUNDS

FAIR VALUE THROUGH PROFIT OR LOSS	
Listed - Others Open end mutual fund	8.1
Unlisted - Others Closed end mutual fund	8.2

Cost	Impairment / provision for the year	Carrying value	Cost	Impairment / provision for the year	Carrying value
		Rupees i	n '000		
3,282,447	-	6,627,281	3,282,446	-	6,669,128
594,190 3,876,637		1,927,011 8,554,292	594,190 3,876,636		2,016,999 8,686,127

2020

8.1	Open end mutual funds			2021			2020	
			Number of	Cost	Carrying value	Number of units	Cost	Carrying value
			units	Rs. in '000	Rs. in '000		Rs. in '000	Rs. in '000
	Pakistan Life Fund							
	National Investment Trust Units		75,996,262	2,304,969	5,278,700	75,996,262	2,304,969	5,276,420
	Pak Capital Market Fund		124,603	373	1,458	119,630	373	1,436
	NIT Government Bond Fund		28,278,954	300,000	288,666	28,278,954	300,000	283,010
	NIT Income Fund		9,831,295	100,000	104,084	9,831,295	100,000	101,727
	NIT Islamic Equity Fund		23,217,566	200,000	197,814	22,665,909	200,000	205,126
	HBL Growth Fund"B"(PICIC Growth Fund)		12,384,663	-	211,902	12,384,663	-	226,144
	HBL Investment Fund -Class"B"		1,663,367	-	14,538	1,663,367	_	15,702
	HBL Money Market Fund		610,029	50,000	65,352	610,029	50,000	64,529
	Al Meezan Mutual Fund		9,143,431	39,311	156,444	9,143,431	39,311	151,690
	Pakistan Premier Fund		34,348	962	3,402	34,348	962	3,367
	JS Growth Fund		281,952	19,867	46,810	281,952	19,867	50,718
	Close ended mutual funds							
	HBL Growth Fund"A"(PICIC Growth Fund)		12,024,904	243,312	246,150	12,024,904	243,311	275,851
	HBL Investment Fund-Class"A"		1,607,710	23,653	11,961	1,607,710	23,653	13,408
				3,282,447	6,627,281		3,282,446	6,669,128
8.2	Closed end mutual funds			2021			2020	
			Number of	Cost	Carrying value	Number of units	Cost	Carrying value
	Pakistan Life Fund		units	Rs. in '000	Rs. in '000		Rs. in '000	Rs. in '000
	NIT Equity Market Opportunity Fund		10,179,666	594,190	1,927,011	10,179,666	594,190	2,016,999
				594,190	1,927,011		594,190	2,016,999
9	INVESTMENTS IN GOVERNMENT SECURITIES							
				2021				)20
		Maturity Year	Effective Yield	Amortized Cost	Principal	Carrying Value	Effective Yield	Carrying Value
		waturity rear	(%)	Amortized 603t	Payment	Carrying value	(%)	Carrying value
					Rupees in '000 -			
	HELD TO MATURITY							
	Pakistan Investment Bond							
	3 year Pakistan Investment Bonds		11.35% - 11.41%	53,457,214	54,090,000	,,	7.22% - 7.89%	147,001,163
	5 year Pakistan Investment Bonds		11.38% - 11.44%	149,113,195	155,040,000	, ,	7.75% - 8.83%	127,325,423
	10 year Pakistan Investment Bonds	2022 - 2030	11.35% - 11.59%	467,916,234	474,796,600		7,22% - 9.93%	391,050,884
	15 year Pakistan Investment Bonds	2023 -2035	11.38% - 13.55%	115,420,011	113,377,100	115,420,011	7.26% - 10.21%	50,886,975
	20 year Pakistan Investment Bonds	2024 - 2039	11.37% - 12.63%	70,604,408	69,461,000	70,604,408	8.32% - 10.43%	60,206,205
	30 year Pakistan Investment Bonds	2036 - 2038	12.20% -12.47%	37,726,056	40,050,000	37,726,056	10.29% - 10.38%	37,680,832
	Sukuk Bonds (Takaful)	2025		174,886	178,900	174,886		40,000
	Islamic Republic of Pakistan Bond			9,170,935	-	9,170,935		7,724,485
	Treasury Bills							
	1 year Pakistan Treasury Bills	2022	7.40% - 11.11%	6,934,629	157,075,000	6,934,629	14.17%	306,767
	,			910,517,568	1,064,068,600	910,517,568		822,222,734

- 9.1 Government securities include Rs. 545 million (2020: Rs. 485 million) placed with the State Bank of Pakistan, in accordance with Section 29 of the Insurance Ordinance, 2000.
- 9.2 Market value of government securities carried at amortized cost amounted to Rs. 847,081 million (2020: Rs. 842,952 million).

10	INVESTMENT IN DEBT SECURITIES			2021			2020	
				Impairment /			Impairment /	
		Note	Cost	provision for the	Carrying value	Cost	provision for	Carrying value
				year			the year	
	HELD TO MATURITY - OTHERS				Rupee:	s in '000		
	Debentures	10.1	7,573	(7,573)	-	7,573	(7,573)	-
	Foreign fixed income securities		4,091,596		4,091,596	3,654,344		3,654,344
			4,099,169	(7,573)	4,091,596	3,661,917	(7,573)	3,654,344

10.1 Debentures include an amount of Rs. 7.573 million (2020: Rs. 7.573 million) pertaining to those companies which are in liquidation process since 1974. Further, a court case is in process against the Colony Textile Mills Limited against debenture loan amounting to Rs. 0.678 million (2020: Rs. 0.678 million). The Corporation had made full provision against these debentures.

		2021	2020
	Note	Rupees	in '000
11	INSURANCE / REINSURANCE RECEIVABLES		
	Unsecured and considered good  Due from insurance contract holders  Less: provision for impairment of receivables from insurance	37,150,846	32,247,250
	contract holders  Due from other insurers / reinsurers  Less: provision for impairment of due from other insurers /	(88,178) 461,885	(90,798) 479,294
	reinsurers	(29,010)	(35,259)
12	LOANS AND OTHER RECEIVABLES	37,495,543	32,600,487
	Accrued investment income Loans to agents Agent commission receivable Loans to employees 12.1 Other receivables Federal insurance fees Advance to contractors Security deposits and bank guarantee Window takaful operations	52,180,053 81,736 73 955,642 2,029,269 63 432,264 546,266 50,001 56,275,367	46,604,703 78,489 73 950,853 1,383,208 249 464,561 446,266  49,928,402
12.1	This represents interest free short term loan to employees including chief executive officer.	, ,	, ,
13	PREPAYMENTS		
	Prepaid reinsurance premium ceded Prepaid miscellaneous expenses Prepaid rent	32,414 50,825 16,227 99,466	16,242 46,901 15,631 78,774
14	CASH AND BANK Cash and cash equivalent - Cash in hand - Cash in transit - Policy and Revenue stamps, Bond papers  Cash at bank - Current account - Saving account - Fixed deposits maturing after 12 months	9,635 33,118 1,196 30,511,492 62,408,721 8,107,351	12,925 190,000 188 14,702,419 31,079,697 10,245,891
14.1	Cash and cash equivalent include the following for the purposes of the statement of cash flows:	101,071,513	56,231,120
	Cash and cash equivalent - Cash in hand - Cash in transit - Policy and revenue stamps, bond papers	9,635 33,118 1,196	12,925 190,000 188
	Cash at bank - Current account - Saving account Cash and cash equivalent	30,511,492 62,408,721 92,964,162	14,702,419 31,079,697 45,985,229
1/1 2	These carry mark-up ranging from 6.6% to 18.00% (2020: 8% to 12.55%) per annun		10,000,220

14.2 These carry mark-up ranging from 6.6% to 18.00% (2020: 8% to 12.55%) per annum.

# **Underwriting provisions**

reserve)

Outstanding claims including IBNR Unearned premium reserves Premium deficiency reserves Unearned reinsurance commission

138,206	216,107
72,255	41,115
2,967	1,263
980	234
214,408	258,719
1,310,855,701	1,157,735,301

206,215 1,157,476,582

1,248,411

1,310,641,293

17.6

		2021	2020
17.1	Reported outstanding claims (including claims in payment)	Rupees	in '000
	Gross of Reinsurance Payable within one year Payable over a period of time exceeding one year	54,464,424	34,878,925 -
	Balance carry forward	54,464,424	34,878,925
	Balance brought forward	54,464,424	34,878,925
	Recoverable from Reinsurance Receivable within one year Receivable over a period of time exceeding one year	-	
	Net reported outstanding claims	54,464,424	34,878,925
17.2	Incurred but not reported claims (IBNR)	, ,	
	Gross of reinsurance Reinsurance recoveries Net of reinsurance	7,264,935 - 7,264,935	4,081,391 - 4,081,391
17.3	Investment Component of Unit Linked and Account Value Policies	7,204,333	4,001,391
	Investment component of Unit Linked Policies	73,839	
17.4	Liabilities under individual conventional insurance contracts		
	Gross of reinsurance Reinsurance credit Net of reinsurance	1,241,768,840 (1,038,941) 1,240,729,899	1,117,793,101 (945,472) 1,116,847,629
17.5	Liabilities under Group insurance contracts (other than investment linked) Gross of reinsurance Reinsurance credit Net of reinsurance	6,859,785 - 6,859,785	1,462,422  1,462,422
17.6	Other insurance liabilities (premium deficiency reserve) Gross of reinsurance Reinsurance recoveries Net of reinsurance	1,250,941 (2,530) 1,248,411	206,215 - 206,215
17.7	Underwriting provisions Outstanding claims including IBNR		
	Claims paid Add: Outstanding claims including IBNR closing Less: Outstanding claims including IBNR opening Claims expense	93,434 138,206 (216,107) 15,533	35,420 216,107 (199,814) 51,713
	Reinsurance and other recoveries received Add: Reinsurance and other recoveries received in	(31,248)	(5,272)
	respect of outstanding claims opening Less: Reinsurance and other recoveries received in	120,357	118,466
	respect of outstanding claims closing	(78,372)	(120,357)
	Reinsurance and other recoveries revenue	10,737 26,270	(7,163) 58,876
		23,270	55,575

	2021	2020
	Rupees	in '000
Unearned premium reserves		
Written Gross Premium	174,121	97,043
Add: Unearned premium reserve opening	41,115	48,770
Less: Unearned premium reserve closing	(72,255)	(41,115)
Premium earned-carry forward	142,981	104,698
Premium earned-brought forward	142,981	104,698
Less:		
Reinsurance premium ceded	56,276	35,897
Add: Prepaid reinsurance premium opening	16,242	14,724
Less: Prepaid reinsurance premium closing	(32,414)	(16,242)
Reinsurance expense	40,104	34,379
	102,877	70,318
Unearned reinsurance commission		
Commission paid or payable	31,491	17,423
Add: Deferred commission expense opening	7,434	10,889
Less: Deferred commission expense closing	(12,579)	(7,434)
Net Commission	26,346	20,878
Less: Commission received or recoverable	1 411	404
	1,411 234	434 228
Add: Unearned reinsurance commission opening Less: Unearned reinsurance commission closing	(980)	(234)
Commission from reinsurers	665	428
Commission from Company of Commission from Com	25,681	20,450

18 As Stated in note 3.16, the Group operate Employees' Pension Fund, Officers Gratuity Scheme and Employees' and Post Retirement Medical benefits.

The latest acturial valuation of the scheme as at December 31, 2021 was carried out using the projected unit credit method. The results of the acturial valuation are as follows:

					Employees' Unfunded		Employees' PRMB	
	Employees' Pens	ion Funds	Officers' Gratuity Funds		Gratuity Scheme		Scheme	
	2021	2020	2021	2020	2021	2020	2021	2020
				Rupees in	'000			
Balance Sheet Reconciliation								
Fair value of plan assets	29,813,680	27,954,967	106,230	148,448	-	-	-	-
Present value of defined benefit obligations	(28,678,679)	(25,688,072)	(84,380)	(105,561)	-	-	(2,798,836)	(2,791,529)
Arrears from July 1, 2021 to December, 31 2021	(36,745)	-	-	-	-	-	-	-
Recognised (liability) / Asset	1,098,257	2,266,895	21,850	42,887	-	-	(2,798,836)	(2,791,529)
Movement in the fair value of plan assets								
Fair value as at January 1	27,954,967	23,995,544	148,449	137,924	-	-	-	-
Expected return on plan assets	2,848,596	2,803,588	13,291	12,856	-	-	-	-
Actuarial gains / (losses)	1,267,859	1,163,027	(1,721)	15,946	-	-	-	-
Employer contributions	(2,257,742)	(7,192)	(39,789)	605	-	-	-	-
Benefits paid	-	-	(14,001)	(18,883)	-	-	-	-
Fair value as at December 31	29,813,680	27,954,967	106,230	148,448	-	-	-	-

	Employees' Pensi	on Funds	Officers' Gratuit	Officers' Gratuity Funds		funded heme	Employees' PRMB Scheme	
	2021	2020	2021	2020	2021 in '000	2020	2021	2020
Movement in the defined benefit obligations				Hupees	11 000			
Obligation as at January 1 Service cost	25,688,071 834,538	24,697,350 825,918	105,562 2,770	160,348 3,978	10,032 178	10,032 178	2,791,529 108,629	2,445,488 101,172
Interest cost	2,630,244	2,901,811	9,113	15,483	761	761	283,592	284,893
Liability in respect of promotees Settlement and Curtailment	-	-	-	-	-	-	-	-
Actuarial losses / (gains)	865,247	(1,680,393)	14,027	(9,647)	(5,863)	(5,863)	(287,203)	44,147
Benefits paid Obligation as at December 31	(1,339,421) 28,678,679	(1,056,614) 25,688,072	(47,091) 84,380	(64,601) 105,561	(5,108)	(5,108)	(97,710) 2,798,836	(84,171) 2,791,529
Cost								
Current service cost Interest cost	834,538 2,630,244	825,918 2,901,811	2,770 9,113	3,978 15,483	-	178 761	108,629 283,592	101,172 284,893
Expected return on plan assets	2,848,596	2,803,588	(13,291)	(12,856)	-	-	-	-
Settlement and curtailment Recognition of actuarial (gain) / loss	(1,387,358)	(2,843,420)	15,174	(25,593)	-	(5,863)	(287,203)	44,147
Expense / (gain)	4,926,021	(1,919,279)	13,767	(18,988)	-	(4,924)	105,018	430,212
Actual return on plan assets	1,858,713	3,966,615	11,570	28,802	-	-	-	-
					Gratuity	Scheme	Sc	heme
	Employees' Pension Funds		Officers' Gratuity Funds		Employ	Employees' Unfunded		loyees' PRMB
	2021	2020	2021	2020	2021	2020	2021	2020
Principal actuarial assumptions used are as follows:								
Discount rate & expected return on plan assets	12.25%	10.25%	12.25%	10.25%	-	-	12.25%	10.25%
Future plan increases (ifapplicable)	10.75%	8.75%		8.75%	-	-	10.75%	8.75%
Pension increase rate	8.25%	6.25%	-	-	-	-	-	-
Comparision for five years:			2021	2020	201		2018	2017
As at December 31					Ru	pees in '000		
Fair value of plan assets			29,919,910	28,103,4	15 24,13	3,468 18	,435,386	20,492,750
Benefit obligations			(31,561,895)	(28,585,16	, , ,			[22,230,446]
Deficit			(1,641,985)	(481,74	6) (3,179	,750) (4,	851,367)	(1,737,696)
Experience adjustments								
Loss on plan assets (as percentage of plan asssets)			-5.49%	-1.71	% -13	.18%	-26.32%	-8.48%
Gain on plan obligations (as percentage of plan obligat	ions)		5.20%	1.69	% 11	.64%	20.83%	7.82%

18.1

18.2

19

The effect of a	1%	movement in	actuarial	assumptions:	are as follows:
THE CHOOL OIL	1 / 0	THOUGHTOIL III	uotuuriu	addulliption	ui o uo iollovvo.

The effect of a 1% movement in actuarial assumptions are	as follows:							
	2021	2020	2021	2020	2021	2020	2021	2020
Impact on the defined benefit obligation				Rupees	s in '000			
Increase in assumption of discount rate	24,981,307	23,095,263	75,556	97,089	_	_	2,560,923	2 531 573
Decrease in assumption of discount rate	30,958,537	28,820,747	77,116	99,969	-	-	3,076,234	
Increase in assumption of long term salary increase	29,038,485	27,004,660	77,467	100,434	-	-	2,915,345	
Decrease in assumption of long term salary increase	26,473,584	24,498,067	75,197	96,609	-	-	2,692,424	2,677,664
Increase in assumption of pension increase rate	29,690,339	27,573,172	-	-	-	-	-	-
Decrease in assumption of pension increase rate	25,975,814	24,068,843	-	-	-	-	-	-
Expected contribution for the year.	2022			2022			2022	
	Rs. '000			Rs. '000			Rs. '000	
Current services cost	893,385			1,471			-	
Interest cost - net	<u>(120,741)</u> <u>772,644</u>			(2,506) (1,035)			-	
Plan assets comprise of the following:		Fmplovees'	Pension Fund			Officers G	ratuity Fund	=
<u></u>	2021			020	20		2020	)
	Rs. In 000	%	Rs. In 000	%	Rs. In 000	%	Rs. In 000	%
Equity	-	-	-	-		-	-	-
Debt	29,515,543	99%	27,675,417	99%	92,420	87%	129,150	87%
Others (including cash and bank balances)	298,137	1%		1%	13,810	13%	19,298	13%
	29,813,680	100%	27,954,967	100%	106,230	100%	148,448	100%
					2	2021	20	20
Movement in Payable to Accumulated (	Compensat	ion Absenc	es			Rupees		
Opening Balance					1	1,613,000	1,5	42,000
Addition / (Reversal) during the year						192,000 71,000		
Closing balance of compensated absence	ces				1	1,805,000 1,613,00		
The Group's contributions toward	s the pro	vident fur	nd for the	e year end	ed Decer	mber 31, 2	021 amo	unted to
Rs. 3.664 million (2020:4.259 mi	llion).				2	2021	20	20
DEFERRED TAX						Rupees		
Deferred debit arising in respect of						(1,310)		(1,296)
Accelerated depreciation on fixed asset Lease liability						(2,421)		(3,431)
Provision against premium due but unpa	hid					(25,572)		(26,332)
Provision for diminution in value of inves						(7,417)		(6,432)
Provision against amount due from othe	r insurers/re	einsurers				(8,412)		(10,225)
Minimum tax						-		(107)
						(45,132)		(47,823)
Deferred credit arising in respect of						, , ,		( , )
On Retained balance on Ledger C&D Acc	count				3	3,489,579	1.6	10,644
Right-of-use assets Provision for employees benefit plan						1,989	1,0	3,026
Unrealized gain or loss on revaluation of	AFS					277		443
S Sanzoa gani oi 1000 on 10 varaation oi	0					32,604		34,616
Net deferred tax liability						32,004	1.6	48,729
Not doloriou tax hability						,,52 1, 170		.0,120

3,479,317

1,600,906

			2021	2020
20	INSURANCE / REINSURANCE PAYABLES	lote	Rupees in '000	
	Due to other insurers / reinsurers		565,464	593,849
	Cash margins against performance bonds		10,318	10,605
			575,782	604,454
21	OTHER CREDITORS AND ACCRUALS			
	Agents commission payable		4,973,812	3,589,216
	Accrued expenses		10,502,660	9,938,832
	Lease liability 2	21.1	8,348	11,831
	Sindh Workers' Welfare Fund 2	21.2	2,198	2,198
	Federal Excise Duty / Sales tax		18,451	14,639
	Salaries & wages payable		1,016	1,793
	Compensated absences		2,466	2,266
	Income tax liabilities		382	181
	Other tax payables		61	61
	Unpaid and unclaimed dividend		3,002	3,001
	Accounts payable for goods & services		1,151	205
	Other liabilities		11,468,604	9,231,311
			26,982,151	22,795,534
21.1	Lease liability			
	Current		3,482	3,483
	Non - current		4,866	8,348
			8,348	11,831

21.2 The Finance Act. 2008 introduced amendments to the Workers' Welfare Fund (WWF) Ordinance, 1971 whereby the definition of industrial establishment was extended. The amendments were challenged at various levels and conflicting judgments were rendered by the Lahore High Court, Sindh High Court and Peshawar High Court.

The Honorable Supreme Court of Pakistan vide its judgment dated November 10, 2016, has upheld the view of Lahore High Court and decided that WWF is not a tax and hence the amendments introduced through Finance Act, 2008 are ultra-vires to the Constitution.

The Federal Board of Revenue has filed Civil Review Petitions in respect of above judgment with the prayer that the judgment dated November 10, 2016 passed in the Civil Appeal may kindly be reviewed in the interest of justice.

In view of the above, on prudent basis the management has decided not to reverse charge for WWF recorded for the years up to 2015 amounting to Rs. 2.198 million.

#### 22 CONTINGENCIES AND COMMITMENTS

### 22.1 Contingencies

22.1.1 The Group had filed nine appeals on different issues before the Honorable High Court of Sindh contesting the decision of the ATIR for the income years 1992-1993 to 2002-2003 mainly relating to turnover tax and excess perquisites. In addition, the issue of tax rate was raised for the income years 1992-93 to 1996-97. The Inland Revenue Department added back the excess perquisites to the taxable income and tax liability was enhanced accordingly. Further, Inland Revenue Department re-opened these assessments and rectified to invoke provisions of turnover tax on the ground that the tax paid under Fourth Schedule of the Income Tax Ordinance, 2001 is less than turnover tax and hence, should be paid accordingly. The Group then filed aforesaid appeals on the ground that the Fourth Schedule of the Income Tax Ordinance, 2001 restricts taxable income to that portion of actuarial surplus which is attributed to the shareholders fund by the appointed Actuary.

Out of nine appeals, Sindh High Court vide judgement reference dated November 24, 2020 decided four appeals against the group. Group has filed CPLAs before the Honorable Supreme Court of Pakistan against judgement of the Sindh High Court. No next date for hearing has been fixed as of yet due to unavailability of Bench of Honorable Supreme Court at Karachi Registry. The Management of The Group and its tax advisor are of the opinion that the Group has a strong case and it will be most likely be decided in favour of the Group.

22.1.2 In the year 2010, the Inland Revenue Department served legal notices to The Group, requiring it to explain why the withholding tax under section 151(1)(d) of the Income Tax Ordinance, 2001 has not been deducted on payments made to the policyholders on the maturity. Those notices were related to tax years 2008 and 2009.

According to those notices, the Inland Revenue Department were of opinion that group was required to withhold Income Tax on maturity claims by virtue of the said section. The Department considered that the total amount of a matured policy given to the policy holder consist of bonuses and the sum assured. The bonuses are given to the policy holder on the basis of the amount of premium received during the whole term of the policy which is a form of interest or profit on debt. Hence, The Group u/s 151 (1)(d) is liable for deducting withholding tax at the rate 10% on the amount of bonuses paid to policyholder on maturity. Therefore, the Inland Revenue Department raised demands of Rs. 710.12 million and Rs. 738.51 million as withholding tax for tax year 2008 and 2009 respectively. The Group had filed appeals before CIR(A) on the grounds that policy contract as a debt instrument lacks legal sanctity and the definition of debt is being misinterpreted by the tax authorities.

CIR(A) decided the subject appeals in favor of group vide order No. 27 & 28 dated September 29, 2011 on the grounds that the provisions of section 151(1)(d) of the Income Tax Ordinance, 2001 are not attracted to the payments made by way of bonus on the maturity of the policies as the same can not be construed to be interest or profit on debt.

The demand raised by the Department has not been enforced after above judgment of CIR(A), therefore, no payment was made against the demand. Inland Revenue Department filed appeals before the ATIR against the above orders of CIR(A) which were dismissed by learned ATIR vide order No. 506-07/KB/2012 on April 17, 2014.

Inland Revenue Department has filed appeals before High Court of Sindh, Karachi against the orders of ATIR. Management of The Group and its tax advisor are confident that ultimate outcome of this matter will be in favor of The Group and accordingly, no provision is required in these financial statements on account of this matter.

22.1.3 Inland Revenue Department served a legal notice u/s 122 (5A) on apportionment of expenses under section 67 of the Income Tax Ordinance, 2001 to the dividend income for tax year 2004. The said notice was replied by group but not agreed by the concerned ACIR. Subsequently amended assessment order was passed u/s 122 (5A) which resulted in tax demand of Rs. 164.88 million. The Group was not in agreement with said order and preferred appeal before CIR(A). Said appeal was not upheld at this forum. Next appeal was filed before ATIR. Meanwhile the Department adjusted demand amount from the pending refunds for tax year 2010.

Appellate Tribunal Inland Revenue (ATIR) decided the above appeal in favor of group vide order No/ 925/KB/2010 dated July 24, 2012; wherein the addition made u/s 67 has been deleted.

The said issue has already been decided by the Honorable High Court of Sindh, Karachi in an other appeal on the issue reported as Commissioner (Legal) Inland Revenue v/s EFU General Insurance Ltd 2011-PTD-2042.

Inland Revenue Department has passed an order u/s 124 of the Income Tax Ordinance, 2001 to give effect to the appeal Ref. Document # 11/54 dated June 24, 2014 and also issued refund of Rs. 153.75 million to The Group. The Group had adjusted Rs. 8.80 million against demand for Tax year 2014. The refund amounting to Rs. 2.33 million is still pending with the Department. In the year 2013, the Inland Revenue Department filed appeal in the Honorable High Court of Sindh against the decision of ATIR which was dismissed by the High Court of Sindh, Karachi vide order dated August 30, 2016. Inland Revenue Department has filed civil appeal before Honorable Supreme Court of Pakistan against the judgement of Honorable High Court of Sindh, Karachi. The case was heard at February 16, 2022 on which no decision was taken, further the next date of hearing is not yet fixed by the court. The Legal advisor is expecting that the ultimate outcome of the cases shall be decided in favor of The Group

22.1.4 In the year 2013, Inland Revenue Department issued similar notices to group regarding withholding of tax on maturity proceeds of insurance policies as described in note 22.1.2. These notices were related from Tax Year 2010 to 2012 stating that the Department holds a similar stance as described in the said note. Reply was filed by The Group through authorized representative

which was not accepted by the Department and order u/s 161 and 205 of the Income Tax Ordinance was passed, resulting in total demand of Rs. 1,577.46 million (Rs. 1,249.14 million as withholding tax and Rs. 328.32 million as default surcharge).

The entire principal demand of Rs. 1,249.14 million was paid under protest and without prejudice to its legal right to appeal. The Group filed appeals before CIR(A) which was not upheld. The Group then filed appeal before ATIR against the above order which has been decided in favour of group vide consolidated order dated February 21, 2017.

Further, LTU, Karachi had also issued notice u/s 161/205 of the Income Tax Ordinance, 2001 similar to the notices issued in the previous years to invoke the section 151 (1)(d) of the Ordinance to recover withholding tax from The Group on the amount of bonus paid to the policyholders on the maturity of the polices during the tax year 2013. Reply was filed through tax consultant which was not agreed by Department and order u/s 161/205 was passed and tax demand amounting to Rs. 609.23 million including default surcharge of Rs. 99.11 million was raised which was discharged without prejudice to legal rights to appeal. Appeal was filed before CIR(A) against said order which was upheld vide order # 34 dated March 30, 2015. The Group filed an appeal before CIR(A) who annulled the impugned order passed by DCI(R) through its order no.34 dated March 30, 2015. The tax department has filed an appeal against the order passed by the CIR(A) before the ATIR. The appeal is pending before the ATIR."

Inland Revenue Department has issued refund amounting to Rs. 500 million from appeal effect of Tax Year 2013 in July, 2015. Further, IR Department has adjusted outstanding demand for tax year 2009, 2010 and 2011 at Rs. 10.8 million, 12.58 million and Rs. 56.37 million respectively against pending appeal effect of tax year 2013. As at December 31 2021, appeal effect amounting to Rs. 29.48 million is still pending with the Inland Revenue Department. Inland Revenue Department has filed an appeal before ATIR against the said order of the CIR(A) which is pending till to date.

The management and legal counsel are optimistic that ultimate outcome of the cases shall be decided in favor of The Group as ATIR has decided the appeals related to similar issue in previous years in favour of The Group.

22.1.5 While assessing the income and tax liability thereon for assessment years 2000-01, 2001-02 and 2002-03, Income Tax Department, AJK disallowed excess perquisites u/s 24(i) of the Income Tax Ordinance, 1979 (repealed) as inadmissible business expense of group. Disallowance of said expense increased taxable income for all the three years and tax liability was worked out accordingly which resulted in additional tax demand. The aggregate additional tax demand involved due to addition of excess perquisites to group's taxable income was Rs. 12.67 million (Assessment year 2000-01 to 2002-03 Rs. 1.46 million, Rs. 9.04 million, Rs. 2.17 million respectively).

In addition, group's assessments were also made at higher tax rate of 43% for assessment year 2000-01 and 2001-02 and at 45% for 2002-03 instead at the rate 5% being entire dividend income. These assessments at higher rates also multiplied group's tax liability for each assessment year.

Being aggrieved, group preferred appeal before CIR(A), Mirpur-AJK against the alleged assessment orders, group's appeals before CIR(A), Mirpur AJK were not upheld. Thereafter, group had challenged the orders of CIR(A) before Appellate Tribunal Inland Revenue, Mirpur AJK. The learned ATIR upheld all the appeals of The Group vide order # ITAT/969-73 dated August 20, 2009.

"Income Tax Department, AJK had filed reference against the order of ATIR-AJK before Honorable High Court of AJK. At present, Departmental references are still pending before High Court of Mirpur, Azad Jammu and Kashmir and fixed for final arguments on 29 April 2022. The Legal advisor expects that the matter will be decided in favour of group.

22.1.6 Assessment of The Group for assessment years 2000-01 and 2001-02 were finalized at tax liability of Rs. 141.06 million and Rs. 216.83 million respectively. Subsequently, above assessments were revised vide orders passed u/s 221 of the Income Tax Ordinance, 2001 on the grounds that surcharge at the rate 5% as per Part III of First Schedule of the repealed Ordinance was not levied on the tax worked out u/s 80-D of the repealed Ordinance, Accordingly, surcharge amounting to Rs. 7.05 million and Rs. 10.84 million was levied for assessment years 2000-01 and 2001-02 respectively. Group, being aggrieved filed appeals before CIR-A against above impugned departmental orders on the grounds that surcharge at the rate 5% was not leviable in the instant case as tax has been worked out u/s 80-D of the repealed Ordinance. However, CIR-A decided the appeals against group. Thereafter, group filed appeals before ATIR against above judgement of CIR-A which were also decided against group.

Subsequently, group filed reference applications before Honorable Sindh High Court, Karachi which has been decided in favor of group. Inland Revenue Department has filed civil appeals before Honorable Supreme Court of Pakistan which are pending adjudication. No next date for hearing has been fixed yet by the court. The Legal advisor expects that the matter will be decided in favour of group.

22.1.7 Inland Revenue Department initiated monitoring of withholding of taxes from Tax Years 2009 to 2013 vide notices issued u/s 161/205 of the Income Tax Ordinance, 2001.

Based on the reply submitted by group, IR Department passed orders u/s 161/205 of the Ordinance whereby tax demand amounting to Rs. 494.16 million was raised for above Tax Years (Tax Year 2009: Rs. 48.08 million, Tax Year 2010: Rs. 57.43 million, Tax Year 2011: Rs. 53.44 million, Tax Year 2012: Rs. 258.18 million and Tax Year 2013: Rs. 77.03 million). Without prejudice to the legal rights to appeal, group paid above demand under protest.

Being aggrieved, group filed appeals against above departmental orders before Commissioner Inland Revenue - Appeals, CIR(A) has vacated the orders passed by DCIR and directed the concerned DCIR to re-visit the case.

On the directive of CIR(A), DCIR issued notices afresh for above Tax Years. group referred those notices to its tax consultant for compliance. On the basis of reply submitted by group through consultant, DCIR passed revised orders for Tax Years 2009 to 2013 whereby tax demand of Rs. 403.18 million was created (Tax Year 2009: Rs. 58.88 million, Tax Year 2010: Rs. 70.01 million, Tax Year 2011: Rs. 64.09 million, Tax Year 2012: Rs. 100.38 million and Tax Year 2013: Rs. 109.82 million), group filed appeals against aforesaid orders before CIR(A). Tax demand on account of alleged short deduction on salary and incorrect CPRs and penalty / default surcharge has either been deleted or set-aside by CIR(A), group's appeals are pending before Appellate Tribunal Inland Revenue in respect of above Tax Years.

Further, Inland Revenue Department issued show cause notices for monitoring of withholding taxes on similar lines for Tax Year 2014 and 2015. On the basis of reply submitted by group, Inland Revenue Department passed orders whereby tax demand amounting to Rs. 449.94 million and Rs. 572.14 million was raised for the Tax Year 2014 and 2015 respectively. Above orders were subsequently rectified and revised tax demand of Rs. 212.86 million and Rs. 166.42 million was determined for Tax Year 2014 and 2015 respectively.

Without prejudice to the legal right to appeal, group has offered adjustment of tax demand for Tax Year 2014 from available refunds and tax demand for Tax Year 2015 was paid in cash.

Being aggrieved from the order of DCIR for tax year 2014 and 2015, group has filed an appeal before CIR(A) on alleged nonprovision of tax payment challans and levy of default surcharge and Penalty on account of absence of mens rea and also because of availability of significant tax refunds due to The Group during the default period. CIR(A) has set-aside the orders and directed taxation officer to revisit the issue and levy default surcharge and penalty, group had challenged tax recovery of Rs. 71.31 million and Rs. 11.35 million on arbitrary basis for alleged non provision of tax payment challans in respect of tax year 2014 and 2015 respectively. CIR(A) has remanded back the issue for adjudication being rectificatory matter. We have written to the taxation officer to pass appeal effect orders and evidence of tax refunds were also provided, however, appeal effect orders are not yet passed. The Legal advisors expects that there will be favourable outcomes of these appeals.

22.1.8 Additional Commissioner Inland Revenue, Audit Range-B, Zone-III, LTU, Karachi has served legal notice u/s 122 (9) of the Income Tax Ordinance, 2001 dated January 02, 2017 to group for tax year 2016 whereby certain issues regarding deduction claimed on account of provision for impairment in the value of investment properties, deduction claimed on account of gratuity and pension, deduction claimed on account of provision for impairment in shares, rationale for deduction of investment property related expenses, foreign tax credit u/s 103 of the Ordinance claimed in the annual tax return, taxation of dividend income as single basket income, etc. were confronted. Group has engaged tax consultant for responding said notice.

Subsequent to the reply filed by group through its counsel, ACIR proceeded to amend an assessment and passed an amended assessment order dated March 06, 2017 u/s 122 (5A) of the Income Tax Ordinance, 2001 whereby demand of Rs. 23.78 million was raised u/s 137 of the Income Tax Ordinance.

Since, group has pending refunds towards Inland Revenue Department, therefore; without prejudice to the legal right to appeal; group through its tax consultant in said case has requested to adjust the above demand against pending refunds.

Group filed appeal against the impugned order before CIR(A). Issue related to subjecting dividend income (Single Basket income) to normal tax rate is decided in favor of group whereas issues related to deduction claimed on account of real estate expenses. provision for impairment in value of shares and value of investment properties and provision for diminution in value of investment are decided against group. Further, issue of refund adjustment amounting to Rs. 220 million against pending appeal effect of tax year 2003 were remanded back to concerned ACIR. Inland Revenue Department as well as group filed appeals before ATIR against order of CIR(A) which are pending till to date. No date for the next hearing has been fixed till date.

22.1.9 Additional Commissioner Inland Revenue, Audit Range-B, Zone-III, LTU, Karachi has served legal notice u/s 122 (9) of the Income Tax Ordinance, 2001 dated March 13, 2017 to group for tax year 2015 whereby almost similar issues as stated in note 22.1.8 were raised. Subsequent to the reply filed by group through its counsel, ACIR proceeded to amend an assessment and passed an amended assessment order dated April 13, 2017 u/s 122 (5A) of the Income Tax Ordinance, 2001 whereby demand of Rs. 163.5 million was raised u/s 137 of the Income Tax Ordinance. In said order, ACIR has incorrectly adjusted Rs. 446.61 million against demand raised u/s 161 / 205 of the Ordinance.

The group, not in agreement with above order, filed application for rectification u/s 221 dated April 24, 2017 through tax consultant which was rejected by concerned ACIR vide letter dated April 28, 2017. Our tax consultant vide letter dated May 05, 2017 again requested for rectification of order. DCIR passed rectified order vide letter DC # 03/117 dated December 21, 2017 whereby refund of Rs. 316.74 million is determined as refundable to group.

The Group filed appeal against the impugned order before CIR(A). Issues related to subjecting dividend income (Single Basket income) to normal tax rate and disallowance on account of exchange loss related to foreign currency balances are decided in favor of group whereas issues related to deduction claimed on account of real estate expenses, provision for impairment in value of shares and provision for bad debts are decided against group. Further, issue of alleged tax adjustment of Rs. 446.61 million was remanded back to taxation officer. Inland Revenue Department as well as group filed appeals before ATIR against order of CIR(A) which are pending till to date. No date for the next hearing has been fixed till date.

22.1.10 Additional Commissioner Inland Revenue, Audit Range-B, Zone-III, LTU, Karachi has served legal notice u/s 122 (9) of the Income Tax Ordinance, 2001 dated December 31, 2014 to group for tax year 2012 whereby certain issues regarding reconciliation of commission expense between cash flow statement and monthly withholding tax statements, short withholding of tax under various provisions of the Ordinance, taxation of dividend income as single basket income, provision for IBNR, etc. were confronted. Tax consultant responded said notice on behalf of group. Additional information/explanation were also called vide letters dated February 24, 2015, September 22, 2015 and January 25, 2017. Subsequent to the reply filed by tax consultant ACIR proceeded to amend an assessment and passed an amended assessment order dated March 10, 2017 u/s122 (5A) of the Income Tax Ordinance, 2001 whereby outstanding refund for same year was utilized to adjust the demand of Rs. 32.67 million. After adjustment, balance refunds stands at Rs. 100.004 million.

group has filed appeal against the impugned order before CIR(A). Issue of subjecting dividend income (Single Basket Income) to normal tax rate, foreign tax credit claimed u/s 103, disallowance of provision for IBNR and disallowance of amount pertaining to investment arrangement between group and Bureau of Emigration and Overseas Employment has been decided by CIR(A) in favor of group vide order dated May 22, 2017. However, CIR(A) has decided the issue relating to disallowance of provision for impairment in value of shares against The Group. Further, issues of alleged non-deduction of tax on commission payments, payment for goods and prizes were remanded back to concerned taxation officer. Inland Revenue Department as well as group has filed cross appeal before Appellate Tribunal Inland Revenue against above order of CIR(A) which is still pending till to date. No date for the next hearing has been fixed till date.

22.1.11 Additional Commissioner Inland Revenue, Audit Range-B, Zone-III, LTU, Karachi also issued notices u/s 122 of the Ordinance to group related to tax years 2011, 2013 and 2014. Vide Said notices, ACIR confronted almost similar issues as stated at note 22.1.8 and 22.1.9, group engaged its advisor for responding these notices. Subsequently, ACIR passed amended orders whereby demand of Rs. 520.63 million was raised (Tax Year 2011: Rs. 56.37 million, Tax Year 2013 Rs. 107.12 million and Tax Year 2014: Rs. 357.14 million). Inland Revenue Department adjusted the demand related to tax year 2011 from pending appeal effect related to tax year 2013. Further, demand related to tax years 2013 and 2014 was adjusted by Inland Revenue Department from pending refund related to tax year 2015. group, being aggrieved from above orders of ACIR, filed appeals before CIR(A). Issues related to subjecting dividend income (Single Basket Income) to normal tax rate, addition on account of inter-office rent expense, provision for diminution in value of investments and tax on Bureau Fund has been decided in favor of group by CIR(A). However, issues related to deduction claimed on account of real estate expenses and provision for bad and doubtful debts are decided against SLIC. Further, issues of interest free loans to employees, alleged short withholding of tax on advertisement and training expenses and reduction in tax liability due to reduction in taxable surplus for tax years 2012 and 2013 were remanded back to concerned ACIR for re-adjudication. Inland Revenue Department as well as group filed appeals before ATIR against the orders of CIR(A). Further, on the directives of CIR(A), ACIR issued notice dated April 17, 2020 in respect of remand back issues in respect of tax year 2014, group has duly submitted relevant information along with supporting documents to the ACIR. The ACIR has not yet passed an order in respect of the same.

22.1.12 Additional Commissioner Inland Revenue, Audit Range-B, Zone-III, LTU, Karachi served notice u/s 122 of the Income Tax Ordinance, 2001 dated January 10, 2018 to group for tax year 2017. Vide Said notice, ACIR confronted issues like investment arrangement between group and Bureau of Emigration and Overseas Employment, deduction claimed on account of provision for diminution in value of investments, provision for impairment in the value of investment properties, provision for impairment in the value of shares, loans/ advances to employees and agents, short withholding of tax under various provisions of the Ordinance, group engaged the legal advisor for responding the notice.

Subsequently, ACIR passed amended order whereby demand of Rs. 480.25 million was raised, group, being aggrieved from above amended order, file appeal before CIR(A). Further, group, through its tax consultant, also file application for stay of tax demand vide letter dated April 05, 2018 along with application for out of turn hearing vide letter dated March 28, 2018 before CIR(A), Hearing before CIR(A) was held on April 26, 2018. CIR(A) vide order No. 6 dated May 03, 2018 decided issues which involves major tax impact at Rs. 357.1 million like tax on Bureau Fund, disallowance on account of inter-company rent expenses in favour of group. However, issue of disallowance on account of real estate expenses and provision against other receivables are decided against group. Further, issues of interest free loans to employees, alleged short withholding on training expenses and adjustment of tax liability against pending appeal effect for tax year 2010 were remanded back to concerned ACIR. Inland Revenue Department as well as group filed appeals before ATIR against order of CIR(A) which are pending till to date. No date for the next hearing has been fixed till date.

22.1.13 According to the Sindh Sales Tax on Services Act 2011, sales tax is payable on premium of life and health insurance policies written in the province of Sindh. The Punjab and Baluchistan Revenue Authorities have also introduced sales tax on life and health insurance premium effective from November 01, 2018 and July 03, 2015 respectively.

This being a collective issue of the industry, the Insurance Association of Pakistan (IAP) has actively taken up the matter with the provincial revenue authorities for the exemption on sales tax. The industry's main contention is that life insurance is not a service, but in fact, in sum and substance, a contingent contract under which payment is made on occurrence of an event, specified in the terms of contract or policy and thus is a financial arrangement. Superior courts in foreign jurisdiction have held that insurance is not a service.

In this relation, the legal advisors have also opined that an insurance contract is essentially a financial transaction, which is unrelated to the sale of any identifiable consumer goods or service, and as such, in leading jurisdictions, it has been widely held that insurance is not a service and hence, does not fall within the scope of taxability under the provincial sales tax laws.

Subsequently, life insurance companies collectively filed Constitutional Petitions (CPs) before Hon'ble High Courts of Lahore (writ petition no. 55421/2019) and Sindh (C.P. No. D.7677 of 2019) against the levy of sales tax on life and health insurance in Punjab and levy of sales tax on life insurance in Sindh respectively that are pending adjudication. As far as Baluchistan Revenue Authority (BRA) is concerned, no notice or communication has been received by The Group in this respect and hence, no petition was filed before any court.

The Hon'ble LHC in its order dated October 03, 2019 has restrained Punjab Revenue Authority (PRA) from taking any coercive measures against applicants. The Group has filed another petition at Hon'ble LHC against impugned show cause notice no. PRA/LIFE/PREMIUM/SLCP /1592 issued by the PRA on October 02, 2019. The Hon'ble LHC, in its order dated December 15, 2021, has directed that no final order shall be passed in pursuance of the impugned show cause by PRA and shall not take any coercive measures. This and the connected petitions are then disposed of accordingly.

Hearing in the main petition related to PRA i.e. WP. 55421 of 2019 was fixed for 28 February 2022 when the legal counsel partly argued the matter. The case was then adjourned to come up after the Eid holidays.

The Hon'ble SHC, in its interim order dated December 02, 2019, directed that the request of the petitioners, seeking exemption in terms of Section 10 of the Sindh Sales Tax Act, 2011, shall be considered by the Sindh Revenue Board (SRB), in accordance with the law. Further, the Hon'ble SHC through its interim order dated December 08, 2020 impleaded that the Federal Government be also added as one of the respondents.

Sindh Revenue Board (SRB) vide notification No.3-4/13/2020 dated June 22, 2020, has exempted life insurance from levy of service tax up to June 30, 2020 subject to the condition that person providing insurance services commences e-depositing the amount of Sindh sales tax due on such services from July, 2020 onwards. The exemption to health insurance has been extended by the SRB up to June 30, 2022, through notification no. SRB-3-4/17/2021 dated June 30, 2021.

Through the Khyber Pakhtunkhwa Finance Act, 2021, the exemption in respect of the sales tax on services of life and health insurance in the province of Khyber Pakhtunkhwa (KP) has been withdrawn from July 01, 2021. As a consequence, life insurance is taxable at the rate of 15% and health insurance is taxable at a reduced rate of 1% without any input tax adjustment. This withdrawal of the exemption was intimated by Khyber Pakhtunkhwa Revenue Authority (KPRA) on July 29, 2021 vide letter no. F.No. 7(10)/KPRA/ADC(HQ)/2021/12114. In reply, The Group most respectfully requested KPRA to exempt the levy of sales tax on life and health insurance vide letter no. F&A/KPRA/ST/47 Dated: 9th August, 2021. Moreover, in October 05, 2021, The Group sent a letter to the Ministry of Finance, Government of KP, in which The Group requested to allow the permanent exemption from sales tax on services under Khyber Pakhtunkhwa Sales Tax on Services Act, 2013.

In view of the opinion of legal advisor The Group has calculated estimated aggregated amount of sales tax liability amounting to Rs. 3,882.37 million (December 31, 2020: Rs. 2,082.07 million), which is calculated based on risk premium and excluding the investment amount allocated to policies.

22.1.14 Additional Commissioner Inland Revenue, Audit Range B, Zone-III, LTU Karachi served notice u/s 122(9) of the Ordinance dated November 26, 2019 to group in respect of tax year 2019. Vide above notice, ACIR confronted certain issues like deduction claimed on account of unrealized loss on investment, investment in value, investment related expenses, advances to employees at interest rate lower than benchmark rate and adjustment of tax liability against outstanding appeal effect of prior year.

Based on the reply filed by group through tax consultant, ACIR passed amended order u/s 122(5A) of the Ordinance dated March 13, 2020 and raised demand of Rs. 164.68 million.

Since group has pending refunds/appeal effects towards Inland Revenue Department, therefore group through its authorized representative filed application for stay of demand. Further, being aggrieved from above amended order, group also filed appeal before CIR-A. CIR(A) has passed order dated April 20, 2020 wherein issue related to deduction claimed on account of impairment in value of investment has been decided in favor of group. However, issue of disallowance on account of real estate expenses has been decided against group. Further, matters related to unrealized loss on financial assets, loans/advances to employees, adjustment of tax liability against prior year appeal effect has been remanded back to concerned ACIR for readjudication. Inland Revenue Department as well as group filed appeals before ATIR against order of CIR(A) which are pending till to date. No date for the next hearing has been fixed till date.

22.1.15 Additional Commissioner Inland Revenue, Audit Range B, Zone-III, LTU Karachi served notice u/s 122(9) of the Ordinance dated April 29, 2020 to group in respect of tax year 2018. Vide above notice, ACIR confronted certain issues like deduction claimed on account of unrealized loss on financial assets and investment property related expenses, advances to employees at interest rate lower than benchmark rate and difference between profit as per financial statements and as per tax return.

Based on the information/explanation submitted by group to tax authorities against above notice, ACIR passed an amended assessment order u/s 122 (5A) whereby tax refundable position of is determined Rs. 1,007.84 million instead of Rs.1,176.06 million for tax year 2018. The group has filed appeal before CIR(A) against above assessment order which is not yet fixed for hearing.

- 22.1.16 Additional Commissioner Inland Revenue, Audit Range B, Zone-III, LTU Karachi served notice u/s 122(9) of the Ordinance dated December 10, 2020 to group in respect of tax year 2020. Vide above notice, ACIR confronted certain issues like deduction claimed on account of investment property related expenses, advances to employees at interest rate lower than benchmark rate, difference between profit as per financial statements and as per tax return, alleged short withholding of tax on commission and advertisement/sales promotion, etc. Based on the information/explanation submitted by group to tax authorities against above notice, ACIR passed an amended assessment order u/s 122 (5A) whereby tax demand of Rs. 458.25 million was raised. Out of aforesaid tax demand, recovery of Rs. 306.04 million was not enforced by Inland Revenue Department as Lahore High Court has granted stay to Field Worker's Federation of Pakistan. Balance tax demand amounting to Rs. 152.21 million has been adjusted against tax refund pertaining to tax year 2012. The group has filed appeal before CIR-A against amended assessment order which is pending adjudication.
- 22.1.17 Various claims amounting to Rs. 62.88 million (2020:Rs. 93.08 million) has been lodged by various parties against the Group, the Group has not acknowledge these claims as the management considers that the Group is not liable to settle the amount.
- 22.1.18 The deemed assessment under section 120 of Income Tax Ordinance, 2001 of the Group have been finalized up to tax year 2020. Matters of disagreement exist between the Group and the tax authorities for the tax year 2009, 2011, 2012, 2013, 2014, 2015 and 2016. In prior years, the Commissioner has passed amended assessment orders for the these tax years under section 122(5A), wherein tax on dividend income has been charged at corporate tax rate by treating such income as business income of the Group under Fourth Schedule to the Ordinance. Further, certain disallowances were made in respect of provision for IBNR claims, non-withholding of tax on commission expenses and payment of certain expenses in cash. The management is contesting these matters with the tax authorities and has filed appeals with the Appellate Tribunal Inland Revenue (ATIR), the Honorable High Court of Sindh (the Court) and with the Commissioner Inland Revenue Appeals (CIRA) and is confident that these matters will be decided in favour of the Group. Consequently, no provision has been made in these financial statements in respect of the above matters.

For tax years 2009, 2013 and 2014, the ACIR has passed amended assessment order under section 122(5A) of the Income Tax Ordinance, 2001 wherein tax on dividend income has been charged at corporate tax rate by treating such income as business income of the Group under Fourth Schedule to the Ordinance. As a result of the amended assessment order for tax year 2009, demand of Rs. 4.63 million was created, for tax year 2013, demand of Rs. 1.79 million and for tax year 2014, demand of Rs. 18.58 million was created against which the Group has paid Rs. 9.74 million, the Group has filed appeals before CIRA and if the appeal is decided against the Group, a tax liability of Rs. 15.26 million would arise, however the management believes that the case will be decided in favour of the Group.

For tax years 2015 and 2016, the ACIR passed an amended assessment order under section 122(5A), wherein tax on dividend income has been charged at corporate tax rate by treating such income as business income of the Group under Fourth Schedule to the Ordinance. Further, certain disallowances were made in respect of non-withholding of tax on commission expenses and payment of certain expenses in cash. Consequently, tax demand of Rs. 2.30 million and Rs. 6.83 million was created respectively. Against the amended assessment order, an appeal was filed before the CIRA, who vide combined appellate order dated 21 November 2017 allowed relief in respect chargeability of dividend at corporate tax rates and levy of Worker's Welfare Fund whereas additions on account of non-withholding of tax commission expense and cash expenses made by the Group were confirmed, the Group has filed a further appeal before the ATIR on the issues confirmed by the CIRA. Moreover, the department has also filed appeal before the ATIR challenging the relief granted by the CIRA. If the appeal is decided against the Group, a tax liability of Rs. 9.12 million would arise, however the management believes that the case will be decided in favour of the Group.

During 2017, the ACIR issued notice dated 16 May 2017, under section 122(5A) for passing an amended order on certain issues for the tax year 2011. However, the Group has filed a writ petition before the Honorable High Court of Sindh challenging the validity of the notice being barred by limitation of time. The Court has granted an order and the said order is operating. Based on tax advisor opinion the management is confident of favourable outcome of the said appeal. Accordingly, no tax provision has been recorded in these financial statements.

The Deputy Commissioner Inland Revenue (DCIR), Enforcement & Collection Unit-3, Range-B, Zone III, Large tax payers Unit, Karachi finalized the monitoring proceedings 161/205 of the Income Tax Ordinance, 2001. The DCIR, while passing the order, levied tax on account of rent, insurance commission, re-insurance premium, insurance claims and payment of various expenses aggregating to Rs.16.64 million including default surcharge and penalty. Against the order, the Group filed an appeal before the CIR(A), wherein the CIR(A) deleted the tax demand against rent payments, remanded back the issues of insurance commission. insurance claims and payment of various expenses. Further, the CIR(A) confirmed the levy of tax in respect of re-insurance premium. Moreover, against the order of CIR(A), the Group filed an appeal before the ATIR which is pending adjudication.

- 22.1.19 Show-cause notice dated 19 December 2018 was instituted after the Group's audit for the tax periods from January 2015 to December 2015 was carried out under Section 28(2) of the Sindh Sales Tax on Services Act, 2011. The instant notice called upon the Group to show cause as to why not the Sindh sales tax amounting to Rs. 152.26 million may not be assessed as short payment of Sindh sales tax, the Group submitted various arguments, evidence and reconciliations. The Assistant Commissioner SRB vide Order-in-Original dated 13 November 2019 held that the Group has received re-insurance services from foreign reinsurance companies and is, therefore, liable to deposit the Sindh sales tax amount of Rs. 7.56 million along with penalty of Rs. 0.38 million, the Group being aggrieved preferred an appeal before the Commissioner Appeals - SRB. Various hearings have been conducted; however, the case is pending adjudication. The management is very confident with regard to the merits of the issue involved and suggest favorable outcome for instant case.
- 22.1.20 In year 2020, the Sindh Revenue Board through a show cause order dated 27th February 2020, raised a demand of Rs. 85.60 million on account of the short declaration of output tax amounting to Rs. 29.99 million, re-insurance services having sales tax impact of Rs. 43.48 million and commission received from re-insurance having a tax impact of Rs. 11.45 million including penalty of Rs. 0.68 million. These issues pertain to the tax period 2012 and 2013. In response to the aforesaid notice, the Group through its legal advisor filed a Constitutional Petition # D-1890/20 in the High Court of Sindh (HCS)challenging the aforesaid notice for having been issued after expiry of the specified period. In similar cases pending before the HCS, notices have been issued to respondents who have been restrained from passing any final adverse order. The appeal is pending before Honorable High Court of Sindh, Karachi, and management of the Group is confident that the ultimate outcome of this matter will be in favour of the Group, and accordingly, no provision is charged in these financial statements on account of these matters.
- During the year 2019, the Assistant Commissioner, Sindh Revenue Board ("ACSRB") had issued a show cause notice No. SRB-COM-I/Unit- 10/SNC/11/2018/000492 ("SCN") dated 22th June 2019, to the Group on various issues specified in the SCN including short payment of Sindh sales tax amount of Rs. 7.44 million. These issues pertain to the tax period 2011. In response to the aforesaid notice, the Group through its legal advisor filed a Constitutional Petition # D-4743 of 2019 in the High Court of Sindh (HCS) challenging the aforesaid notice and obtained interim stay order and case was decided in favor of SRB.

Subsequently the ACSRB fixed the date of hearing on similar SCN on which the Group has decided to challenge the decision of Sindh High Court in the Honorable Supreme Court of Pakistan. Meanwhile, the Group has also requested the ACSRB to extend the date of compliance for instant case. However, the ACSRB passed an Order in Original No. 309 of 2021 dated 01 July 2021 in urgency and whimsical manner which created a demand of Rs. 7.82 million inclusive of penalty. In this regard, the Group decided to file an appeal before the Commissioner Appeals, Sindh Revenue Board. The management cannot predict about its outcome with certainty, but strong believe that the merits of the issue involved suggest favorable outcome for instant case.

22.1.22 Subsequent to the year end, the Sindh Revenue Board through a show cause order No. SRB-COM-I/AC-10/lns./Alpha/2014-15/2022/27/74688 dated 18th January 2022 ("SCN"), was issued against the Group whereby it was observed that during scrutiny of the financial statements for the calendar years 2014 and 2015 the Group has ceded reinsurance premiums and also received commission from reinsurers. Accordingly, it was alleged that the Group has short paid Sindh Sales Tax of amounting to Rs. 48.39 million under section 23 (1) and (2) of the Sindh Sales Tax on Services Act, 2011.

The Group, being aggrieved by the aforesaid SCN, preferred filing petition before the Honorable High Court of Sindh. The Honorable High Court after hearing the submissions, granted stay against the show cause proceedings and directed SRB not to pass any final adverse order. The interim stay order vide C.P No. D-804 of 2022 dated 14 February 2022 was granted. Although, the management cannot predict about its outcome with certainty, but believe that the merits of the issue involved suggest favorable outcome for instant case.

"Subsequent to the year end, the Sindh Revenue Board through a show cause order No. SRB-COM-I/AC-10/Ins./AIC/2014-15/2022/81757 dated 27th January 2022, ("SCN") was issued against the Group whereby it was observed during scrutiny of the financial statements of the Group that the Group has written insurance premium worth Rs. 179.99 million which is taxable wherein Sindh Sales Tax (SST) amounting to Rs. 26.10 million for the tax periods from January 2015 to December 2015 is involved. It was further mentioned that the Group has written insurance premium worth Rs. 219.65 million wherein Sindh Sales Tax (SST) amount involved is Rs. 34.05 million for the tax periods from January 2014 to December 2014. The assessing officer alleged that the Group has failed to deposit the Sindh Sales Tax (SST) recoverable against cited taxable services and has also failed to declare the same in the Sindh Sales Tax (SST) returns. Further, it was alleged that the Group has claimed illegal/unlawful input tax adjustment amounting to Rs. 1.32 million on account of certain purchases which are inadmissible according to Section 15 and 15A of the Sindh Sales Tax (SST) on Services Act, 2011 ("the SSTSA, 2011"). Accordingly, the Group was required to show cause as to why Sindh Sales Tax (SST) amounting to Rs. 61.46 million may not be assessed under Section 23(1) and 23(2) of the SSTSA, 2011.

In this regard, the Group, being aggrieved by this SCN, filed petition before Honorable Sindh High Court (SHC) bearing CP No. 1166 of 2022. Sindh High Court (SHC) has suspended operation of impugned order till next date of hearing. Management is having a strong believe that the merits of the issue involved suggest favorable outcome for instant case.

### 22.2 Commitments

#### 22.2.1 Commitment in respect of operating leases

Commitment in respect of operating leases Not later than one year. Later than one year and not later than five year

Rupees	s in '000
154,200	171,500
-	-
154,200	171,500
546,000	446,000

2020

2020

2021

2021

### 22.2.2 Letter of Guarantee

22.2.3 The Group is committed in respect of capital expenditure contract aggregating to Rs. 627.5 million (2020: Rs. Rs. 100 million). There were no other commitments as at the balance sheet date.

### 23 **NET INSURANCE PREMIUM REVENUE**

# **Gross premiums**

Regular premium individual policies First year Second year renewal Subsequent year renewal Group policies with cash values Group policies without cash values Health insurance Less: experience premium refund

Non-life business Written Gross Premium **Total Gross Premiums** 

Rupees in 1000						
16,440,728	14,059,221					
11,141,186	9,348,287					
88,030,192	83,894,776					
46,037	45,312					
55,295,480	21,813,492					
-	-					
(8,473,272)	(9,746,456)					
162,480,351	119,414,632					
142,982	104,698					
162,623,333	119,519,330					

		2021 Rupees i	2020 n '000
	Less: Reinsurance Premiums Ceded	·	
	On individual life first year business	(97,763)	(40,314)
	On individual life second year business	(34,725)	(28,012)
	On individual life renewal business	(186,524)	(178,430)
	On Group policies	(399,957)	(149,962)
	-Less: Reinsurance commission on risk premium	27,304	16,626
		691,665	380,092
	Non-life business	(40.400)	(0.4.000)
	Less :Re-insurance premium ceded	(40,103)	(34,380)
	Net Premiums	161,891,565	119,104,858
24	INVESTMENT INCOME		
	Income from equity securities		
	Fair value through profit or loss account		
	- Dividend income	7,397,525	4,729,126
	Income from government and debt securities		
	Held to maturity		
	- Return on government and debt securities	88,762,505	82,538,312
		96,160,030	87,267,438
25	NET REALISED FAIR VALUE GAIN		
	ON FINANCIAL ASSETS		
	Fair value through profit or loss		
	Realized gain on equity securities	58,719	207,639
26	NET FAIR VALUE (LOSS) / GAIN ON FINANCIAL ASSETS AT FAIR		
	VALUE THROUGH PROFIT OR LOSS ACCOUNT		
	Net unrealized gain on investments at fair value through profit or		
	loss account	(8,486,344)	659,224
	Impairment in value	(2,010)	(6,208)
	Expense related to the appreciation on shares held by LICI	5,520	(28,096)
	Less: Investment related expenses	(82,864) (8,565,698)	(22,192) 602,728
		(0,000,090)	002,720
27	NET RENTAL INCOME		
	Rental income	1,204,538	1,060,590
	Less: Expenses of investment property	(789,653)	(501,072)
		414,885	559,518

Less: Reinsurance Recoveries

Claim related expenses

Net insurance benefit expense

Premium deficiency

10,737

14,410

98,065,866

1,705

(7,163)

(25,989)

13,715 64.706.987

<sup>29.1</sup> There are various cases pertaining to policyholders in relation to individual and group insurance policies, claiming amount due as per policy amounting to Rs. 553.30 million (December 31, 2020: 674.21 million) but the Corporation is of the view that such claims are not valid based on the criteria provided in the policy issued. In total there are 421 cases out of which 23 cases are in the Supreme Court of Pakistan, 223 cases are pending in different High Courts of Pakistan and remaining in the lower courts.

29.2	Claim Development Accident years Estimate ofultimate claims	2017	2018	2019	2020	2021
	costs:		F	Rupees in '000-		
	At the end of accident year	3,488,648	3,232,990	4,003,715	5,598,050	8,634,467
	One year later	5,020,472	4,771,556	5,816,639	6,845,896	-
	Two years later	5,226,767	4,895,197	6,170,910	-	-
	Three years later	5,274,564	5,015,383	-	-	-
	Four years later	5,293,713	-	-	-	-
	Current estimate of					
	cumulative claims	5,293,713	5,015,383	6,170,910	6,845,896	8,634,467
	Cumulative payments	(5,565,096)	(6,032,686)	(6,989,958)	(7,074,198)	(10,240,318)
		(271,383)	(1,017,303)	(819,048)	(228,302)	(1,605,851)
	Claim Prior to 2017					6,425,055
	Liability recognised in the					
	statement offinancial position					4,819,204

#### 30 **UNCLAIMED INSURANCE BENEFIT**

Circular 11 of 2014 dated May 19, 2014 issued by the Securities and Exchange Commission of Pakistan (SECP) has established requirement for all insurers to disclose age wise break up of unclaimed insurance benefits in accordance with format prescribed in the annexure to the said circular.

The unclaimed benefits are described in the circular as the amounts which have become payable in accordance with the terms and conditions of an insurance policy but have not been claimed by the policyholders or their beneficiaries. Such unclaimed amounts may fall into the following categories:

Description	Total Amount	1-6 Months	7-12 Months	13-24 Months	25-36 Months	Beyond 36 Months
			Rupees in	'000		
Unclaimed maturity benefits	10,221,898	6,951,195	1,121,769	1,228,717	920,217	-
Unclaimed death benefits	4,795,379	2,968,519	733,198	657,818	435,844	-
Unclaimed disability benefits	425,351	182,791	59,054	92,831	90,675	-
Claims not encashed	-	-	-	-	-	-
Other unclaimed benefits	39,021,796	10,491,422	10,191,834	11,232,988	7,105,552	-
	54,464,424	20,593,927	12,105,855	13,212,354	8,552,288	

#### 2021 2020 **ACQUISITION EXPENSES** 31 Note ----- Rupees in '000 -----Remuneration to insurance intermediaries on individual policies: - commission to agent on first year premiums 9,184,111 7,045,281 - commission to agent on second year premiums 1,660,417 1,288,341 - commission to agent on subsequent renewal premiums 3,248,820 3,116,500 - other benefits to insurance intermediaries 607,733 392,909 - branch overhead 3,267,127 3,009,559 31.1 17,968,208 14,852,590 Remuneration to insurance intermediaries on Group policies: 3,642 3,708 - commission - other benefits to insurance intermediaries 586 936 4,228 4,644 Other acquisition costs: - Stamp duty 1,909,498 1,638,921 - Initial medical fees 113,226 100,652 1,739,573 2,022,724 Non-Life business Acquisition expense 25,681 20,448 20,020,841 16,617,255

			2021	2020
33.1		lote -	Rupees ir	ו '000
	Business within Pakistan			
	Annual audit and half yearly review fee		2.650	0.404
	BDO Ebrahim & Co. Grant Thornton Anjum Rahman		3,650 5,388	2,484 3,853
	drait moment Anjum tannan		9,038	6,337
	BDO Ebrahim & Co.		825	650
	Grant Thornton Anjum Rahman	L	980 1,805	900 1,550
	Business Outside Pakistan		1,005	1,550
	Audit fee			
	Sajjad Haider and Co		5,597	2,306
		_	16,440	10,193
34	FINANCE COST			
	Lease finance charges		1,582	2,159
35	TAXATION			
	For the year			
	Current		837,075	747,189
	Deferred		1,878,411	970,520
	Fau the prior year		2,715,486	1,717,709
	For the prior year Current	1	209	329
	Deferred		-	-
			209	329
	Total income tax charge for the year	35.1	2,715,695	1,718,038
35.1	Relationship between tax expense and accounting profit			
	Profit before tax		9,449,941	5,921,410
	Tax at the applicable rate @ 29% (2020: 29%) Reconciliation:		2,740,483	1,719,579
	Education cess for the year		1,328	1,043
	Tax effect of minimum tax		(107)	-
	Recognition of prior year provision		267	329
	Others		(26,276)	(2,913)
	Tax expense for the year		2,715,695	1,718,038
36	EARNINGS PER SHARE			
	Profit (after tax) for the year		6,733,619	4,203,634
	Weighted average number of ordinary shares outstanding as at		Number	of shares
	year end		46,255	43,016
			Rup	ees
	Earnings per share		145.58	97.72
	The Crown has not issued any instrument which would dilute its basis somings		vo when evereined T	anniara tharais

The Group has not issued any instrument which would dilute its basic earnings per share when exercised. Therefore, there is no dilutive effect on earnings per share.

#### 37 REMUNERATION OF DIRECTORS AND EXECUTIVES

Chairm	Chairman/Chief Executive		Directors		Execu	utives
202	21 20	020	2021	2020	2021	2020
			Rs in	'000		
Fees	-	-	2,100	1,840	-	-
Managerial remuneration 22	,200	4,200	6,053	3,807	418,187	335,864
House rent allowance	-	-	4,996	1,715	212,518	149,344
Utilities	-	240	2,942	1,408	161,897	114,411
Leave encashment	700		-	-	-	-
Ex-gratia allowance	-	175	-	-	15	428
Rent and house allowance	-	-	-	-	3,268	-
Conveyance	-	-	-	-	45	43
Others	-	120	8,275	3,156	79,655	60,135
Entertainment	720	600	-	-	-	-
Staff provident fund	-	-	-	-	-	406
23	,620	5,335	24,366	11,926	875,585	660,631
Number of persons	2	2	14	11	246	246

- 37.1 In addition to the above, Chairman, Directors and Executives are also entitled to the Corporation maintained vehicles and mobile phone facility.
- 37.2 Fee paid to Non-Executive Directors during the year amounted to Rs. 2.11 Million (2020: Rs. 4.8 Million).
- 37.3 Chairman has taken charge as an additional duty as appointed by the ministry.

#### 38 TRANSACTIONS AND BALANCES WITH RELATED PARTIES

The Group has related party relationships with provident fund, pension fund scheme, gratuity fund, state owned profit oriented entities and its key management personnel.

Accrual of liability in respect of the funds are made annually. Remuneration to key management personnel are determined in accordance with the terms of their employment / appointment. Certain key management personnel are also provided with free use of the Group maintained vehicles and post retirement benefits in accordance with their entitlement under the terms of their employment.

The related parties also comprise subsidiaries, directors, key management personnel and employees' benefits funds. The Group in the normal course of business carries out transactions with various related parties. Amounts due from and to related parties, amounts due from chairman and executives directors are disclosed in the relevant notes.

# Terms and conditions of transactions with related parties

Transactions with related parties are made at arms length prices. There have been no guarantees provided or received for any related party receivables or payables.

Other material transactions and balances with related parties are given below:

Profit oriented state-controlled entities common ownership Investment in shares - State Bank of Pakistan PIBs deposited with State Bank of Pakistan

2021	2020
Rupees	s in '000
Aggre	egate
3,221	3,221
-	485,000

	2021	2020
	Rupees i	n '000
Staff retirement fund		
Contribution to provident fund	3,664	4,259
Contribution to pension fund	223,219	534,231
Contribution to funded gratuity	2,963	3,056
Expense charged for pension fund	1,339,421	1,056,614
Others - Transactions		
Remuneration to key management personnel	59,348	27,758
Others - Balances	101	4.400
Receivable from gratuity fund	181	1,180
Payable to retirement benefit obligations - net	3,483,729	2,094,747
Transactions with associated companies		
Dividend received during the year		
Fauji Fertilizer Company Limited	1,548,175	1,288,452
Sui Northern Gas Pipelines Company Limited	164,899	54,966
Security Papers Limited	45,203	45,203
Pakistan Reinsurance Company Limited-associated company (24.41%)	183,081	146,461
Pak Data Communication	1,248	756
Pak Cables Limited	20,091	-
Balances with related parties - common directorship		
Investment in Units:		
NIT Islamic Equity Fund	200,000	200,000
Balances with related parties - common directorship		
Investment in shares:		
Fauji Fertilizer Company Limited	19,698,121	21,317,038
Sui Southern Gas Company Limited	536,536	838,591
Sui Northern Gas Pipelines Company Limited	919,311	1,220,801
Pakistan Cables Limited	394,707	337,448
Security Papers Limited	602,148	889,034
Shahtaj Sugar Mills Limited	40,272	48,417
Pak Data Communication Limited	48,958	99,106
Premier Insurance Company Limited	32,519	26,552
Pakistan Reinsurance Company Limited-associated company (24.41%)	1,640,401	2,015,350
Arabian Sea Country Club Limited	5,000	5,000
PICIC Insurance Limited	4,208	6,234
Nina Industries Limited	4,500	4,500
Mirpurkhas Sugar Mills Ltd.	42,096	28,942

33	OLUMENTAL IN ORMATION
39.1	Revenue account by statutory fu

Revenue account by statutory fund	Statutory Funds				Aggregate	
	Pakistan Life Fund	Overseas Life Fund	Pension Fund	Accidental and Health Insurance Fund	Family Takaful	2021
For the year ended December 31, 2021			De in	1 '000		
Income			HS II	1 '000		
Premium less reinsurances	127,270,553	2,145,712	46,037	32,136,623	189,759	161,788,684
Rental income from investment property	412,385	-, ,	-	,, -	-	412,385
Net investment income	102,001,336	3,848,299	43,134	2,701,818	11,550	108,606,137
Total net income	229,684,274	5,994,011	89,171	34,838,441	201,309	270,807,206
Insurance benefits and expenditure						
Insurance benefits, including bonuses, net of reinsurance						
recoveries	69,185,780	2,452,456	22,713	26,376,942	-	98,037,891
Management expenses less recoveries	28,756,930	411,849	604	988,678	143,412	30,301,473
Total insurance benefits and expenditure	97,942,710	2,864,305	23,317	27,365,620	143,412	128,339,364
Excess/(Shortfall) of income over insurance benefits and expenditures	131,741,564	3,129,706	65,854	7,472,821	57,897	142,467,842
Net change in insurance liabilities ( other than outstanding claims)						
	(123,438,728)	(2,083,208)	10,160	(1,041,925)	(84,270)	(126,637,971)
Surplus/(deficit) before tax	8,302,836	1,046,498	76,014	6,430,896	(26,373)	15,829,871
Movement in policyholders' liabilities	123,438,728	2,083,208	(10,160)	1,041,925	84,270	126,637,971
Transfers to and from shareholders' fund						
- Surplus appropriated to shareholders' fund	(2,372,185)	(35,902)	-	_	-	(2,408,087)
- Capital returned to shareholders' fund		-	-	-	-	-
- Capital contributions from shareholders' fund	-	-	-	-	100,000	100,000
Net transfer to/from shareholders' fund	4 000 007 440	-	400 400	-	-	- 4 400 454 600
Balance of statutory fund at beginning of the year	1,099,097,119	23,294,315	436,128	5,284,382	39,664	1,128,151,608
Balance of statutory fund at end of the year	1,228,466,498	26,388,119	501,982	12,757,203	197,561	1,268,311,363

			Statutory Funds			Aggregate
Revenue account by statutory fund	Pakistan Life Fund	Overseas Life Fund	Pension Fund	Accidental and Health Insurance Fund	Family Takaful	2020
For the year ended December 31, 2020			Rs in	'000		-
Income Premium less reinsurances Rental income from investment property Net investment income Total net income	108,808,617 559,518 101,194,724 210,562,859	2,205,268 - 1,745,990 3,951,258	45,312 - 45,780 91,092	7,975,343 - 1,607,865 9,583,208	- - 11,170 11,170	119,034,540 559,518 104,605,529 224,199,587
Insurance benefits and expenditure Insurance benefits, including bonuses, net of reinsurance recoveries	56,084,643	2,301,149	20,717	6,281,917	<u>-</u>	64,688,426
Management expenses less recoveries  Total insurance benefits and expenditure	23,799,535 79,884,178	478,295 2,779,444	227 20,944	664,262 6,946,179	30,549 30,549	24,972,868 89,661,294
Excess/(Shortfall) of income over insurance benefits and expenditures	130,678,681	1,171,814	70,148	2,637,029	(19,379)	134,538,293
Net change in insurance liabilities ( other than outstanding claims)	(122,724,172)	(977,049)	46,478	(23,483)	-	(123,678,226)
Surplus/(deficit) before tax	7,954,509	194,765	116,626	2,613,546	(19,379)	10,860,067
Movement in policyholders' liabilities	122,724,172	977,049	(46,478)	23,483	-	123,678,226
Transfers to and from shareholders' fund - Surplus appropriated to shareholders' fund - Capital returned to shareholders' fund - Capital contributions from shareholders' fund Net transfer to/from shareholders' fund	(2,125,598)	(12,417) (650,000) -	- - -	- - -	- - -	(2,138,015) (650,000) -
Balance of statutory fund at beginning of the year	970,544,036	22,784,918	365,980	2,647,353	59,043	996,401,330
Balance of statutory fund at end of the year	1,099,097,119	23,294,315	436,128	5,284,382	39,664	1,128,151,608

Segmental results by line of business			Statutory Funds		A	Aggregate
Income	Pakistan Life Fund	Overseas Life Fund	Pension Fund	Accidental and Health Insurance Fund	Family Takaful	2021
Gross premium			Rs ir	ı '000		-
- First year	16,100,449	150,118	-	-	190,161	16,440,728
- Second year	10,974,249	166,937	-	-	-	11,141,186
- Subsequent year renewal Group policies with cash value	86,172,321	1,857,871 -	46,037		-	88,030,192 46,037
Group policies without cash value	14,808,378	_	-	40,487,101	_	55,295,479
Less experience premium refund	(161,973)	-	-	(8,311,300)	-	(8,473,273)
Total gross premiums	127,893,424	2,174,926	46,037	32,175,801	190,161	162,480,349
Less: reinsurance premiums ceded						
On individual life first year business	(56,190)	(1,993)	-	(39,178)	(402)	(97,763)
On individual life second year business On individual life renewal business	(34,725) (144,350)	(42,174)		_	-	(34,725) (186,524)
On group policies	(399,957)	(42,174)	_	-	_	(399,957)
Less : Reinsurance commission on risk premium	12,351	14,953	-	-	-	27,304
	(622,871)	(29,214)	-	(39,178)	(402)	(691,665)
Net Premiums	127,270,553	2,145,712	46,037	32,136,623	189,759	161,788,684
Rental income from investment property	412,385	-	-	-	-	412,385
Net investment income	102,001,336	3,848,299	43,134	2,701,818	11,550	108,606,137
Total net income	229,684,274	5,994,011	89,171	34,838,441	201,309	270,807,206
Insurance benefits and expenditures						
Claims, including bonuses, net of reinsurance recoveries						
Management expenses less recoveries	69,185,780	2,452,456	22,713	26,376,942	140 410	98,037,891 30,301,473
	28,756,930	411,849	604	988,678	143,412	
Total insurance benefits and expenditures  Excess/(Shortfall) of income over insurance benefits	97,942,710	2,864,305 3,129,706	23,317 65,854	27,365,620 7,472,821	143,412 57,897	128,339,364 142,467,842
Add : Policyholder liabilities at the beginning of year	1,057,342,674	19,589,00	131,214	75,001	_	1,077,137,889
Less : Policyholder liabilities at the end of year Surplus/(deficit) before tax	1,180,781,402 8,302,836	21,672,208 1,046,498	121,054 76,014	1,116,926 6,430,896	84,270 (26,373)	1,203,775,860 15,829,871
ourplus/(deficit) before tax	0,302,030	1,070,730	70,014	0,430,030	(20,575)	10,020,071
Segmental results by line of business			Statutory Funds		,	Aggregate
Segmental results by line of business			Statutory Funds	Accidental and		Aggregate
Segmental results by line of business	Pakistan Life Fund	Overseas Life Fund	Statutory Funds Pension Fund	Accidental and Health Insurance Fund		Aggregate 2020
		Fund	Pension Fund	Health Insurance	Family Takaful	
Income  Gross premium - First year	13,837,942	Fund 221,279	Pension Fund	Health Insurance Fund	Family Takaful	2020 - 14,059,221
Income  Gross premium  - First year  - Second year		Fund 221,279 190,364	Pension Fund	Health Insurance Fund	Family Takaful	2020 - 14,059,221 9,348,287
Income  Gross premium - First year	13,837,942	Fund 221,279	Pension FundRs ir	Health Insurance Fund 1 '000	Family Takaful	2020 - 14,059,221 9,348,287 83,894,776
Income  Gross premium - First year - Second year - Subsequent year renewal Group policies with cash value Group policies without cash value	13,837,942 9,157,923 82,069,311 - 4,333,980	Fund 221,279 190,364	Pension Fund	Health Insurance Fund  1 '000	Family Takaful	2020 - 14,059,221 9,348,287 83,894,776 45,312 21,813,492
Income  Gross premium  - First year  - Second year  - Subsequent year renewal Group policies with cash value Group policies without cash value Less experience premium refund	13,837,942 9,157,923 82,069,311 - 4,333,980 (242,287)	221,279 190,364 1,825,465 - -	Pension Fund	Health Insurance Fund 1 '000	Family Takaful	2020 14,059,221 9,348,287 83,894,776 45,312 21,813,492 (9,746,456)
Income  Gross premium  - First year  - Second year  - Subsequent year renewal Group policies with cash value Group policies without cash value Less experience premium refund Total gross premiums	13,837,942 9,157,923 82,069,311 - 4,333,980	Fund 221,279 190,364	Pension FundRs ir	Health Insurance Fund 1 '000	Family Takaful	2020 - 14,059,221 9,348,287 83,894,776 45,312 21,813,492
Income  Gross premium - First year - Second year - Subsequent year renewal Group policies with cash value Group policies without cash value Less experience premium refund Total gross premiums Less: reinsurance premiums ceded	13,837,942 9,157,923 82,069,311 - 4,333,980 (242,287) 109,156,869	221,279 190,364 1,825,465 - - - 2,237,108	Pension Fund	Health Insurance Fund 1 '000	Family Takaful	2020 14,059,221 9,348,287 83,894,776 45,312 21,813,492 (9,746,456) 119,414,632
Income  Gross premium  - First year  - Second year  - Subsequent year renewal Group policies with cash value Group policies without cash value Less experience premium refund Total gross premiums	13,837,942 9,157,923 82,069,311 - 4,333,980 (242,287) 109,156,869 (37,252)	221,279 190,364 1,825,465 - -	Pension Fund	Health Insurance Fund 1 '000	Family Takaful	2020 
Income  Gross premium  - First year  - Second year  - Subsequent year renewal Group policies with cash value Group policies without cash value Less experience premium refund Total gross premiums Less: reinsurance premiums ceded On individual life first year business On individual life second year business On individual life renewal business	13,837,942 9,157,923 82,069,311 4,333,980 (242,287) 109,156,869 (37,252) (28,012) (135,079)	221,279 190,364 1,825,465 - - - 2,237,108	Pension Fund	Health Insurance Fund 1 '000	Family Takaful	2020 14,059,221 9,348,287 83,894,776 45,312 21,813,492 (9,746,456) 119,414,632 (40,314) (28,012) (178,430)
Income  Gross premium  - First year  - Second year  - Subsequent year renewal Group policies with cash value Group policies without cash value Less experience premium refund  Total gross premiums  Less: reinsurance premiums ceded On individual life first year business On individual life renewal business On group policies	13,837,942 9,157,923 82,069,311 - 4,333,980 (242,287) 109,156,869 (37,252) (28,012) (135,079) (149,962)	221,279 190,364 1,825,465 - - - 2,237,108 (3,062) - (43,351)	Pension Fund	Health Insurance Fund 1 '000	Family Takaful	2020 14,059,221 9,348,287 83,894,776 45,312 21,813,492 (9,746,456) 119,414,632 (40,314) (28,012) (178,430) (149,962)
Income  Gross premium  - First year  - Second year  - Subsequent year renewal Group policies with cash value Group policies without cash value Less experience premium refund Total gross premiums Less: reinsurance premiums ceded On individual life first year business On individual life second year business On individual life renewal business	13,837,942 9,157,923 82,069,311 - 4,333,980 (242,287) 109,156,869 (37,252) (28,012) (135,079) (149,962) 2,053	221,279 190,364 1,825,465 - - 2,237,108 (3,062) - (43,351) - 14,573	Pension Fund	Health Insurance Fund 1 '000	Family Takaful	2020 14,059,221 9,348,287 83,894,776 45,312 21,813,492 (9,746,456) 119,414,632 (40,314) (28,012) (178,430) (149,962) 16,626
Income  Gross premium  - First year  - Second year  - Subsequent year renewal Group policies with cash value Group policies without cash value Less experience premium refund  Total gross premiums  Less: reinsurance premiums ceded On individual life first year business On individual life second year business On individual life renewal business On group policies Less: Reinsurance commission on risk premium	13,837,942 9,157,923 82,069,311 - 4,333,980 (242,287) 109,156,869 (37,252) (28,012) (135,079) (149,962) 2,053 (348,252)	221,279 190,364 1,825,465 - - 2,237,108 (3,062) - (43,351) - 14,573 (31,840)	Pension Fund	Health Insurance Fund 1 '000 17,479,512 (9,504,169) 7,975,343	Family Takaful	2020 14,059,221 9,348,287 83,894,776 45,312 21,813,492 (9,746,456) 119,414,632 (40,314) (28,012) (178,430) (149,962) 16,626 (380,092)
Income  Gross premium  - First year  - Second year  - Subsequent year renewal Group policies with cash value Group policies without cash value Less experience premium refund  Total gross premiums  Less: reinsurance premiums ceded On individual life first year business On individual life second year business On individual life renewal business On group policies Less: Reinsurance commission on risk premium  Net Premiums	13,837,942 9,157,923 82,069,311 4,333,980 (242,287) 109,156,869 (37,252) (28,012) (135,079) (149,962) 2,053 (348,252) 108,808,617	221,279 190,364 1,825,465 2,237,108 (3,062) - (43,351) - 14,573 (31,840) 2,205,268	Pension Fund	Health Insurance Fund 1 '000 17,479,512 (9,504,169) 7,975,343	Family Takaful	2020 14,059,221 9,348,287 83,894,776 45,312 21,813,492 (9,746,456) 119,414,632 (40,314) (28,012) (178,430) (149,962) 16,626 (380,092) 119,034,540
Income  Gross premium  - First year  - Second year  - Subsequent year renewal Group policies with cash value Group policies without cash value Less experience premium refund  Total gross premiums  Less: reinsurance premiums ceded On individual life first year business On individual life second year business On individual life renewal business On group policies Less: Reinsurance commission on risk premium  Net Premiums  Rental income from investment property	13,837,942 9,157,923 82,069,311 4,333,980 (242,287) 109,156,869 (37,252) (28,012) (135,079) (149,962) 2,053 (348,252) 108,808,617 559,518	221,279 190,364 1,825,465 2,237,108 (3,062) - (43,351) - 14,573 (31,840) 2,205,268	Pension Fund	Health Insurance Fund 1 '000 17,479,512 (9,504,169) 7,975,343 7,975,343	Family Takaful	2020 14,059,221 9,348,287 83,894,776 45,312 21,813,492 (9,746,456) 119,414,632 (40,314) (28,012) (178,430) (149,962) 16,626 (380,092) 119,034,540 559,518
Income  Gross premium  - First year  - Second year  - Subsequent year renewal Group policies with cash value Group policies without cash value Less experience premium refund  Total gross premiums  Less: reinsurance premiums ceded On individual life first year business On individual life second year business On individual life renewal business On group policies Less: Reinsurance commission on risk premium  Net Premiums  Rental income from investment property Net investment income	13,837,942 9,157,923 82,069,311 4,333,980 (242,287) 109,156,869 (37,252) (28,012) (135,079) (149,962) 2,053 (348,252) 108,808,617 559,518 101,194,724	221,279 190,364 1,825,465 2,237,108 (3,062) - (43,351) - 14,573 (31,840) 2,205,268 - 1,745,990	Pension Fund	Health Insurance Fund  1 '000  17,479,512 (9,504,169)  7,975,343   7,975,343   1,607,865	Family Takaful	2020 14,059,221 9,348,287 83,894,776 45,312 21,813,492 (9,746,456) 119,414,632 (40,314) (28,012) (178,430) (149,962) 16,626 (380,092) 119,034,540 559,518 104,605,529
Income  Gross premium - First year - Second year - Subsequent year renewal Group policies with cash value Group policies without cash value Less experience premium refund Total gross premiums Less: reinsurance premiums ceded On individual life first year business On individual life renewal business On individual life renewal business On group policies Less: Reinsurance commission on risk premium  Net Premiums Rental income from investment property Net investment income Total net income	13,837,942 9,157,923 82,069,311 4,333,980 (242,287) 109,156,869 (37,252) (28,012) (135,079) (149,962) 2,053 (348,252) 108,808,617 559,518	221,279 190,364 1,825,465 2,237,108 (3,062) - (43,351) - 14,573 (31,840) 2,205,268	Pension Fund	Health Insurance Fund  1 '000  17,479,512 (9,504,169)  7,975,343   7,975,343   1,607,865	Family Takaful	2020 14,059,221 9,348,287 83,894,776 45,312 21,813,492 (9,746,456) 119,414,632 (40,314) (28,012) (178,430) (149,962) 16,626 (380,092) 119,034,540 559,518
Income  Gross premium  - First year  - Second year  - Subsequent year renewal Group policies with cash value Group policies without cash value Less experience premium refund  Total gross premiums  Less: reinsurance premiums ceded On individual life first year business On individual life second year business On individual life renewal business On group policies Less: Reinsurance commission on risk premium  Net Premiums  Rental income from investment property Net investment income Total net income Insurance benefits and expenditures	13,837,942 9,157,923 82,069,311 4,333,980 (242,287) 109,156,869 (37,252) (28,012) (135,079) (149,962) 2,053 (348,252) 108,808,617 559,518 101,194,724	221,279 190,364 1,825,465 2,237,108 (3,062) - (43,351) - 14,573 (31,840) 2,205,268 - 1,745,990	Pension Fund	Health Insurance Fund  1 '000  17,479,512 (9,504,169)  7,975,343   7,975,343   1,607,865	Family Takaful	2020 14,059,221 9,348,287 83,894,776 45,312 21,813,492 (9,746,456) 119,414,632 (40,314) (28,012) (178,430) (149,962) 16,626 (380,092) 119,034,540 559,518 104,605,529
Income  Gross premium  - First year  - Second year  - Subsequent year renewal Group policies with cash value Group policies without cash value Less experience premium refund  Total gross premiums  Less: reinsurance premiums ceded On individual life first year business On individual life second year business On individual life renewal business On group policies Less: Reinsurance commission on risk premium  Net Premiums  Rental income from investment property Net investment income  Total net income  Insurance benefits and expenditures  Claims, including bonuses, net of reinsurance recoveries	13,837,942 9,157,923 82,069,311 - 4,333,980 (242,287) 109,156,869 (37,252) (28,012) (135,079) (149,962) 2,053 (348,252) 108,808,617 559,518 101,194,724 210,562,859	221,279 190,364 1,825,465 2,237,108 (3,062) - (43,351) - 14,573 (31,840) 2,205,268 - 1,745,990 3,951,258	Pension Fund	Health Insurance Fund 1 '000 17,479,512 (9,504,169) 7,975,343 7,975,343 1,607,865 9,583,208	Family Takaful	2020 14,059,221 9,348,287 83,894,776 45,312 21,813,492 (9,746,456) 119,414,632 (40,314) (28,012) (178,430) (149,962) 16,626 (380,092) 119,034,540 559,518 104,605,529 224,199,587 64,688,426
Income  Gross premium  - First year  - Second year  - Subsequent year renewal Group policies with cash value Group policies without cash value Less experience premium refund  Total gross premiums  Less: reinsurance premiums ceded On individual life first year business On individual life second year business On individual life renewal business On group policies Less: Reinsurance commission on risk premium  Net Premiums  Rental income from investment property Net investment income  Total net income  Insurance benefits and expenditures  Claims, including bonuses, net of reinsurance recoveries  Management expenses less recoveries	13,837,942 9,157,923 82,069,311 - 4,333,980 (242,287) 109,156,869 (37,252) (28,012) (1349,962) 2,053 (348,252) 108,808,617 559,518 101,194,724 210,562,859	221,279 190,364 1,825,465 2,237,108 (3,062) - (43,351) - 14,573 (31,840) 2,205,268 - 1,745,990 3,951,258  2,301,149 478,295	Pension Fund	Health Insurance Fund  1 '000  17,479,512 (9,504,169)  7,975,343  7,975,343  1,607,865  9,583,208  6,281,917 664,262	Family Takaful	2020 14,059,221 9,348,287 83,894,776 45,312 21,813,492 (9,746,456) 119,414,632 (40,314) (28,012) (178,430) (149,962) 16,626 (380,092) 119,034,540 559,518 104,605,529 224,199,587 64,688,426 24,972,868
Income  Gross premium  - First year - Second year - Subsequent year renewal Group policies with cash value Group policies without cash value Less experience premium refund  Total gross premiums  Less: reinsurance premiums ceded On individual life first year business On individual life second year business On individual life renewal business On group policies Less: Reinsurance commission on risk premium  Net Premiums  Rental income from investment property Net investment income Total net income  Insurance benefits and expenditures  Claims, including bonuses, net of reinsurance recoveries  Management expenses less recoveries  Total insurance benefits and expenditures	13,837,942 9,157,923 82,069,311 - - 4,333,980 (242,287) 109,156,869 (37,252) (28,012) (135,079) (149,962) 2,053 (348,252) 108,808,617 559,518 101,194,724 210,562,859 56,084,643 23,799,535 79,884,178	221,279 190,364 1,825,465 2,237,108 (3,062) - (43,351) - 14,573 (31,840) 2,205,268 - 1,745,990 3,951,258  2,301,149 478,295 2,779,444	Pension Fund	Health Insurance Fund  1 '000  17,479,512 (9,504,169)  7,975,343   7,975,343   1,607,865  9,583,208  6,281,917  664,262  6,946,179	Family Takaful	2020 14,059,221 9,348,287 83,894,776 45,312 21,813,492 (9,746,456) 119,414,632 (40,314) (28,012) (178,430) (149,962) 16,626 (380,092) 119,034,540 559,518 104,605,529 224,199,587 64,688,426 24,972,868 89,661,294
Income  Gross premium  - First year  - Second year  - Subsequent year renewal Group policies with cash value Group policies without cash value Less experience premium refund  Total gross premiums  Less: reinsurance premiums ceded On individual life first year business On individual life second year business On individual life renewal business On group policies Less: Reinsurance commission on risk premium  Net Premiums  Rental income from investment property Net investment income  Total net income  Insurance benefits and expenditures  Claims, including bonuses, net of reinsurance recoveries  Management expenses less recoveries	13,837,942 9,157,923 82,069,311 - 4,333,980 (242,287) 109,156,869 (37,252) (28,012) (1349,962) 2,053 (348,252) 108,808,617 559,518 101,194,724 210,562,859	221,279 190,364 1,825,465 2,237,108 (3,062) - (43,351) - 14,573 (31,840) 2,205,268 - 1,745,990 3,951,258  2,301,149 478,295	Pension Fund	Health Insurance Fund  1 '000  17,479,512 (9,504,169)  7,975,343   7,975,343   1,607,865  9,583,208  6,281,917  664,262  6,946,179	Family Takaful	2020 14,059,221 9,348,287 83,894,776 45,312 21,813,492 (9,746,456) 119,414,632 (40,314) (28,012) (178,430) (149,962) 16,626 (380,092) 119,034,540 559,518 104,605,529 224,199,587 64,688,426 24,972,868
Income  Gross premium  - First year - Second year - Subsequent year renewal Group policies with cash value Group policies without cash value Less experience premium refund  Total gross premiums  Less: reinsurance premiums ceded On individual life first year business On individual life second year business On individual life renewal business On group policies Less: Reinsurance commission on risk premium  Net Premiums  Rental income from investment property Net investment income Total net income  Insurance benefits and expenditures  Claims, including bonuses, net of reinsurance recoveries  Management expenses less recoveries  Total insurance benefits and expenditures	13,837,942 9,157,923 82,069,311 - - 4,333,980 (242,287) 109,156,869 (37,252) (28,012) (135,079) (149,962) 2,053 (348,252) 108,808,617 559,518 101,194,724 210,562,859 56,084,643 23,799,535 79,884,178	221,279 190,364 1,825,465 2,237,108 (3,062) - (43,351) - 14,573 (31,840) 2,205,268 - 1,745,990 3,951,258  2,301,149 478,295 2,779,444	Pension Fund	Health Insurance Fund  1 '000	Family Takaful	2020 14,059,221 9,348,287 83,894,776 45,312 21,813,492 (9,746,456) 119,414,632 (40,314) (28,012) (178,430) (149,962) 16,626 (380,092) 119,034,540 559,518 104,605,529 224,199,587 64,688,426 24,972,868 89,661,294
Income  Gross premium First year Second year Subsequent year renewal Group policies with cash value Group policies without cash value Less experience premium refund  Total gross premiums Less: reinsurance premiums ceded On individual life first year business On individual life second year business On individual life renewal business On group policies Less: Reinsurance commission on risk premium  Net Premiums Rental income from investment property Net investment income Total net income Insurance benefits and expenditures Claims, including bonuses, net of reinsurance recoveries  Management expenses less recoveries Total insurance benefits and expenditures Excess/shortfall of income over insurance benefits Add: Policyholder liabilities at the beginning of year	13,837,942 9,157,923 82,069,311 - 4,333,980 (242,287) 109,156,869 (37,252) (28,012) (135,079) (149,962) 2,053 (348,252) 108,808,617 559,518 101,194,724 210,562,859 56,084,643 23,799,535 79,884,178 130,678,681 934,618,503	Fund  221,279 190,364 1,825,465 2,237,108  (3,062) - (43,351) - 14,573 (31,840) 2,205,268 - 1,745,990 3,951,258  2,301,149 478,295 2,779,444 1,171,814 18,611,913	Pension Fund	Health Insurance Fund  1 '000	Family Takaful	2020  14,059,221 9,348,287 83,894,776 45,312 21,813,492 (9,746,456)  119,414,632 (40,314) (28,012) (178,430) (149,962) 16,626 (380,092) 119,034,540 559,518 104,605,529 224,199,587  64,688,426 24,972,868 89,661,294 134,538,293 953,459,626

39.2

### 39.3 Segment information of General Insurance

Following segment information prepared in accordance with the requirements of Insurance Ordinance, 2000 and the Insurance Rules, 2017 for Class of business wise revenues, results, assets and liabilities:

The class wise revenues and results are as follows:

2021	Fire and property damage	Marine, aviation and transport	Motor	Accident and health	Bond	Miscellaneous	Total
	(nup	ees 000 )					
Premium receivable (inclusive of Federal Excise Duty,	70.070	00.000	40.004	44.050		00 705	101 701
Federal Insurance Fee and Administrative Surcharge)	79,973	29,023	42,264	11,659	-	28,785	191,704
Less: Federal Excise Duty Federal Insurance Fee	4,990 350	2,767 239	4,477 324	- 2	-	2,969 192	15,203 1,107
Others	15	1,218	26	_		14	1,107
Gross written premium (inclusive of administrative surcharge)	74,618	24,799	37,437	11.657	-	25,610	174,121
Gross direct premium	34,216	22,986	31,530	11,655	-	18,973	119,360
Facultative inward premium	39,680	918	5,048	-	-	6,450	52,097
Administrative surcharge	722	895	859	2	-	187	2,665
	74,618	24,799	37,437	11,657	-	25,610	174,121
Insurance premium earned	59,259	25,696	31,898	11,735	-	14,394	142,982
Insurance premium ceded to reinsurers	(21,338)	(9,917)	(4,656)	-	(32)	(4,161)	(40,103)
Net insurance premium	37,921	15,779	27,242	11,735	(32)	10,233	102,878
Commission income	297	9	231	-	5	123	665
Net underwriting income	38,218	15,788	27,473	11,735	(27)	10,356	103,543
Insurance claims	6,452	(1,474)	(8,857)	(8,874)	6,425	. , ,	(15,533)
Insurance claims recovered from reinsurer	(7,974)		1,092		(3,855)		(10,737)
Net claims	(1,522)	(1,474)	(7,765)	(8,874)	2,570	(9,205)	(26,270)
Commission expense	(13,854)	(5,392)	(4,175)	(587)	0	(2,339)	(26,346)
Management expense	(34,247)	(11,382)	(17,182)	(5,350)	0	(16,778)	(84,939)
Premium deficiency expense  Net insurance claims and expenses	(49,087)	(18,248)	(29,123)	(14,654)	2,570	(2,397)	(1,705)
•				, , ,			(139,260)
Underwriting result	(10,869)	(2,460)	(1,650)	(2,919)	2,543	(20,363)	(35,717)
Net investment income							55,387
Other income							12,916 (3,241)
Other expenses Finance cost							(3,241)
Profit before tax						-	27,763
The bold of the						. =	27,700
	Fire and	Marine,		Accident and		l l	
2021	property	aviation and	Motor	health	Bond	Miscellaneous	Total
	damage (Rupo	transport					
Comment			44.000	11.001	455	05.007	101.070
Segment assets	66,520	32,663	44,339	11,931	455	35,367	191,276
Unallocated assets						-	886,330
	66,520	32,663	44,339	11,931	455	35,367	1,077,606
Segment liabilities	153,171	23,945	41,829	18,750	3,625	33,853	275,173
Unallocated liabilities						_	89,392
	153,171	23,945	41,829	18,750	3,625	33,853	364,564

Following are the major customers of the group segment that represents more than 10% of the business.

	202	21	202	20
Client Name	Gross Premium	%age of Premium	Gross Premium	%age of Premium
EFU General Insurance Limited - Multan Australian High Commission	28,989 11,568 40,557	17% 10%	6,414 12,485 18,900	6610% 12866%

2020	Fire and property	Marine, aviation and	Motor	Accident and	Bond	Miscellaneous	Total
	damage	transport		health	20114	- Interest and a second	10101
	(Rup	ees'000')					
Premium receivable (inclusive of Federal Excise Duty,	00.450	05.000	07.070	10.510	4.040	0.100	100 171
Federal Insurance Fee and Administrative Surcharge) Less: Federal Excise Duty / Sales Tax	33,152 3,738	25,920 2,414	27,873 3,277	12,542	1,819 222	8,168 880	109,474 10,531
Federal Insurance Fee	263	210	244	2	16	55	790
Others	33	996	57	-	6	20	1,112
Gross written premium (inclusive of administrative surcharge)	29,118	22,300	24,295	12,540	1,575	7,214	97,041
Gross direct premium	25,698	20,219	23,578	12,538	1,563	5,372	88,968
Facultative inward premium Administrative surcharge	2,865 555	1,337 788	(38) 756	- 2	- 12	1,715 127	5,879 2,240
Autililistrative surcharge	29,118	22,344	24,296	12,540	1,575	7,214	97,087
2020	Fire and property	Marine, aviation and	Motor	Accident and	Bond	Miscellaneous	Total
2020	damage	transport	IVIOLOI	health	Dona	Wilscellarieous	Total
		ees'000')					
Insurance premium earned	32,250	23,905	26,445	11,401	1,622	9,076	104,698
Insurance premium ceded to reinsurers	(18,633)	(8,818)	(3,554)		(109)	(3,266)	(34,380)
Net insurance premium	13,617	15,087	22,891	11,401	1,513	5,810	70,318
Commission income	246	7	113	-	19	43	429
Net underwriting income	13,863	15,094	23,004	11,401	1,532	5,853	70,747
Insurance claims	(15,358)	(8,102)	(12,367)	(11,226)	-	(4,659)	(51,713)
Insurance claims recovered from reinsurer Net claims	(10,957)	(408)	3,260 (9,107)	(11,226)	-	(90)	7,163 (44,550)
	, , ,					, , ,	
Commission expense Management expense	(7,675) (26,766)	(7,642) (20,498)	(2,986) (22,333)	. ,			(20,877) (89,203)
Premium deficiency expense	9,674	5,002	6,907	2,602	- (1,440	1,804	25,989
Net Insurance Claims and expenses	(35,725)	(31,649)	(27,518)	(20,720)	(1,560	) (11,470)	(128,641)
Underwriting result	(21,862)	(16,555)	(4,514)	(9,319)	(28)	(5,617)	(57,895)
Net investment income							59,882
Other income							6,808
Other expenses Finance cost							(3,666) (2,159)
Profit before tax							2,971
	FC 400	22.704	40.040	11.050	400	04.105	
Segment assets	56,480	33,794	43,349	11,952	488	24,105	170,167
Unallocated assets	FC 490	22.704	42.240	11.050	400	24.105	912,760
	56,480	33,794	43,349	11,952	488	*	1,082,927
Segment liabilities	207,064	21,447	34,766	15,967	9,034	14,077	302,356
Unallocated liabilities							80,453
	207,064	21,447	34,766	15,967	9,034	14,077	382,809
Segment Statement of financial position		Shareholders			Sh	nareholders	
	Statutory Funds	Fund	2021	Statuto	ry Funds	Fund	2020
Assets			Rs i				
Property and equipment	901,696	-		1,696	876,030	-	876,030
Investment property Investments	3,618,967 1,007,844,991	4,448,747	3,618 1,012,293		3,638,141 3,559,489	4,144,794	3,638,141 927,704,283
Loans secured against life insurance policies	151,464,401	-	151,464	1,401 129	,180,723	-	129,180,723
Insurance / reinsurance receivables Other loans and receivables	37,495,543 55,218,815	1,056,552	37,495 56,275	*	2,600,487 0,858,058	- 70,344	32,600,487 49,928,402
Taxation - payments less provision	3,547,747	-	3,547	,	3,769,038	70,344	3,769,038
Prepayments	99,466	-		9,466	78,774	-	78,774
Reinsurance recoveries against outstanding claims Salvage recoveries accrued	78,372 12	-	76	3,372 12	120,357 8	-	120,357 8
Deferred commission expense/acquisition cost	12,579	-		2,579	7,434	-	7,434
Cash & Bank Total assets	1,361,354,102	5,505,299	101,071		i,231,053 i,919,591	4,215,205	56,231,120 1,204,134,796
Liabilities	.,_0.,001,102	0,000,200	.,000,000	,	, , 2 0 1	.,,	,,,,,,,,,,,,,,,,,,,,,,,,,,,,,,,,,,,,
Insurance liabilities net of reinsurance recoveries	1,310,855,701	-	1,310,855		7,735,301	-	1,157,735,301
Retirement benefit obligations Deferred capital grant	3,483,729 15,886	-	3,483 15	3,729 2 5,886	2,094,747 36,957	-	2,094,747 36,957
Premium received in advance	5,576,324	-	5,576	5,324 8	,650,137	-	8,650,137
Insurance / reinsurance payables Deferred tax	575,782 1,600,380	1,878,937	575 3,479	5,782 9.317	604,454	1,600,906	604,454 1,600,906
Other creditors and accruals	26,982,151		26,982		2,795,534		22,795,534
Total Liabilities	1,349,089,953	1,878,937	1,350,968	3,890 1,191	,917,130	1,600,906	1,193,518,036

39.4

#### 40 MOVEMENT IN INVESTMENTS

At beginning of previous year Additions Disposals (sale and redemptions) Amortization of premium Reversal / Provision during the year Unrealized fair value gain

Held to Maturity	Fair value through profit or loss	Total
	Rs in '000	
825,877,078	101,827,204	927,704,282
363,789,774	4,396,522	368,186,296
(281,548,729)	(53,221)	(281,601,950)
6,491,040	-	6,491,040
-	(2,697)	(2,697)
-	(8,483,234)	(8,483,234)
914,609,163	97,684,574	1,012,293,738

#### 41 MANAGEMENT OF INSURANCE RISK AND FINANCIAL RISK

#### Insurance Risk 41.1

#### 41.1.1 Insurance contracts - classification

The Group maintains five statutory funds which are as follows:

- Pakistan Life Fund
- Overseas Life Fund
- Pension Fund
- Accidental and Health Insurance Fund
- Family Takaful Fund

Within the Pakistan Life Fund the business can be further classified as individual life conventional business, Group insurance business and a small amount of annuity business.

Most of the new individual life conventional policies written by the Group contain a Discretionary Participation Feature (DPF).

The Overseas Life Fund entirely consists of individual life conventional business. Most of the new business written under the overseas life fund contains a DPF.

The Pension Fund consists of funds administered under Group Pension Deposit Administration contracts.

The Accident and Health Insurance Fund consists of Group Health and Accident Insurance Contracts.

Family Takaful Fund is consist of individual family takaful business.

Considering all the five statutory funds together, the bulk of Group business consists of individual life conventional policies. Most of the remaining business consists of Group life insurance business. Group Health is a relatively new venture of the Group which started in 2012 and has yet to register any significant growth. The Group also offers some supplementary benefits attached in the form of riders to the individual life policies and the Group life contracts. Each of these classes of business are described in greater detail below.

#### 41.1.2 Contract details and measurement

The insurance contracts offered by the Group are described below:

# 41.1.2.1 Individual life policies

### Individual life conventional products

These are long term contracts with either level or single premiums. These plans generally provide death benefit on death during the tenure of the policy and a survival benefit either on the happening of certain contingencies or on the maturity of the policy. The premiums are payable only in the life time of the policyholder. In case of term insurance products there is no survival benefit.

### Universal life policies

Under these plans a certain amount is set aside from the premium for expenses and meeting the mortality cost and the remainder of the premium is invested to earn some investment return. Investment return is allocated to these products on an annual basis keeping in view the investment earnings of the Pakistan Life Fund.

# Term insurance policies

A few products of the Group are term insurance plans providing benefits only in case of death. Under these policies no benefit is due if the policy holder survives the duration of the policy. The Group sells both level term insurances and decreasing term insurances also known as mortgage protection plans.

### **Annuities**

The Group also has a small number of individual and Group life-annuities on its books. Under these contracts a periodic income benefit is payable to the insured life for as long as annuitant is alive. Besides, the Group offers annuity-certain plans under which periodic income benefit is payable for a stipulated period and is not dependent on the life of the policyholder.

### Supplementary riders

The Group offers various types of supplementary riders. Some of these riders offer additional life coverage, in some cases they offer accidental death and disability benefits. The benefits can take various forms such as lump sum payment or an income benefit or waiver of premiums due under the host policy contract.

## Insured event

Under the individual life insurance policies in most cases the insured event is either death or survival until the maturity date of the policy, except in case of term insurance where there is no maturity benefit. Under the annuity policies the Group is exposed to the risk of longevity. In this case the insured event is survival of the life insured for a long duration, exceeding the period normally expected under standard mortality tables.

In case of supplementary rider the insured event is either death or just accidental death or disability whether accidental or natural or both.

### Distribution channel

The individual life business of the Group is sold through its dedicated sales force which is present all over the country. This field force is organized under a two tier system consisting of sales representatives, and sales managers. Each sales sector headed by a sector head is further Grouped over 1000 area offices, more than 1,200 sector offices, 33 zones and 7 regional offices in addition to one zone for the Gulf Region. The Gulf zone has its own marketing team of sector heads, area managers and sales

The individual life policy holders of the Group come from all strata of society, with greater representation of the rural areas due to wider outreach of its field force. New policyholders have an average age of around 34 years.

# 41.1.2.2 Group life policies

### Basic coverage

The Group life policies are generally one year renewable term insurance contracts. In most cases they provide Group coverage to the employees of an employer. Some times the coverage is tied up with loans extended by the employer for house building or purchase of motor vehicles or other household items. In some cases Group policies are issued to lending agencies such as banks to provide Group coverage to their borrowers. There are also a small number of Group endowment policies which provide benefits identical to individual life policies but under the umbrella of a Group contract.

## Supplementary coverage

In many cases the Group policies also provide supplementary coverage which may include accidental or natural disability benefits and additional accidental death benefit. These riders also take the form of one year renewable term insurance policies.

### Insured event

Under the Group life insurance policies in most cases the insured event is death due to any cause. In case of supplementary coverage the insured event can include accidental death or disability or natural disability.

### Distribution channel

The Group insurance business is sold through four Group and pension zones of the Group. Each zone has its own marketing force consisting of sector heads who are full time salaried employees of the Group, however, some of the Group business is also procured through individual life field force of the Group.

Most of the lives covered under the Group insurance consist of industrial and office workers, civil servants and employees of Groups, banks, other financial institutions, armed forces etc.

# 41.1.2.3 Pension business

The pension portfolio of the Group consists of Group deposit administration pension contracts. These are long-term contracts providing pension benefits to the employees of the policyholder. Under these contracts, the Group does not retain any insurance risk apart from a nominal investment return guarantee. The services offered by the Group include benefit administration, funding advice and investment of the funds.

These contracts do not transfer any significant insurance risk from the policyholders to the Group. These are therefore by nature similar to investment contracts.

The distribution channel employed for the pension business is the same as for the Group insurance business.

The target market for this business is also similar to the target market for Group insurance business.

# 41.1.2.4 Group Health Business

In 2012, the Group entered the Health Insurance Market by signing an agreement with the Benazir Income Support Programme (BISP) authorities for providing Health Insurance to the beneficiaries enrolled under BISP Waseela-e-Sehat Programme. This contract terminated on June 30, 2015. However, settlement of the Equalization Reserve Fund (ERF) balance is still pending. Consequently, a provision for this has been kept in the Actuarial Reserves.

In the year 2015, the Group entered into two other agreements, namely Prime Minister's National Health Insurance Scheme (PMNHIS) and KPK Micro Health Insurance Scheme. However, no health cards were issued under either scheme in 2015. Therefore, no specific liability was kept for these contracts.

### Insured event

The PMNHIS and the KPK schemes are aimed at providing the underprivileged sector of the society the access to health care to cope with a variety of health shocks. The schemes provide in-patient health insurance facilities to enrolled families, subject to Rupee limits prescribed under the respective agreements.

# 41.1.3 Reserving method

# 41.1.3.1 Individual life policies

The Group values its individual life policy liabilities by a modified net level premium method. Under this method the Group's future obligations in respect of guaranteed sums assured and declared bonuses are discounted using a conservative interest basis. The policy liabilities are calculated by deducting from this amount the discounted value of future net premiums receivable under the valued policies, using a conservative basis for calculating the net premiums.

### 41.1.3.2 Universal life policies

For universal life policies the amount of reserve is equal to the actual accumulated value of the portion of premiums invested in the Pakistan Life Fund after accounting for the investment return allocated to these policies.

# 41.1.3.3 Group life policies

Group life business consists of short duration one year renewable term insurance policies. Besides, it contains a two year life insurance scheme for emigrants. It is the Group's policy to record only the earned premium in the revenue account. The Group holds reserve for claims incurred but not reported up to the valuation date and provision for experience refunds where applicable.

The Group also holds a premium deficiency reserve for this block of business. This reserve is calculated on the basis of the unearned premium reserve. The amount of this reserve reflects the view of the Appointed Actuary regarding the eventual loss ratio expected under Group insurance contracts.

# 41.1.3.4 Supplementary riders

For the supplementary riders attached to individual life policies the Group holds a reserve equal to one full year's premium due under these policies. On the other hand, the supplementary riders attached to the Group life policies are valued in the same way as the Group life policies themselves.

### 41.1.3.5 Pension plans

The Group holds a reserve equal to the market value of the assets backing the pension business statutory fund. Classification of the Government bonds held by this statutory fund as Held to Maturity means that they are valued on an IRR basis, which is currently less than their market value.

### 41.1.3.6 Reserves for outstanding claims

The Group holds a reserve for all claims which have been reported but are still outstanding at the reporting date. Another estimated reserve is kept within the actuarial liability for claims which have been incurred but have not yet been reported. The pattern of time lag in reporting of claims observed in previous years is used as a means of estimating as accurately as possible the liability expected to arise from the incurred but not reported claims using the chain ladder method of estimation.

### 41.1.3.7 Liability adequacy test

The adequacy of liability held by the Group has been tested using an alternative reserving method based upon realistic estimates of future mortality, expenses, lapses and investment return. Based on the results of this test the Appointed Actuary considers that the liability being kept by the Group is adequate.

### 41.1.3.8 Reinsurance contracts held

The Group reinsures its Pakistan business under a surplus treaty arrangement. Under this arrangement any insurance risk on a particular life which exceeds the retention is automatically ceded to the reinsurer. The retention level is fixed by the Group at a level which it considers optimum and safe.

There is a similar surplus treaty arrangement for reinsurance of the Group's Gulf business. The retention level of the Gulf business is fixed by the Group which it deems to be safe for that business.

Under both these treaties the re-insurer is not under an obligation to reinsure certain high sum assured cases which exceed the obligatory limit of the reinsurer as specified in the respective treaty. Such cases are reinsured by the Group on a facultative basis.

The reinsurers of the Group are highly rated companies with a sound credit record.

Primarily, reinsurance assets are amounts due from reinsurers with respect to recoveries under claims and profit commission. Reinsurance recoveries are measured according to the terms and conditions of the reinsurance contracts.

Reinsurance liabilities consist of amounts due to reinsurers on account of reinsurance premiums due which are measured according to the terms of the arrangements.

The Group assesses impairment on its reinsurance assets on a regular basis to identify any losses in recoveries. As of now, the Group's all reinsurance assets are due from re-insurers with a credit rating of "A or above". The reinsurers maintain a sound credit history and hence no impairment provision is required.

#### Accounting estimates and judgments and process used for deciding assumptions 41.1.4

### 41.1.4.1 Mortality and disability

Due to nature of its business the Group is exposed to the risk of mortality. The reserving basis utilizes a conservative estimate of mortality. The Group carries out a continuous mortality investigation of its individual life and Group life business to assess the actual level of mortality experienced by it. The result of this study utilized to ascertain the safety margin built into its reserving basis and the mortality level to be utilized for testing the adequacy of its liability.

The Group also has a small exposure to disability risk covered by some of its supplementary contracts. The Group constantly monitors its disability experience and an investigation is carried out whenever it feels that there is an adequate data for arriving at credible results.

### 41.1.4.2 Investment income

Due to the long term nature of its individual life policies the Group is exposed to the risk of adverse fluctuations in interest rates. In particular a long term declining trend in the interest rates can produce a financial strain for the Group. To some extent this risk is mitigated by the Group's policy to match the duration of its assets with the duration of its liabilities, whenever this is possible. The reserving basis employed by the Group for valuing its liabilities contains adequate safeguards to counter any residual interest rate risk.

The past trend in returns available on Government bonds and the relationship of these returns to other financial variables such as inflation rate and short term interest rates is constantly analyzed to form an opinion regarding the investment returns expected to be earned in the future on a medium term and long term basis. These estimates are utilized in testing the adequacy of liabilities on a realistic basis.

### 41.1.4.3 Expenses

The Group is also exposed to the risk of management expenses being beyond the permissible limits or increase in expenses at a pace faster than expected. The Group carries out an annual expense analysis to keep track of its expenses. The result of this study is utilized in the estimation of liability under realistic assumptions to ensure the adequacy of the reserves being held.

# 41.1.5 Frequency and severity of claims

### 41.1.5.1 Frequency

Since the Group covers a large number of lives from diverse backgrounds, which are geographically spread all over the country, the frequency of claims is normally expected to remain relatively stable over time due to the law of large numbers. However, the frequency can be affected in case there is a variation in the mortality rates experienced by the Group of lives insured by the Group. An unusual catastrophic event such as a disease epidemic, flash floods or a major earthquake can produce a sudden spike in the frequency.

### 41.1.5.2 Severity

To some extent the Group is protected from isolated large claims because the liability for any claim exceeding its retention level is automatically passed on to the reinsurer under the existing treaty arrangements. However, there is also the risk of a large number of small claims occurring due to a catastrophic event. Exposure to catastrophic events is also dependent upon the concentration of risk.

The Group is represented by 33 zones which are spread out all over the country. However, as the population of the country is concentrated more in the Punjab and Sindh provinces, the business distribution of the Group naturally reflects the same pattern. Nearly 88 % of the Group's business emanates from these two provinces.

In addition, there is also some concentration of risk due to the nature of Group business. These policies are typically issued to an employer for coverage of all the persons in their employment. Normally, the employees of an employer are distributed over one or more establishments maintained by the employer's business. This produces local concentration of risk wherever such establishments happen to exist. Furthermore, a large number of such establishments can exist in a small geographical area such as an industrial zone or the business district of a major city.

#### 41.1.6 Sources of uncertainty in estimation of future benefit payments and premium receipts

There are many theoretical reasons giving rise to uncertainty in estimation of future benefit payments and premium receipts.

Generally, mortality rates for a large segment of the population are quite stable from year to year but mortality is dependent upon a number of factors. Unhygienic living conditions, inadequate health care facilities, prevalence of general stress in society or emergence of epidemic disease are some socio-economic reasons which may give rise to an adverse trend in mortality rates.

Life insurance also serves as a channel for savings. However, in times of economic recession the savings rate can fall. This can reflect upon the Group in the form of lower new business growth and higher lapse rates of existing policies.

#### 41.1.7 Management of insurance risk

The insurance law has laid down some minimum criteria for insurance risk management, which is mandatory for all insurers. This includes guidance regarding minimum capital requirement for insurers, requirement to submit a financial condition report on an annual basis, minimum reserving basis for the financial condition report, minimum solvency requirements and requirement to match the currency of assets and liabilities. Also the law lays down certain restrictions on the assets that may be counted as admissible assets, prescribes guidelines for valuation of assets and liabilities, prescribes reinsurance arrangements and prescribes guidelines for investment of funds.

The Group's strategy for management of insurance risk meets the minimum standards laid down by the law in addition to certain other practices which are specified by the Group.

# 41.1.7.1 Financial risk

#### a) Interest risk

The Group values its liabilities at the rate of 3.75% per annum, which is a requirement prescribed by the SECP. However, the actual return earned by the Group is much more than this. This large gap between the valuation discount rate and the market rate ensures that there is an adequate margin for the Group to absorb any impact of adverse fluctuation in the interest rates.

As a further security mechanism all the guaranteed liabilities of the Group are fully backed by the combined value of cash in hand, Government bonds and policy loans. The first two of these asset classes are by definition risk free. Also the policy loans are fully backed by the cash values of the underlying policies. Hence this asset class also does not carry any default risk.

The practice of valuing the assets Held to Maturity by the IRR method precludes any possibility of sudden changes in the investment return for which credit is taken in the accounts. This stability in the returns add another layer of security against interest risk.

#### b) Expense risk

Expense risk is the risk that the actual expenses of the Group will exceed the expense margins built in the premium rates. To cover this risk, a specific provision is kept in the actuarial reserves.

### c) Mortality risk

The mortality used in the reserving basis is the mortality prescribed by the SECP, which is the SLIC 2001-2005 table. Due to advancement in health care technology the current mortality levels are lower than the mortality rates of this table. Hence, the reserving basis has adequate margins for absorbing the impact of adverse fluctuation in mortality.

### Surrenders risk d)

The reserving basis used by the Group does not assume any surrenders. However, the Group ensures that the reserves kept by it for each policy are more than its surrender value. This ensures that the Group does not suffer any adverse impact in case any policies are surrendered.

#### Inflation risk e)

To a certain extent some inflation risk is already built into the reserving basis, since the average premium size and the average sum assured per policy tends to increase in line with inflation. Also at each actuarial valuation date the Appointed Actuary reviews the special provisions required to be kept as described under the heading Expense risk, keeping in view the expense level of the Group on the valuation date. This provides a mechanism of adjusting for any unanticipated movements in the inflation rate.

#### f) Catastrophe risk

The business of the Group is spread all over the country. However the insurance penetration rate in the country is still very low. This means that for any localized segment of the population only a small proportion of the people would be covered under life insurance. The proportion covered by the Group's policies is expected to be even smaller. As a result any localized catastrophic event is not expected to have any significant impact on the Group.

The situation is a bit different on the Group insurance side where there is a higher concentration of risk because by its very nature this business often covers a large number of persons located within a restricted geographical area, such as a building or a factory premises.

This risk is mitigated to an extent due to the presence of reinsurance cover for the individual and Group policies. In addition the premium rates of the Group are designed to adequately cater for this risk. Premium deficiency reserve held by the Group for its Group business provides an extra layer of security against this risk.

#### Currency risk g)

The Group deals in only one currency within Pakistan. Hence, this risk is non-existent for the Pakistan Life Fund.

In case of the Gulf business the Group writes business in UAE Dirhams and US Dollars. The exchange rate parity between these two currencies is relatively stable. Also, there is a high degree of matching between the assets and liabilities in these two currencies.

The effect of fluctuation of currency risk up to 10% on the net assets to the revenue account will be as follows:

December 31, 2021
10% increase
10% decrease
December 31, 2020
10% increase

UAE Dirhams	US Dollars
766,319	1,894,072
(766,319)	(1,894,072)
662,531	1,664,787
(662,531)	(1,664,787)

### 41.1.7.2 Credit risk and asset risk

10% decrease

Management of credit risk and asset risk deals with risks emanating from the assets side of the balance sheet. Management of this risk has already been adequately explained under the heading "Financial risk management objectives and policies". Hence, no further explanation is deemed to be necessary.

### 41.1.7.3 Operational risk or pricing risk

The Group utilizes industry recognized underwriting practices to ensure that only standard risks are written on standard rates. Any sub standard risks identified during the underwriting process are charged suitable extra premiums. This ensures fair and equitable treatment between various risk categories and helps in keeping its standard rates competitive by the insurance industry standards.

This practice also protects the Group against the risk of large number of sub-standard impaired lives accumulating on its policy portfolio, since extra premium automatically charged to commensurate with such risk.

For lives which are otherwise uninsurable, the Group offers a special product line known as the non-declinature scheme. Individuals who are unable to obtain insurance cover due to their poor state of health can choose to obtain cover under this scheme, which bypasses normal underwriting in return for a suitable extra premium and waiting period.

#### 41.1.8 Sensitivity analysis

Mortality rates and the discounting factor are the two most significant variables which can have an impact on the policyholder liabilities. The Group has tested the sensitivity of its liabilities to both these variables which is as follows:

Variable	Quantum of Change	% change in liability
Increase in mortality	10%	0.10%
Decrease in mortality	10%	-0.10%
Increase in discount rate	0.5% addition in rate	-3.94%
Decrease in discount rate	0.5% reduction in rate	4.15%

According to the Life Insurance (Nationalization) Order, 1972, any increase or decrease in the actuarial surplus is shared by the policyholders and the Government as the sole shareholder in the ratio of 97.5% and 2.5% respectively.

#### 41.2 Financial risk

The Group is exposed to variety of financial risks: market risk (comprising interest rate risk, currency risk, and other price risk), credit risk and liquidity risk in relation to the financial statements on its balance sheet. The Group's risk management program is geared to ensure the survival of the Group as a going concern in the face of all sources of significant identifiable financial risks. It focuses on the unpredictability of financial markets and seeks to minimize potential adverse effects on the Group's financial performance.

The Board of Directors has the overall responsibility for establishment and oversight of the Group's risk management framework and is responsible for developing risk management policies and its monitoring.

41.2.1

					2021			
		Int	erest / Markup beari	ng r	Non-int	erest / Non-markup	bearing	
		Maturity up to one year	Maturity after year	Sub total	Maturity up to one year	Maturity after year	Sub total	Total
Financial Assets	Note				(R upees in '000)			
Investments								
Equity securities	7	_	_	_	89,130,282	_	89,130,282	89,130,2
Government securities	9	124,235,808	786,281,760	910,517,568	-	_	-	910,517,5
Debt securities	10	-	4,091,596	4,091,596	_	-	_	4,091,5
Mutual funds	8				8,554,292	-	8,554,292	8,554,
Loans secured against life insurance								
policies		-	151,464,401	151,464,401	-	-	-	151,464,
Insurance / reinsurance receivables	11	-	-	-	37,121,410	374,133	37,495,543	37,495,
Loans and other receivables	12	-	-	-	54,887,398	-	54,887,398	54,887,
Cash & bank	14	62,408,721	8,107,351	70,516,072	30,555,441		30,555,441	101,071,
As at December 31, 2021		186,644,529	949,945,108	1,136,589,637	220,248,823	374,133	220,622,956	1,357,212,
					2021			
		Int	erest / Markup beari	na		erest / Non-markup	bearing	
		Maturity up to one	Maturity after year	Sub total	Maturity up to one	Maturity after year	Sub total	Total
		year			year			
	Note				(R upees in '000)			
Financial Liabilities								
Insurance liabilities	17	-	-	-	54,326,218	1,256,529,483	1,310,855,701	1,310,855
Insurance / reinsurance payables	20	-	-	-	575,782	· · · · · · · -	575,782	575
Other creditors and accruals	21	-	-	-	26,961,059	-	26,961,059	26,961
As at December 31, 2021		-	-	-	81,863,059	1,256,529,483	1,338,392,542	1,338,392
Off Balance Sheet Financial Instrument								
As at December 31, 2021		186,644,528	949,945,108	1,136,589,637	138,385,763	(1,256,155,350)	(1,117,769,587)	18,820,
					2020			
		Int	erest / Mark up bear	ing		erest / Non-mark up	bearing	
		Maturity up to one year	Maturity after one year	Sub total	Maturity up to one year	Maturity after one year	Sub total	Total
	Note		·		(Pupose in 1000)			
Financial Assets	MOLE							
					(			
					(			
Investments	7				, ,			
Investments Equity securities	7	201 450 466	- 620, 762, 260	-	93,141,078	-	93,141,078	93,141
Investments Equity securities Government securities	9	201,459,466	- 620,763,268	<u>-</u> 822,222,734	, ,	- -		93,141 822,222
Investments Equity securities Government securities Debt securities	9 10	· -	3,654,344	- 822,222,734 3,654,344	93,141,078 - -	- - - -	93,141,078 - -	93,141 822,222 3,654
Investments Equity securities Government securities Debt securities Mutual funds	9 10 8			<u>-</u> 822,222,734	, ,	- - - -	93,141,078	93,141 822,222 3,654
Investments Equity securities Government securities Debt securities Mutual funds Loans secured against life insurance	9 10 8	· -	3,654,344	- 822,222,734 3,654,344	93,141,078 - -	- - - -	93,141,078 - -	93,141 822,222 3,654 8,686
Investments Equity securities Government securities Debt securities Mutual funds Loans secured against life insurance policies	9 10 8	-	3,654,344	- 822,222,734 3,654,344 - -	93,141,078 - -	- - - - 422,587	93,141,078 - - - 8,686,127	93,141 822,222 3,654 8,686 129,180
Investments     Equity securities     Government securities     Debt securities     Mutual funds Loans secured against life insurance policies Insurance / reinsurance receivables	9 10 8	14,617,187	3,654,344	822,222,734 3,654,344 - - 129,180,723	93,141,078 - - 8,686,127	-	93,141,078 - - 8,686,127	93,141 822,222 3,654 8,686 129,180 32,600 49,928
Investments     Equity securities     Government securities     Debt securities     Mutual funds Loans secured against life insurance policies insurance / reinsurance receivables Other loans and receivables	9 10 8	14,617,187	3,654,344	822,222,734 3,654,344 - - 129,180,723	93,141,078 - 8,686,127 - 32,177,900	- 422,587	93,141,078 - - 8,686,127 - 32,600,487	93,141 822,222 3,654 8,686 129,180 32,600 49,928
Investments     Equity securities     Government securities     Debt securities     Mutual funds Loans secured against life insurance policies insurance / reinsurance receivables Other loans and receivables	9 10 8 11 12	14,617,187 -	3,654,344 - 114,563,536 -	822,222,734 3,654,344 - 129,180,723	93,141,078 - - 8,686,127 - 32,177,900 49,928,402	- 422,587	93,141,078 - - 8,686,127 - 32,600,487 49,928,402	93,141 822,222 3,654 8,686 129,180 32,600 49,928 56,231
Investments     Equity securities     Government securities     Debt securities     Mutual funds Loans secured against life insurance policies Insurance / reinsurance receivables Other loans and receivables Cash and Bank	9 10 8 11 12	14,617,187 - 31,079,697	3,654,344 - 114,563,536 - 10,245,891	822,222,734 3,654,344 - 129,180,723 - 41,325,588	93,141,078 8,686,127 32,177,900 49,928,402 14,905,532 198,839,039	- 422,587 - -	93,141,078 - - 8,686,127 - 32,600,487 49,928,402 14,905,532	93,141, 822,222, 3,654, 8,686, 129,180, 32,600, 49,928, 56,231,
Investments     Equity securities     Government securities     Debt securities     Mutual funds Loans secured against life insurance policies Insurance / reinsurance receivables Other loans and receivables Cash and Bank	9 10 8 11 12	14,617,187 - 31,079,697 247,156,350	3,654,344 - 114,563,536 - 10,245,891 749,227,039	822,222,734 3,654,344 - 129,180,723 - 41,325,588 996,383,389	93,141,078 - 8,686,127 - 32,177,900 49,928,402 14,905,532 198,839,039 2020	422,587 - - 422,587	93,141,078 - 8,686,127 - 32,600,487 49,928,402 14,905,532 199,261,626	93,141, 822,222, 3,654, 8,686, 129,180, 32,600, 49,928, 56,231,
Investments     Equity securities     Government securities     Debt securities     Mutual funds Loans secured against life insurance policies Insurance / reinsurance receivables Other loans and receivables Cash and Bank	9 10 8 11 12	14,617,187 - 31,079,697 247,156,350	3,654,344 - 114,563,536 - 10,245,891	822,222,734 3,654,344 - 129,180,723 - 41,325,588 996,383,389	93,141,078 - 8,686,127 - 32,177,900 49,928,402 14,905,532 198,839,039 2020	- 422,587 - -	93,141,078 - 8,686,127 - 32,600,487 49,928,402 14,905,532 199,261,626	93,141 822,222 3,654 8,686 129,180 32,600 49,928 56,231
Investments     Equity securities     Government securities     Debt securities     Mutual funds Loans secured against life insurance policies Insurance / reinsurance receivables Other loans and receivables Cash and Bank	9 10 8 11 12	14,617,187 - 31,079,697 247,156,350	3,654,344 - 114,563,536 - 10,245,891 749,227,039 erest / Mark up bear	822,222,734 3,654,344 - 129,180,723 - 41,325,588 996,383,389	93,141,078 - 8,686,127 32,177,900 49,928,402 14,905,532 198,839,039 2020 Non-int	422,587 - 422,587 erest / Non-mark up	93,141,078 - 8,686,127 - 32,600,487 49,928,402 14,905,532 199,261,626	93,141, 822,222, 3,654, 8,686, 129,180, 32,600, 49,928, 56,231, 1,195,645,
Investments     Equity securities     Government securities     Debt securities     Mutual funds Loans secured against life insurance policies Insurance / reinsurance receivables Other loans and receivables Cash and Bank	9 10 8 11 12	14,617,187 - 31,079,697 247,156,350 Int	3,654,344 - 114,563,536 - 10,245,891 749,227,039 erest / Mark up bear	822,222,734 3,654,344 - 129,180,723 - 41,325,588 996,383,389	93,141,078 - 8,686,127 - 32,177,900 49,928,402 14,905,532 198,839,039 2020 Non-int	422,587 - 422,587 erest / Non-mark up Maturity after one	93,141,078 - 8,686,127 - 32,600,487 49,928,402 14,905,532 199,261,626	93,141 822,222 3,654 8,686 129,180 32,600 49,928 56,231
Investments     Equity securities     Government securities     Debt securities     Mutual funds Loans secured against life insurance policies Insurance / reinsurance receivables Other loans and receivables Cash and Bank	9 10 8 11 12	14,617,187 - 31,079,697 247,156,350	3,654,344 - 114,563,536 - 10,245,891 749,227,039 erest / Mark up bear	822,222,734 3,654,344  129,180,723  41,325,588 996,383,389	93,141,078 - 8,686,127 32,177,900 49,928,402 14,905,532 198,839,039 2020 Non-int	422,587 - 422,587 erest / Non-mark up	93,141,078 - 8,686,127 - 32,600,487 49,928,402 14,905,532 199,261,626	93,141 822,222 3,654 8,686 129,180 32,600 49,928 56,231 1,195,645
Investments     Equity securities     Government securities     Debt securities     Mutual funds Loans secured against life insurance policies Insurance / reinsurance receivables Other loans and receivables Cash and Bank	9 10 8 11 12	14,617,187 - 31,079,697 247,156,350 Int	3,654,344 - 114,563,536 - 10,245,891 749,227,039 erest / Mark up bear	822,222,734 3,654,344  129,180,723  41,325,588 996,383,389	93,141,078 - 8,686,127 - 32,177,900 49,928,402 14,905,532 198,839,039 2020 Non-int	422,587 - 422,587 erest / Non-mark up Maturity after one	93,141,078 - 8,686,127 - 32,600,487 49,928,402 14,905,532 199,261,626	93,141, 822,222 3,654, 8,686, 129,180, 32,600, 49,928, 56,231, 1,195,645,
Investments     Equity securities     Government securities     Debt securities     Mutual funds Loans secured against life insurance policies Insurance / reinsurance receivables Other loans and receivables Cash and Bank	9 10 8 11 12	14,617,187 - 31,079,697 247,156,350 Int	3,654,344 - 114,563,536 - 10,245,891 749,227,039 erest / Mark up bear Maturity after one year	822,222,734 3,654,344 - 129,180,723 - 41,325,588 996,383,389	93,141,078 - 8,686,127 - 32,177,900 49,928,402 14,905,532 198,839,039 2020 Non-int	422,587 - 422,587 erest / Non-mark up Maturity after one year	93,141,078 - 8,686,127 - 32,600,487 49,928,402 14,905,532 199,261,626	93,141 822,222 3,654 8,686 129,180 32,600 49,928 56,231 1,195,645
Investments     Equity securities     Government securities     Debt securities     Mutual funds Loans secured against life insurance policies Insurance / reinsurance receivables Other loans and receivables Cash and Bank As at December 31, 2020	9 10 8 11 12 14	14,617,187 - 31,079,697 247,156,350 Int	3,654,344 - 114,563,536 - 10,245,891 749,227,039 erest / Mark up bear Maturity after one year	822,222,734 3,654,344 - 129,180,723 - 41,325,588 996,383,389	93,141,078 - 8,686,127 32,177,900 49,928,402 14,905,532 198,839,039 2020 Non-int	422,587 - 422,587 erest / Non-mark up Maturity after one year	93,141,078 - 8,686,127 - 32,600,487 49,928,402 14,905,532 199,261,626	93,141 822,222 3,654 8,686 129,180 32,600 49,928 56,231 1,195,645
Investments     Equity securities     Government securities     Debt securities     Mutual funds Loans secured against life insurance policies Insurance / reinsurance receivables Other loans and receivables Cash and Bank As at December 31, 2020	9 10 8 11 12 14 Note	14,617,187 - 31,079,697 247,156,350 Int	3,654,344 - 114,563,536 - 10,245,891 749,227,039 erest / Mark up bear Maturity after one year	822,222,734 3,654,344 - 129,180,723 - 41,325,588 996,383,389	93,141,078	422,587 422,587 422,587 erest / Non-mark up Maturity after one year	93,141,078 - 8,686,127 - 32,600,487 49,928,402 14,905,532 199,261,626	93,141 822,222 3,654 8,686 129,180 32,600 49,928 56,231 1,195,645
Investments     Equity securities     Government securities     Debt securities     Mutual funds Loans secured against life insurance policies Insurance / reinsurance receivables Other loans and receivables Cash and Bank As at December 31, 2020  Financial Liabilities Insurance liabilities	9 10 8 11 12 14 Note	14,617,187 - 31,079,697 247,156,350 Int	3,654,344 - 114,563,536 - 10,245,891 749,227,039 erest / Mark up bear Maturity after one year	822,222,734 3,654,344 - 129,180,723 - 41,325,588 996,383,389	93,141,078 - 8,686,127 32,177,900 49,928,402 14,905,532 198,839,039 2020 Non-int	422,587 - 422,587 erest / Non-mark up Maturity after one year	93,141,078 8,686,127 - 32,600,487 49,928,402 14,905,532 199,261,626  bearing Sub total	93,141, 822,222, 3,654, 8,686, 129,180, 32,600, 49,928, 56,231, 1,195,645, Total
Investments     Equity securities     Government securities     Debt securities     Mutual funds Loans secured against life insurance policies Insurance / reinsurance receivables Other loans and receivables Cash and Bank As at December 31, 2020  Financial Liabilities Insurance liabilities Insurance / reinsurance payables	9 10 8 11 12 14 Note	14,617,187 - 31,079,697 247,156,350 Int	3,654,344 - 114,563,536 - 10,245,891 749,227,039 erest / Mark up bear Maturity after one year	822,222,734 3,654,344 - 129,180,723 - 41,325,588 996,383,389	93,141,078 - 8,686,127 - 32,177,900 49,928,402 14,905,532 198,839,039 2020 Non-int Maturity upto one year(Rupees in '000)	422,587 422,587 422,587 erest / Non-mark up Maturity after one year	93,141,078 8,686,127 - 32,600,487 49,928,402 14,905,532 199,261,626  bearing  Sub total  1,157,735,301 604,454	93,141 822,222 3,654 8,686 129,180 32,600 49,928 56,231 1,195,645 Total
Investments     Equity securities     Government securities     Debt securities     Mutual funds Loans secured against life insurance policies Other loans and receivables Cash and Bank	9 10 8 11 12 14 Note	14,617,187 - 31,079,697 247,156,350 Int	3,654,344 - 114,563,536 - 10,245,891 749,227,039 erest / Mark up bear Maturity after one year	822,222,734 3,654,344 - 129,180,723 - 41,325,588 996,383,389	93,141,078	422,587 - 422,587 erest / Non-mark up Maturity after one year	93,141,078 8,686,127 - 32,600,487 49,928,402 14,905,532 199,261,626  bearing  Sub total  1,157,735,301 604,454 22,795,534	93,141, 822,222, 3,654, 8,686, 129,180, 32,600, 49,928, 56,231, 1,195,645, Total
Investments     Equity securities     Government securities     Debt securities     Mutual funds Loans secured against life insurance policies Insurance / reinsurance receivables Other loans and receivables Cash and Bank As at December 31, 2020  Financial Liabilities Insurance liabilities Insurance / reinsurance payables Other creditors and accruals	9 10 8 11 12 14 Note	14,617,187 - 31,079,697 247,156,350 Int	3,654,344 - 114,563,536 - 10,245,891 749,227,039 erest / Mark up bear Maturity after one year	822,222,734 3,654,344 - 129,180,723 - 41,325,588 996,383,389	93,141,078 - 8,686,127 - 32,177,900 49,928,402 14,905,532 198,839,039 2020 Non-int Maturity upto one year(Rupees in '000) 34,878,925 22,795,534	422,587 - 422,587 erest / Non-mark up Maturity after one year 1,122,856,376 604,454	93,141,078 8,686,127 - 32,600,487 49,928,402 14,905,532 199,261,626  bearing  Sub total  1,157,735,301 604,454	93,141, 822,222, 3,654, 8,686, 129,180, 32,600, 49,928, 56,231, 1,195,645, Total

# 41.2.2 Market risk

Market risk is the risk of adverse financial impact as a consequence of market movements of prices of financial instruments and securities. Such price movements can arise due to variation of market interest rates, currency exchange rates, industry profitability and other economic factors.

The Group's investments are primarily in long term Government bonds. In addition, the Group also has a significant exposure to the equity market and invests some funds in corporate term finance certificates. Funds awaiting long term investment are kept in short duration fixed deposits with banks.

#### 41.2.3 Interest rate risk

Interest rate risk is the risk that the value of future cash flows of a financial instrument will fluctuate because of changes in market interest rates. The Group is exposed to interest rate risk since it issues insurance policies which are long term in nature. These policies are essentially backed by long term Government bonds and cash at bank.

It is the policy of the Group to match the average duration of its investments in Government bonds with the average duration of its policyholders liabilities as much as possible but this is not always possible due to market limitations. This is because sufficient quantities of the Government bonds of longer duration are not available in the market. As a result some mismatch in the average duration of the Group's liabilities and assets is possible.

### Interest rate risk exposures from options and guarantees embedded in insurance liabilities

The Group's deposit administration pension contracts have certain guarantees that transfer interest rate risk to the Group. These guarantees include a minimum guaranteed investment return of 0.375% per month on the pension funds being managed by the Group. The pension liabilities of the Group are a very insignificant proportion of overall liabilities of the Group and historically investment return earned on the assets backing these liabilities has never been below the amount of the guaranteed return.

#### 41.2.4 Currency risk

Currency risk is the risk that the fair value or future cash flows of financial instruments will fluctuate because of changes in foreign exchange rates. This risk arises if there is a currency mismatch between the assets and liabilities.

All assets and liabilities of the Group within Pakistan are in Pakistan rupees. This business is therefore not exposed to any currency risk.

The Group's Overseas Life Fund undertakes business in US Dollars and UAE Dirhams. It is policy of the Group to ensure the maximum possible currency matching between its assets and liabilities in each currency. Historically, UAE Dirham has remained pegged to US Dollar, hence any inadvertent mismatch between these two currencies is not expected to entail any significant currency risk.

Carrying amounts of the Group's foreign currency denominated assets, liabilities and reserves are as follows:

_	2021		2020	
	UAE Dirhams	US Dollars	UAE Dirhams	US Dollars
	'0	00	'00'	00
Assets	214,359	140,378	213,293	129,824
Liabilities	59,547	34,623	61,037	25,667
Reserves	154,812	105,755	152,256	104,157

#### 41.2.5 Other price risk

Other price risk is the risk that equity prices can fluctuate due to speculative investment activity, variations in the profit outlook of industries, interest rates prevailing in the market and general market sentiment, whether those changes are caused by factors specific to the individual financial instrument or its issuer, or factors affecting all similar financial instruments traded in the market.

The Group's listed securities are exposed to market price risk arising from uncertainties about the future value of investment securities. The Group limits market risk by maintaining a diversified portfolio and by continuous monitoring of developments in equity. In addition, the Group actively monitors the key factors that affect stock market.

### 41.2.6 Credit risk

Credit risk refers to the risk that a counterparty will default on its contractual obligation resulting in financial loss to the Group. The key areas of exposure to credit risk for the Group are in relation to its investment portfolio, reinsurance program and to a lesser extent amounts due from policyholders and intermediaries.

The Group has adopted a policy of only dealing with creditworthy counterparties and obtaining sufficient collateral where appropriate, as a means of mitigating the risk of financial loss from defaults. The Group only transacts with entities that are rated the equivalent to investment grade and above.

This information is supplied by independent rating agencies where available and if not available the Group uses other publicly available financial information and its own trading records to rate its major policyholders and reinsurers. The Group's exposure and credit ratings of its counterparties are continuously monitored and the aggregate value of transactions concluded is spread amongst approved counterparties.

Receivables consist of a large number of policyholders, spread across diverse industries and geographical areas. The Group extends policy loans to its policyholders. These loans are entirely backed by the cash values of their policies.

The Group does not have any significant credit risk exposure to any single counterparty or any Group of counterparties. Concentration of credit did not exceed 5% of gross monetary assets at any time during the year. The credit risk on liquid funds is limited because the counterparties are banks with high credit-ratings. The Group does not invest in derivative financial instruments.

The carrying amount of financial assets represents the maximum credit exposure, as specified below:

		2021	2020
	Note	Rupees	s in '000
Bank deposits		101,027,564	56,028,007
Loans		152,501,779	130,210,065
Investments		1,012,293,738	927,704,283
Insurance / reinsurance receivables	11	37,495,543	32,600,487
Other receivables		54,887,398	47,515,530
Total		1,358,206,022	1,194,058,372

Provision is made for receivables against premium due but unpaid in accordance with the Group's policies. The remaining past due balances were not impaired as they relate to a number of policyholders from whom there is no history of default.

	2021 Rupee	2020 s in '000
The age analysis of insurance/reinsurance receivable:		
Up to 1 year	37,121,410	32,247,250

Subsequent years premium falling due under the policy are recognized if received before expiry of the grace period, or if advanced by the Group under the Automatic Non-forfeiture provisions. However, premiums due in the month of December but not received are recognized if the grace period is to expire after the next 1st January. Hence the age of outstanding premium is always less than one year.

The credit quality of the Group's bank balances can be assessed with reference to external credit ratings as follows:

Bank name	Long	Short	Rating	2021	2020
	term	term	Agency	Rupees	in '000
Allied Bank Limited	AAA	A1+	PACRA	1,524	1,382
Bank Al Habib Limited	AAA	A1+	PACRA	1,500,298	_
Bank Al Falah Limited	AA+	A1+	PACRA	4,239,881	1,829,894
Dubai Islamic Bank	AA-	F1+	FITCH	69,123	100,925
First Women Bank Limited	A-	A2	PACRA	6,993	6,502
Habib Bank Limited	AAA	A1+	JCR-V <b>I</b> S	65,234,183	16,233,469
MCB Bank Limited	-	-	-	1,500,335	-
National Bank of Pakistan	AAA	A1+	PACRA	71,839	80,246
Barclays Banks	-	-	-	23,249	20,845
NIB Bank Limited	AAA	A1+	PACRA	16,267	11,689
The Bank of Punjab	-	-	-	1,513,565	25
Faysal Bank Limited	AA	A1+	JCR-VIS	1,556,651	-
Samba Bank Limited	AAA	A1+	PACRA	8,999	5,404
Silk Bank Limited	AA	A1+	PACRA	5,492	9,928
Sind Bank Limited	AA+	A1+	JCR-VIS	1	1
Soneri Bank Limited	A-	A-2	JCR-VIS	1,513,248	54,789
Standard Chartered Bank Limited	A+	A1+	JCR-VIS	1	150
Summit Bank Limited	AA	A1+	PACRA	17,347	47,950
United Bank Limited	AAA	A1+	PACRA	21,965,211	32,856,035
Habib Metropolitan Bank	BBB-	A-3	JCR-VIS	10,796	2
Julius Bar Bank	AAA	A1+	JCR-VIS	73,341	3,418,774
Al Ahli Bank Kuwait	AA+	A1+	PACRA	43,365	1,255,654
Emirates NBD	-	-	-	-	358
Bank of Singapore	-	-	-	1,655,845	93,985
				101,027,564	56,028,007

The credit quality of amount due from other insurers and reinsurers can be assessed with reference to external credit ratings as follows:

	2021	2020
Amount due from other insurers / reinsurers	Rupee	s in '000
A or above	461,886	479,294

# 41.2.7 Liquidity risk

Liquidity risk is the risk that the Group cannot meet its obligations associated with financial liabilities as they fall due.

The Group has adopted an appropriate liquidity risk management framework for the management of the Group's liquidity requirements. The Group manages liquidity risk by maintaining banking facilities by continuously monitoring forecast and actual cash flows and matching the maturity profiles of assets and liabilities. The Group is exposed to liquidity risk arising from clients on its insurance and investment contracts. The Group maintains adequate liquid reserves to meet any eventuality arising from a catastrophe.

Liquidity management ensures that the Group has sufficient access to funds necessary to cover insurance claims, surrenders, withdrawals and maturing liabilities. In practice, most of the Group's assets are marketable securities which could be converted into cash when required.

41.2.8 The fair values of all major financial assets are estimated to be not significantly different from their carrying values except for the following:

	2021	
	Carrying	Fair
	value	value
	Rupees ir	1 '000
Government securities	910,069,819	847,081,346
	202	0
	Carrying	Fair
	value	value
	Rupees i	n '000
Government securities	822,222,734	842,952,000

#### 42 CAPITAL RISK MANAGEMENT

The Group manages its capital to ensure that it remains financially solvent while maintaining adequate financial strength to sustain business growth. It also complies with the minimum capital requirements of the SECP. The capital structure of the Group consists of equity attributable to the Government which is the sole shareholder of the Group and accumulated surplus.

There were no changes made to the objectives, policies and processes for managing capital.

Further details are given in the table below:

Issued, subscribed and paid-up capital Ledger account C & D Group reserve Capital contributed to statutory fund Non controlling interest

2021	2020
Rupees	s in '000
4 000 000	4 000 000
4,900,000	4,600,000
8,544,917	3,933,282
2,309,926	2,048,438
100,000	-
35,668	35,041
15,890,511	10,616,761

### 43 FAIR VALUE OF FINANCIAL INSTRUMENTS

#### 43.1 Carrying amount versus fair value

The following table compares the carrying amounts and fair values of the Group's financial assets and financial liabilities as at December 31, 2021.

The Group considers that the carrying amount of the following financial assets and financial liabilities are a reasonable approximation of their fair value:

	As at Decemb Carrying amount Rupees	Fair value	As at Decem Carrying amount Rupee:	ber 31, 2020 Fair value s in '000
Financial Assets				
- Cash and bank deposits	101,071,513	101,002,030	56,231,120	56,231,120
- Loans secured against life insurance				
policies	151,464,401	151,464,401	129,180,723	129,180,723
- loan to agents	81,736	81,736	78,489	78,489
Investments Fair value through Profit or loss				
Listed equity securities and				
mutual fund units	95,691,431	95,691,431	99,744,269	99,744,269
Unlisted equity securities and				
mutual fund units	1,993,142	1,993,142	2,082,936	2,082,936
Held to maturity				
Government securities	910,517,568	910,517,568	822,222,734	842,952,000
Other fixed income securities	4,091,596	4,091,596	3,654,344	3,654,344
	1,012,293,737	1,012,293,737	927,704,283	948,433,549
Other receivables excluding loans	54,805,662	54,805,662	80,116,017	80,116,017
Financial Liabilities				
- Balance of statutory funds-including				
policyholders' liabilities	1,310,855,701	1,310,855,701	1,157,735,301	1,157,735,301
<ul> <li>Creditors and accruals</li> </ul>	26,961,059	26,961,059	22,795,534	22,795,534
<ul> <li>Insurance / reinsurance payables</li> </ul>	575,782	575,782	604,454	604,454

#### 43.2 FAIR VALUE HIERARCHY

"The level in the fair value hierarchy within which the asset or liability is categorized is determined on the basis of the lowest level input that is significant to the fair value measurement.

Assets and liabilities are classified in their entirety into only one of the three levels.

The fair value hierarchy has the following levels:

- Level 1 quoted prices (unadjusted) in active markets for identical assets or liabilities.
- Level 2 inputs other than quoted prices included within Level 1 that are observable for the asset or liability, either directly (i.e. as prices) or indirectly (i.e. derived from prices).
- Level 3 inputs for the asset or liability that are not based on observable market data (unobservable inputs).

The table below analyses assets measured at the end of the reporting period by the level in the fair value hierarchy into which the fair value measurement is categorized:

	As at December 31, 2021	Level 1	Level 2	Level 3
Figure in Access of counting value		Rupees i	n '000	
Financial Assets at carrying value  Investments at carrying value Fair				
value through profit or loss account				
Listed equity securities and mutual fund units	95,691,431	95,691,431	-	-
Unlisted equity securities and mutual fund units	1,993,142	-	1,993,142	-
	97,684,573	95,691,431	1,993,142	-
	As at December 31, 2020	Level 1	Level 2	Level 3
		Rupees	in '000	
Financial Assets at carrying value Investments at carrying value Fair value through profit or loss account				
Listed equity securities and mutual fund units	99,744,269	99,744,269	-	-
Unlisted equity securities and mutual fund units	2,082,936	-	2,082,936	-
	101,827,205	99,744,269	2,082,936	-

Carrying values of all other financial assets and liabilities approximate their fair value.

# 43.3 Transfers during the period

During the year to December 31, 2021:

- There were no transfers between Level 1 and Level 2 fair value measurements
- There were no transfers into or out of Level 3 fair value measurements

# 43.4 Valuation techniques

Fair value of investments is determined as follows:

- Fair value of listed equity securities is determined on the basis of closing market prices quoted on the respective stock exchange.
- Unlisted equity securities are carried at cost.
- Investments in subsidiary companies are being carried at cost.

# 44 SUBSEQUENT EVENTS

a) The Board of Directors of the Group in their meeting held on 28, April 2022 declared dividend of Rs. 1,720,286 million.

These consolidated financial statements for the year ended December 31, 2021 do not include the effect of these appropriations and these will be accounted in the consolidated financial statements for the year ending December 31, 2022.

#### 45 **NUMBER OF EMPLOYEES**

The details of number of employees are as follows:

Permanent employees as at year end Area managers

Average number of employees during the year

2021	2020	
Rupees	s in '000	
3,710	3,900	
1,247	1,242	
4,957	5,142	
5,050	5,248	

### 46 DATE OF AUTHORISATION FOR ISSUE

These consolidated financial statements were authorized for issue by the Board of Directors of the Group on 28, April 2022.

#### **GENERAL** 47

Figures in these consolidated financial statements have been rounded off to nearest thousand of rupees. In narrative notes, certain figures have been rounded off to million of rupees.

Shoaib Javed Hussain Chairman

Humayun Bashir Director

Pouruchisty Sidhwa Director

Biellun

Muhammad Rashid Chief Financial Officer

# **Statement by the Appointed Actuary**

Form LM

Required under Section 52(2) (a) & (b) of the Insurance Ordinance, 2000

In my opinion,

- a. The policyholders liabilities / technical liabilities included in the balance sheet of State Life Insurance Corporation of Pakistan as at December 31, 2021 have been determined in accordance with the provisions of the Insurance Ordinance, 2000; and
- b. Each statutory fund of State Life Insurance Corporation of Pakistan complies with the solvency requirements of the Insurance Ordinance, 2000.

(Shujaat Siddiqui) Appointed Actuary of the Corporation

MA, FIA, FPSA

Dated: April 28, 2022

# **Statement of Directors**

Form LN

(As per the requirement of Section 46(6) and Section 52(2) (C) of the Insurance Ordinance, 2000)

### **Section 46 (6)**

- In our opinion the annual audited financial statements of State Life Insurance Corporation of Pakistan for the year ended December 31, 2021, set out in the forms attached to the statement have been drawn up in accordance with the Insurance Ordinance, 2000 and any rules made thereunder;
- b. State Life Insurance Corporation of Pakistan has at all times in the year complied with the provisions of the Insurance Ordinance and the rules made thereunder relating to paid-up-capital, solvency and re-insurance arrangements; and
- As at December 31, 2021, State Life Insurance Corporation of Pakistan continues to be in compliance С. with the provisions of the Insurance Ordinance and the rules made thereunder relating to paid-upcapital, solvency and reinsurance arrangements.

# Section 52 (2) ( C )

In our opinion, each statutory fund of the State Life Insurance Corporation of Pakistan complies with the solvency requirements of the Insurance Ordinance, 2000, and the Insurance Rules, 2017.

Dated: April 28, 2022

Shoaib Javed Hussain Chairman

Humayun Bashir Director

Pouruchisty Sidhwa Director

Broller

Muhammd Rashid Chief Financial Officer





# **Independent Assurance Report**

On the Statement of Management's Assessment of Compliance with the Shariah Principles

To the Board of Directors of State Life Insurance Corporation of Pakistan

We were engaged by the Board of Directors of State Life Insurance Corporation of Pakistan ("the Corporation") to report on the Management's Assessment of Compliance of the Window Takaful Operations ("Takaful Operations") of the Corporation, as set out in the annexed statement prepared by the management for the year ended December 31, 2021, with the Takaful Rules, 2012, in the form of an independent reasonable assurance conclusion about whether the annexed statement reflects the status of compliance of the Takaful Operations with the Takaful Rules, 2012, in all material respects. This engagement was conducted by a multidisciplinary team including assurance practitioners and independent Shariah Scholars.

### **Applicable Criteria**

The criteria for the assurance engagement against which the annexed statement has been assessed comprises of the Takaful Rules, 2012, issued by the Securities Exchange Commission of Pakistan (SECP).

### Management's Responsibilities

The management of the Corporation are responsible for the preparation and designing, implementing and maintaining internal controls relevant to the preparation of the annexed statement that is free from material misstatement, whether due to fraud or error. It also includes ensuring the overall compliance of the Takaful Operations with the Takaful Rules, 2012.

The management of the Corporation are also responsible for preventing and detecting fraud and for identifying and ensuring that the Takaful Operations comply with laws and regulations applicable to its activities. They are also responsible for ensuring that the management, where appropriate, those charged with governance, and personnel involved with the Takaful Operations compliance with the Takaful Rules, 2012 are properly trained, systems are properly updated and that any changes in reporting encompass all significant business units.

# **Our Independence and Quality Control**

We have complied with the independence and other ethical requirements of the Code of Ethics for Chartered Accountants issued by the Institute of Chartered Accountants of Pakistan, which is founded on fundamental principles of integrity, objectivity, professional competence and due care, confidentiality and professional behaviour.

The firm applies International Standard on Quality Control 1 "Quality Control for Firms that Perform Audits and Reviews of Historical Financial Information and Other Assurance and Related Services Engagements" and accordingly maintains a comprehensive system of quality control including documented policies and procedures regarding compliance with ethical requirements, professional standards and applicable legal and regulatory requirements.

### Our responsibilities and summary of work performed

Our responsibility is to examine the annexed statement and to report thereon in the form of an independent reasonable assurance conclusion based on the evidence obtained. We conducted our engagement in accordance with International Standard on Assurance Engagements (ISAE) 3000, "Assurance Engagements Other Than Audits or Reviews of Historical Financial Information" issued by the International Auditing and Assurance Standards Board. That standard requires that we plan and perform our procedures to obtain reasonable assurance about whether the annexed statement presents reflects the status of compliance of the Takaful Operations with the Takaful Rules, 2012, in all material respects.

The procedures selected depend on our judgment, including the assessment of the risks of material Non-compliances with the Takaful Rules, 2012, whether due to fraud or error. In making those risk assessments, we have considered internal control relevant to the Takaful Operations' compliance with the Takaful Rules. 2012, in order to design assurance procedures that are appropriate in the circumstances, but not for the purposes of expressing a conclusion as to the effectiveness of the Corporation's internal control over the Takaful Operation's compliance with the Takaful Rules, 2012.

A system of internal control, because of its nature, may not prevent or detect all instances of non-compliance with Takaful Rules, 2012, and consequently cannot provide absolute assurance that the objective of compliance with Takaful Rules, 2012, will be met. Also, projection of any evaluation of effectiveness to future periods is subject to the risk that the controls may become inadequate or fail. Reasonable assurance is less than absolute assurance.

In this connection, we have designed and performed necessary verification procedures on various financial arrangements, contracts, classes of transactions and related policies and procedures based on judgmental and systematic samples with regard to the compliance with the Takaful Rules, 2012 and Shariah guideline issued by the Shariah Advisor of the Company. In performing our audit procedures necessary guidance on Shariah matters was provided by independent Shariah scholars.

Our conclusion has been formed on the basis of, and is subject to, the matters outlined In this report. We believe that the evidence we have obtained is sufficient and appropriate to provide a basis for our conclusion.

## Conclusion

In our opinion, the annexed statement, for the year ended December 31, 2021, presents fairly the status of compliance of the Takaful Operations 'with the Takaful Rules, 2012, in all material respects.

Grant Thornton Anjum Rahman Chartered Accountants

Creant Thousand Wyon lehnan,

BDO Ebrahim & Co Chartered Accountants

Karachi

Date: April 28, 2022







State Life Insurance Corporation of Pakistan celebrates the top performers in the corporation for the year 2021. Our brightest stars are a matter of pride for us, and we wish them continued success and strength in the future.



ON VOLUME BASIS ON %AGE INCREASE BASIS



MR. KHALID MAHMOOD SHAHID







MIAN RIZWAN MAJEED



**SECTOR HEADS** 



MR. FARRUKH MEHMOOD SECTOR HEAD MULTAN ZONE





MR. IKRAMULLAH SECTOR HEAD

### **AREA MANAGERS**

ON VOLUME BASIS



ON VOLUME BASIS



MR. GOTAM NEELAMBAR



ON VOLUME BASIS ON VOLUME BASIS



MR. SHAHID BASHIR

ON VOLUME BASIS

ON VOLUME BASIS

MR. ABID MASOOD



ON VOLUME BASIS



ON VOLUME BASIS



# SALES MANAGERS

ON VOLUME BASIS



ON VOLUME BASIS



MR. JAMIL AHMED

ON VOLUME BASIS



MRS. SHAMSHAD ABBAS SALES MANAGER CENTRAL REGION

ON VOLUME BASIS



MS. BUSHRA

ON VOLUME BASIS



MR. NIAZ KHAN

ON VOLUME BASIS



MR. ISHTIAQ AHMED

ON VOLUME BASIS



MR. MUHAMMAD AKMAL

### SALES REPRESENTATIVES

ON VOLUME BASIS

ON VOLUME BASIS

ON VOLUME BASIS



ON VOLUME BASIS

MR. GULFARAZ SULTAN

ON VOLUME BASIS



ON VOLUME BASIS

ON VOLUME BASIS



PAKISTAN'S LARGEST LIFE AND HEALTH INSURER, SERVING MORE THAN 140 MILLION PAKISTANIS









# Statement of Financial Position

Window Takful Operations (Un-audited)

As At December 31, 2021

		2021				
		Operators' Sub Fund	Participant's Fund	Total		
	Note		Rupees 000'			
ASSETS						
Property and equipment	4	3,357	-	3,357		
Investment in Government Securities	5	274,886	-	274,886		
Other receivables	6	6,536	321	6,857		
Receivable from PTF/OSF	7	51,719	405.000	51,719		
Cash & bank	8	21,930	135,668	157,598		
TOTAL ASSETS		358,428	135,989	494,417		
EQUITY AND LIABILITIES						
CAPITAL AND RESERVES ATTRIBUTABLE TO CORPORATION'S EQUITY HOLDERS						
Capital Contributed from Shareholder Fund Money Ceded to Waqf Fund Retained Earning arising from other than participating		100,000	-	100,000		
business (Ledger Account D)		13,291	-	13,291		
TOTAL EQUITY		113,291	-	113,291		
LIABILITIES						
Takaful Liabilities	9	_	84,270	84,270		
Contribution received in advance		-	´-	_		
Takaful/retakaful payables	10	-	-	-		
Other creditors and accruals	11	34,112	-	34,112		
Inter Account Balances		211,025	-	211,025		
Payable to PTF/OSF		-	51,719	51,719		
TOTAL LIABILITIES		245,137	135,989	381,126		
TOTAL EQUITY AND LIABILITIES		358,428	135,989	494,417		

12

The annexed notes from 1 to 22 form an integral part of these financial statements.

Shoaib Javed Hussain Chairman

**CONTINGENCIES AND COMMITMENTS** 

Humayun Bashir Director

Pouruchisty Sidhwa Director

Broller

# Statement of Comprehensive Income

Window Takful Operations (Un-audited)

For the year ended December 31, 2021

		2021		
		Operator's Sub Fund	Participant's Fund	
	Note	Rupees ir	1 '000	
Contribution revenue Contibution ceded to retakaful		110,866 -	79,295 (402)	
Net contribution revenue	13	110,866	78,893	
Takaful Operator's Fee/ Wakala Fee Mudarib Fees	18 19	1,798 1	(1,798) (1)	
Surplus before investment income		112,665	77,094	
Investment Income Other income	15 16	4,412 5,196	- 1,942	
Net income		122,273	79,036	
Net changes in takaful liabilities Acquisition expenses General administrative and management expenses	17 14	- 88,162 55,250	84,270 - -	
Total expenses		143,412	84,270	
Loss for the year		(21,139)	(5,234)	
Other comprehensive income		-	-	
Total comprehensive loss for the year		(21,139)	(5,234)	

The annexed notes from 1 to 22 form an integral part of these financial statements.

Shoaib Javed Hussain Chairman

Humayun Bashir Director

Pouruchisty Sidhwa Director

Brollen

2021

# Statement of Cash Flows

# Window Takful Operations (Un-audited)

For the year ended December 31, 2021

	Operating Cash flows	Note	Rupees in '000
(a)	Takaful Activities Takaful contributions received ReTakaful contributions paid Claims paid Surrenders paid ReTakaful and other recoveries received Commissions paid Other underwriting payments, if any Net cash flow from underwriting activities		190,161 (402) - - - (88,162) - 101,597
(b)	Other operating activities Income tax paid Other operating payments General management expense paid Other payment on operating assets Net cash flow used in other operating activities Total cash flow from all operating activities		(20,497) 104,607 84,110
	Investment activities		100,707
	Profit / return received Dividends received Payment for investments Proceeds from disposal of investments Fixed capital expenditure Proceeds from sale of property and equipment Total cash flow used in investing activities		10,923 - (134,881) - (256) - (124,214)
	Financing activities		
	Dividends paid Total cash flow used in financing activities		-
	Net cash flow generated from all activities		61,493
	Cash and cash equivalents at beginning of year		96,105
	Cash and cash equivalents at end of year	8	157,598
	The annexed notes from 1 to 22 form an integral part of these financial statements.		

Shoaib Javed Hussain Chairman

Humayun Bashir Director

Pouruchisty Sidhwa Director

Broller

# Statement of Changes in Equity

Window Takful Operations (Un-audited)

For the year ended December 31, 2021

	Attributable to equity holders of the Corporation					
	Money ceded to waqf fund	Capital contributed from Shareholder Fund	Retained Earning arising from other than participating business (Ledger Account D) [Refer Note]	Total		
		Rupee	s in '000			
Balance as at January 1, 2021	-	-	39,664	39,664		
Transfer from Shareholder's Fund	-	100,000	-	100,000		
Total comprehensive loss for the year				139,664		
loss for the year Other Comprehensive Income for the year - net of tax		-	(26,373)	(26,373)		
Balance as at December 31, 2021		100,000	13,291	113,291		

Note: This includes balances maintained in accordance with the requirements of Section 35 of the Insurance Ordinance, 2000 read with Rule 14 of the Insurance Rules, 2017 (previously the SEC Insurance Rules, 2002) to meet solvency margins, which are mandatorily maintained for the carrying on of the life insurance business.

The annexed notes from 1 to 22 form an integral part of these financial statements.

Shoaib Javed Hussain Chairman

Humayun Bashir Director

Pouruchisty Sidhwa Director

Biellun

# Notes to the Financial Statements

# Window Takful Operations (Un-audited)

For the year ended December 31, 2021

### 1 LEGAL STATUS AND NATURE OF BUSINESS

- 1.1 State Life Insurance Corporation of Pakistan (the Corporation) was incorporated in Pakistan on November 01, 1972 under the Life Insurance Nationalization Order, 1972 (LINO). The Corporation's principal office is located at State Life Building No. 9, Dr. Ziauddin Ahmad Road, Karachi. It operates in Pakistan through 33 zones for individual life business, 4 zones for group life business and in the gulf countries comprising United Arab Emirates (UAE) through zonal office located at Dubai (UAE).
- 1.2 The Corporation is engaged in the life insurance business, health, accident insurance business and takaful business.
- 1.3 The Corporation was issued the certificate of authorization for commencement of Window Takaful Operation under rule 6 of the Takaful rules, 2012 by Securities Exchange Commission of Pakistan vide letter no. 0097, dated September 22, 2016. For the purpose of carrying on the takaful business, the Corporation has formed an Individual Family Participant Takaful Fund (IFPTF) on August 18, 2017 under the Waqf deed and ceded Rs. 1 million to the IFPTF. The Waqf deed governs the relationship of Corporation and participants for management of takaful operations. The Corporation launched the Window Takaful Operations on January 28, 2021.

### 2 BASIS OF PREPARATION AND STATEMENT OF COMPLIANCE

These financial statements for Window Takaful Operations of the Company have been prepared to comply with the requirement of Securities and Exchange Commission of Pakistan (SECP) vide its Circular No. 15 of 2019 dated November 18, 2019 in which Life Insurers carrying out Window Takaful Operations are required to prepare separately, the financial statements for Family Takaful Operations as if these are carried out by a standalone Takaful Operator.

These financial statements of the Window Takaful Operations have been prepared in accordance with the accounting and reporting standards as applicable in Pakistan, The accounting and reporting standards comprise of:

- International Financial Reporting Standards (IFS) issued by the International Accounting Standards Board (IASB) as are notified under the Companies Act, 2017; and
- Provisions of and directives issued under the Companies Act, 2017, Insurance Ordinance, 2000, Insurance Rules 2017, Insurance Accounting Regulations, 2017 and the Takaful Rules, 2012.

In case requirements differ, the provisions or directives of the Companies, Act, 2017, the Insurance Ordinance, 2000, the Insurance Rules, 2017, the Insurance Accounting Regulations, 2017 and the Takaful Rules, 2012, have been followed.

### 2.1 Basis of measurement

These financial statements have been prepared under the historical cost convention except as disclosed in the accounting policies mentioned below (refer note 3).

### 2.2 Functional and presentation currency

These unconsolidated financial statements have been presented in Pakistani Rupee, which is the Corporation's functional and presentation currency. Amounts have been rounded off to the nearest thousand, unless otherwise stated.

# 2.3 Standards, amendments and interpretations to the published standards that are relevant to the Corporation and adopted in the current year

The Corporation has adopted the following new standards, amendments to published standards and interpretations of IFRSs which became effective during the current year.

# Standard or Interpretation

Effective Date ( Annual period beginning on or after )

IBOR Reform and its Effects on Financial Reporting—Phase 2

January 1, 2021

Adoption of the above standard have no significant effect on the amounts for the year ended December 31, 2021.

Amendment to IFRS 4 'Insurance Contracts' - Applying IFRS 9 'Financial Instruments' with IFRS 4 addresses issue arising from the different effective dates of IFRS 9 and the forthcoming new standard IFRS 17 'Insurance Contracts'. The amendments introduce two alternative options for entities issuing contracts within the scope of IFRS 4, notably a temporary exemption and an overlay approach. The temporary exemption enables eligible entities to defer the implementation date of IFRS 9. The overlay approach allows an entity applying IFRS 9 from 01 July 2018 onwards to remove from profit and loss account the effects of some of the accounting mismatches that may occur from applying IFRS 9 before IFRS 17 is applied.

The Corporation has determined that it is eligible for the temporary exemption option since the Corporation has not previously applied any version of IFRS 9, its activities are predominantly connected with insurance as the percentage of the total carrying amount of its liabilities connected with insurance relative to the total carrying amount of all its liabilities is greater than 90 percent and the Corporation doesn't engage in significant activities unconnected with insurance based on historical available information. Under the temporary exemption option, the Corporation can defer the application of IFRS 9 until the application of IFRS 17.

To determine the appropriate classification of financial assets under IFRS 9, an entity would need to assess the contractual cash flows characteristics of any financial asset. Indeed, the contractual terms of the financial asset give rise, on specified dates, to cash flows that are solely payments of principal and interest on the principal amount outstanding ("SPPI") i.e. cash flows that are consistent with a basic lending arrangement. In a basic lending arrangement, consideration for the time value of money and credit risk are typically the most significant elements of interest.

IFRS 9 defines the terms "principal" as being the fair value of the financial asset at initial recognition, and the "interest" as being compensation for (i) the time value of money, and (ii) the credit risk associated with the principal amount outstanding during a particular period of time.

The tables below set out the fair values as at the end of reporting period and the amount of change in the fair value during that period for the following two groups of financial assets separately:

a) financial assets with contractual terms that give rise on specified dates to cash flows that are solely payments of principal and interest ("SPPI") on the principal amount outstanding, excluding any financial asset that meets the definition of held-for-trading in IFRS 9, or that is managed and whose performance is evaluated on a fair value basis, and

		2021						
		Fail the SPPI	est	Pass the SPPI test				
Description	Fair Value	Impairment	Change in unrealised Gain / loss during the vear	Carrying Value	Impairment	Change in unrealised Gain / loss during the year		
			Rupees	in '000				
Cash at bank	156,708	-	-	-	-	-		
Investment in equity securities	-	-	-	-	-	-		
Investment in government securities	-	-	-	274,886	-	-		
Investment in debt securities	-	-	-	-	-	-		
Investment in mutual funds	-	-	-	-	-	-		
Loans and other receivables	6,857	-	-	-	-	-		

					2021				
Description	Gross Carry	Gross Carrying amount ofdebt instrument that pass the SPPI test							
Description	AA	A+	Α	AA-	AAA	A-	A-1	A-2	Unrated
	Rupees in '000								
Investment in Govt Securities	-	-	-	-	-	-	-	-	274,886

### 2.4 Standards, amendments to published standards and interpretations that are effective but not relevant

The other new standards, amendments to published standards and interpretations that are mandatory for the financial year beginning on January 01, 2021 are considered not to be relevant or to have any significant effect on the Corporation's financial reporting and operations and are therefore not presented here.

2.5 Standards, interpretations and amendments to published accounting and reporting standards that are relevant but not yet effective and not early adopted by the Corporation.

The following new standards, amendments to published standards and interpretations would be effective from the dates mentioned below against the respective standard or interpretation.

> Effective Date (Annual period beginning on or after)

Fees in the '10 per cent' Test for Derecognition of Financial Liabilities (Amendment to IFRS 9)	January 1, 2022
Onerous Contracts—Cost of Fulfilling a Contract (Amendments to IAS 37)	January 1, 2022
Property, Plant and Equipment: Proceeds before Intended Use (Amendments to IAS 16)	January 1, 2022
Subsidiary as a First-time Adopter (Amendment to IFRS 1)	January 1, 2022
Taxation in Fair Value Measurements (Amendment to IAS 41)	January 1, 2022
Updating a Reference to the Conceptual Framework (Amendments to IFRS 3)	January 1, 2022
Classification of Liabilities as Current or Non-current (Amendments to IAS 1)	January 1, 2022
Deferred Tax related to Assets and Liabilities arising from a Single Transaction (Amendments to IAS 12)	January 1, 2023
Definition of Accounting Estimates (Amendments to IAS 8)	January 1, 2023
Disclosure Initiative—Accounting Policies	January 1, 2023

The management of the Corporation is in the process of assessing the impact of these Standards, amendments and interpretations to the published standards on the unconsolidated financial statements of the Corporation.

# 2.6 Standards, amendments and interpretations to the published standards that are not yet notified by the Securities and Exchange Commission of Pakistan (SECP)

Following new standards have been issued by the International Accounting Standards Board (IASB) which are yet to be notified by the SECP for the purpose of applicability in Pakistan.

# Standard or Interpretation

IASB effective date
(Annual periods beginning on or after)

IFRS 1 First Time Adoption of International Financial Reporting Standards

IFRS 17 Insurance Contract (Amendment to Insurance Contract)

July 01, 2009 January 1, 2023

# 2.7 Critical accounting estimates and judgments

The preparation of these financial statements in conformity with approved accounting standards, as applicable in Pakistan, requires management to make judgments, estimates and assumptions that affect the application of policies and reported amounts of assets and liabilities, income and expenses. The estimates and associated assumptions are based on historical experience and various other factors that are believed to be reasonable under the circumstances, the result of which form the basis of making the judgments about carrying values of assets and liabilities that are not readily apparent from other sources.

Actual results may differ from these estimates. The estimates and underlying assumptions are reviewed on an ongoing basis. Revisions to accounting estimates are recognised in the period in which the estimate is revised if the revision affects only that period or in the period of the revision and future periods if the revision affects both current and future periods.

Significant areas where assumptions, estimates and judgments were exercised in application of accounting policies relate to:

# a) Classification of investments

In investments classified as "amortized cost", the Corporation has included financial assets with fixed or determinable payments and fixed maturity. In making this judgment, the Corporation evaluates its intention and ability to hold such investments to maturity.

# b) Provision for outstanding claims (including IBNR)

The Corporation records claims based on the sum assured or other basis set by the Corporation. However, settlement of all the claims is made based on the nature of insured event.

Provision of claims incurred but not reported (IBNR) is made on the basis of actuarial valuation. Actuarial valuation is made on the basis of past trend and pattern of reporting of claims. Actual amount of IBNR may materially differ from the actuarial estimates.

# c) Provision for taxation

In making estimates for taxation currently payable by the Corporation, management looks at the current income tax law and the decisions of appellate authorities on certain issues in the past.

# d) Impairment of other assets, including contribution due but unpaid

The Corporation also considers the need for impairment provision against other assets, including premium due but unpaid and provision required there-against. While assessing such a requirement, various factors including delinquency in the account and financial position of the policyholders are considered.

# Fixed assets, investment properties, depreciation and amortisation

In making estimates of depreciation / amortisation, management uses method which reflects the pattern in which economic benefits are expected to be consumed by the Corporation. The method applied is reviewed at each financial year end and if there is a change in expected pattern of consumption of future economic benefits embodied in the assets, the method would be changed to reflect the change in pattern. Such change is accounted for as change in accounting estimate in accordance with International Accounting Standard - 8, "Accounting Policies, Changes in Accounting Estimates and Errors".

The assets residual values, useful lives and methods are reviewed, and adjusted if appropriate, at each reporting date.

The Corporation also reviews value of the assets for possible impairment on an annual basis. Any change in estimates in future years might affect the carrying amounts of respective items of fixed assets with a corresponding effect on the depreciation / amortization charge and impairment.

### 3 SUMMARY OF SIGNIFICANT ACCOUNTING POLICIES

The significant accounting policies and methods of computation adopted in the preparation of this financial statement is same as those applied in the preparation of the annual financial statements of the Corporation for the year ended December 31, 2021 except stated below.

### 3.1 **Window Takaful Operations**

# Family Takaful Contracts

The company offers Family takaful Contracts. Family Takaful Contract is an arrangement which restson key Shariah principles of mutual cooperation, solidarity and well being of a community, and is based on the principles of wakala waqf model. Under a Takaful arrangement, individuals come together and contribute towards the common objective of protecting each other against financial losses by sharing the risk on basis of mutual assistance.

The obligation of wagf for wagf participants' liabilities is limited to the amount available in the Wagf fund. In case there is a deficit in the wagf Fund, the Window Takaful Operator shall grant an interest free loan (Qard e Hasna) to make good deficit. The loan shall be repayable from the future surpluses generated in waqf fund, without any excess of actual amount given to it. Repayment of Qard e Hasna shall receive priority over surplusdistricution to participant of wagf fund.

Repayment of Qard e Hasna shall receive priority over surplus distribution to participant of wagf fund.

Individual Family Takaful Contract Unit Linked

The Company offers Unit Linked Takaful Plans which provide Shariah Compliant financial protection and investment vehicle to individual participants. These plans carry cash value and offer investment choices to the participants to direct their investment related contributions based on their risk/return objectives. The investment risk is borne by the participants.

### 3.2 Recognition of Policy Holders' Liability/Technical reserves

Reserve for claims incurred but not reported - Takaful Contracts

The liability for claims - IBNR, is determined by the Appointed Actuary and is included in the technical reserves. The IBNR is expressed on the basis of past claims reporting pattern as a percentage of earned contribution.

Reserve for unearned contribution - Takaful Contracts

The unearned portion of gross contribution, net off wakala fee, is set aside as a reserve and included in the technical reserves. Such reserve is calculated as a portion of the gross contribution of each policy, determined according to the ratio of the unexpired period of the policy and the total period, both measured to the nearest day.

# c) Contribution deficiency reserve - Takaful Contracts

The Company maintains a provision in respect of contribution deficiency for the class of business where the unearned contribution reserve is not adequate to meet the expected future liability, after retakaful claims and other supplementary expenses expected to be incurred after the balance sheet date in respect of the unexpired policies in that class of business at the balance sheet date. Provision for contribution deficiency reserve is made as per the advice of the appointed actuary.

# 3.3 Retakaful contracts held

# **Retakaful Contribution**

These contracts are entered into by the Company with the retakaful operator under which the retakaful operator cedes the Takaful risk assumed during normal course of its business, and according to which the Waqf is compensated for losses on contracts issued by it.

Retakaful contribution is recorded at the time the retakaful is ceded.

Retakaful liabilities represent balances due to retakaful companies. Amounts payable are calculated in a manner consistent with the associated retakaful treaties.

Retakaful Expenses

Retakaful expenses are recognised as liabilities.

Retakaful assets represent balances due from retakaful operator, Recoverable amounts are estimated in a manner consistent with the associated retakaful treaties.

Retakaful assets are offset against related Retakaful liabilities under the circumstances only that there is a clear legal right of offset of the amounts. Income or expenses from retakaful contract are not offset against expenses or income from related Retakaful contracts as required by the Insurance Ordinance, 2000. Retakaful assets and liabilities are derecognised when the contractual rights are extinguished or expired.

# 3.4 Receivable and payable related to takaful contracts

Receivables ad payables are recognised when due.

# 3.5 Cash and cash Equivalent

Cash and cash equivalents for the purpose of cash flow statement, cash and cash equivalents include the following:

- Cash at bank in current and saving account.
- Cash and stamps in hand.
- Term deposit receipts with original maturity upto three months.
- Certificate of islamic investment with original maturity upto three months.

# 3.6 Revenue recognition

# 3.6.1 Contributions

Individual Life family Takaful

First year, renewal and single contributions are recognised once related policies are issued/ renewed against receipt of contribution

### 3.6.2 **Reinsurance Commission**

Commission from reinsurers is recognized as revenue in accordance with the pattern of recognition of the reinsurance contribution to which it relates. Commission, if any, under the terms of reinsurance arrangements is recognised when the Company's right to receive the same is established.

### 3.7 **Provisions**

Provisions are recognized when the Corporation has a present legal or constructive obligation as a result of past events and it is probable that an outflow of resources embodying economic benefits will be required to settle the obligation, and a reliable estimate of the amount can be made.

### 3.8 Impairment of non-financial assets

The carrying amounts of non financial assets are assessed at each reporting date to ascertain whether there is any indication of impairment. If any such indication exists then the asset's recoverable amount is estimated. An impairment loss is recognised, as an expense, for the amount by which the asset's carrying amount exceeds its recoverable amount.

The recoverable amount is the higher of an asset's fair value less cost to sell and value in use. Value in use is ascertained through discounting of the estimated future cash flows using a discount rate that reflects current market assessments of the time value of money and the risk specific to the assets. For the purpose of assessing impairment, assets are grouped at the lowest levels for which there are separately identifiable cash flows (cash generating units).

### 3.9 **Financial Instruments**

Financial assets and financial liabilities are recognised when the Corporation becomes a party to the contractual provisions of the financial instrument.

Financial assets and financial liabilities are recognised initially at cost including associated transaction costs which is the fair value of the consideration given.

The financial assets and financial liabilities are measured subsequently as described below:

Financial assets

For the purpose of subsequent measurement, financial assets are classified into the following categories upon initial recognition:

- · Loans and receivables;
- · Held to maturity; and

Loans and receivables

Loans and receivables are non-derivative financial assets with fixed or determinable payments that are not quoted in an active market. After initial recognition, these are carried at amortized cost.

Held to maturity

These include held to maturity investments that are financial assets with fixed or determinable payments and fixed maturity and the Corporation has a positive intent and ability to hold these investments till maturity. After initial recognition, these are carried at amortized cost.

Impairment of financial assets

A financial asset is assessed at each reporting date to determine whether there is any objective evidence that it is impaired. A financial asset is considered to be impaired if objective evidence indicates that one or more events have had a negative effect on the estimated future cash flows of that asset.

An impairment loss is reversed if there has been a change in the estimates used to determine the recoverable amount. An impairment loss is reversed only to the extent that the asset's carrying amount does not exceed the carrying amount that would have been determined, if no impairment loss had been recognized.

# Derecognition

Financial assets are derecognized at the time when the Corporation loses control of the contractual rights that comprise the financial assets. Financial liabilities are derecognized at the time when they are extinguished, that is, when the obligation specified in the contract is discharged, cancelled, or expired. Any gains or losses on derecognition of financial assets and financial liabilities are taken to the statement of comprehensive income immediately.

# Off setting

Financial assets and liabilities are off set and the amount is reported in the statement of financial position if the Corporation has a legal right to set-off the transactions and also intends either to settle on a net basis or to realize the asset and settle the liability simultaneously.

# Fair / market value measurements

For investments in Government securities, fair / market value is determined by reference to quotations obtained from Reuters page (PKRV) / (PKISRV) where applicable. For investments in quoted marketable securities, other than Term Finance Certificates / Corporate Sukuks, fair / market value is determined by reference to Stock Exchange quoted market price at the close of business on reporting date. The fair market value of Term Finance Certificates / Corporate Sukuks and investment in Mutual Fund is as per the rates issued by the Mutual Funds Association of Pakistan (MUFAP).

# Financial liabilities

For the purpose of subsequent measurement, financial liabilities are measured at amortised cost using effective interest method, which approximates to its cost except for policyholders' liabilities and liability for claims incurred but not reported (IBNR) which are measured on the basis of actuarial valuations.

### 3.10 **Acquisition costs**

These are costs incurred in acquiring and maintaining takaful policies and include without limitation all forms of remuneration paid to agents and certain field force staff.

### 3.11 Claim Expenses

Claim expenses are recognised on the date the insured event is intimated except for individual life unit linked where claim expenses are recognised earlier of the date the policy cease to participate in the earnings of the fund and the date insured event is intimated

Surrenders of individual life unit linked are recognised after these have been approved in accordance with the Company's policy.

Liability for outstanding claims is recognised in respect of all claims intimated up to the balance sheet date. Claims liability includes amounts in relation to unpaid reported claims.

Liability for claims "Incurred But Not Reported" (IBNR) is included in policyholders' liabilities.

### 3.12 Takaful Operators' Fee

The shareholders of the Company manage the Window Takaful operations for the participants, Accordingly, the Company is entitled to Takaful Operator's Fee for the management of Window Takaful Operations under the Waqf Fund, to meet its general and administrative expenses, The Takaful Operator's fee, termed Wakala Fee, is recognised upfront.

2021

1	PROPERTY AND EQUIP	MENT						NoteF	ZUZ I
4	Operating assets	IVICIVI						4.1	Rupees in '000
	Operating assets							4.1	3,357
4.1	Operating assets								
					20	021			
			Cost			Depreciation		Written dow	n
		As at 1 January	Additions	As at 31 December	As at 1 January	For the year	As at 31 December	value as at 3 December	
				Rupees in '0	00				
	Furniture and fixture	1,572	54	1,626	143	157	300	1,326	10%
	Office equipment	768	202	970	106	77	183	787	10%
	Computer installations- basic	2,612	-	2,612	728	784	1,512	1,101	30%
	Computer installations-	410	-	410	143	123	266	144	30%
	peripherals	5,363	256	5,618	1,120	1,141	2,261	3,357	
							2021		
5	INVESTMENT IN GOVER	RNMENT SECU	JRITIES	Note	Cos	it	Discour	nt (	Carrying value
	Operator's Sub Fund			-		R	upees in '00	0	
	Held to maturity GOP Ijarah Sukkuks Capital Contribution					78,900 00,000	4,	,014	174,886 100,000
						78,900	4	,014	274,886
						10,000	*		27 1,000
						-	Operator's	2021 Sub	Participant's
6	OTHER RECEIVABLES						Fund	Oub	Fund
								Rupees in '0	000
	Accrued investment in						5	5,445	-
	Accrued Interest on Ba	ınk Deposit						791	321
	Security Deposit							300	-
						-	6	5,536	321
7	RECEIVABLE FROM PIF	7 PAYABLE TO	O OSF						
	Wakala fee receivable	h.l.					1	,798	1,798
	Modarib share receival Allocated Contribution						ΔO	),920	1 49,920
	/ moodiod continuation	110001144510				_		,719	51,719
8	CASH AND BANK					Ī			
	Cash and Cash Equival	lent							
	-Cash in hand							-	-
	-Franking Machine Dep	posit					1	,290	(400)
	Cash at bank -Saving Account			8.1			20	),640	136,068
	-Saving Account			0.1		-		,930	135,668
						-			-,

			2021		
		Note	Operator's Sub	Participant's	
			Fund	Fund	
9	TAKAFUL LIABILITIES	9.1	Rupees	in '000	
	Participant Takaful Fund balance		-	84,270	

9.1 This comprises of surplus of Individual Family Takaful - Participant Takaful Fund, which relates exclusively to participants of the Individual Family Takaful Fund and is not available for distribution to shareholders. Under the Waqf Deed of Individual Family Takaful Fund read with Rule 21 of Takaful Rules, 2012, the surplus arising in the Participants Sub Fund can only be distributed to the Participants of that Fund based on approval of the Appointed Actuary. The surplus has been classified under takaful liabilities as clarified by SECP in Circular No. 15 of 2019 dated November 18, 2019.

10	TAKAFUL / RETAKAFUL PAYABLES	Operator's Sub Fund	Participant's Fund
		Rupee	s in '000
	Retakful Payables	-	401,877
		-	401,877
11	OTHER CREDITORS AND ACCRUALS		
	Accrued commission	26,914	-
	Accrued expenses	7,198	
		34,112	-

# 12 CONTINGENCIES AND COMMITMENTS

There are no contingencies and commitments related to window takaful operations.

13	CONTRIB	

		A	
\ <i>NI</i>	ritton	Contribution	
vv			

Less: Wakala Fee

Contribution net of wakala fee

Add: Unearned contribution reserve opening Less: Unearned contribution reserve closing

**Contribution Earned** 

Retakaful contribution ceded

Add: Prepaid retakaful contribution opening Less: Prepaid retakaful contribution closing

Retakaful expense

**Net Contribution** 

Operator's Sub	Participant's
Fund	Fund
Rupee	s in '000
110,866	79,295
-	-
110,866	79,295
-	-
-	
110,866	79,295
-	(402)
-	-
-	-
-	(402)
110,866	78,893

2021

2021

14	GENERAL ADMINISTRATIVE AND MANAGEMENT EXPENSES	Note	- -	2021 Operator's Sub FundRupees in '000
	Salaries, allowances and other benefits Travelling expenses Advertisements and sales promotion Printing and stationery Depreciation Rent, rates and taxes Legal and professional charges - business related Electricity, gas and water Office repairs and maintenance Bank charges Postages, telegrams and telephone Conference and meetings Training expense Entertainment Other Expenses Revenue Stamp Insurance Charges Allocation of expenses from PO			24,729 3,929 175 3,183 1,141 4,862 3,016 6,906 2,187 1 668 1,254 420 178 120 3 59 2,419 55,250
15	INVESTMENT INCOME	-	Operator's Sub Fund	Participant's Fund
	Income from government securities  Held to maturity -Return on debt securities		4,412 4,412	<u>-</u>
16	OTHER INCOME		,	
	Return on bank balances		5,196 5,196	1,942 1,942
17	ACQUISITION EXPENSES			2021 Operator's Sub Fund
	Remuneration to takaful intermediaries on individual policies: - commission to agent on first year contributions - other benefits to takaful intermediaries			Rupees in '000 81,051 3,600
	Other Acquisition Cost: - Policy stamps - Initial medical fees			3,511 
18	WAKALA FEE			88,162
	Wakala fees	18.1		1,797,850 1,797,850

The Operator manages the family takaful operations for the participants and charges Rs.100/- per month for each policy. The operator entitled for Takaful operator's fee (Wakala Fee) for the management of takaful operation under Waqf Fund to meet its general and administrative expense. The takaful operator fee is recognised upfront. The operator also entitled to Investment Wakala Fee at the rate of 1.5% of Participant Investment Account Balance for managing the affairs of Participant Investment Account.

40			2021 Operator's Sub Fund
19	MODARIB'S FEE	Note	Rupees in '000
	Modarib's fees	19.1	1,242 1,242

The operator manages the participants' investments as a Modarib and charge 20% Modarib's share of the investment income and profit on bank deposits earned by PTF in Saving and Child Education & Marriage Plans and 2.5% of Modarib's share on distributable surplus of Endowment Plan.

# 20 MANAGEMENT OF TAKAFUL RISK AND FINANCIAL RISK

The company is responsible for managing contracts that result in the transfer of Takaful and Financial Risk from the participant to the respective PTF. This section summarizes the risk and the way the company manages them as part of Window Takaful Operations.

The PTF only issues Individual Family Takaful contracts

# 20.1 Individual Family Takaful

The risk covered is mainly death and/or disability. The risk of death and disability will vary from region to region. The PTF may get exposed to poor risk due unexpected experience in terms of claims severity or frequency. This can be a result anti selection, fraudulent claim, and catastrophe on poor persistency.

The PTF may also face the risk of poor investment return and liquidity issues on monies invested in the fund. The risk of poor persistency can lead to an impact on the size of PTF. A larger PTF may allow for a greater degree of cross submission of mortality risk, increasing the probability of convergence between the actual and mortality experience.

The Corporation manages these risks through its underwriting, re-takaful, claims handling policy and other related controls. The Corporation has well-defined medical underwriting policies, which puts a check on anti-selection.

On the claims handing side the Corporation has a procedure in place to ensure that payment of fraudulent claim is avoided for this purpose a claim with variable materiality limits review/consider all claims for verification and specific and detailed investigation of all apparently doubtful claims.

# 20.2 Financial Risk

# Liquidity risk

This is the risk of losses in the event of insufficient liquid assets to meet cash flows requirement for participant's obligation. To guard against the risk, the corporation manages its keeping in view liquidity threshold in order to ensures obligation are made in timely manner.

# Interest rate risk

Interest rate risk to the Corporation is the risk of changes in the market interest rates reducing the overall interest on its interest bearing securities. The Corporation limits its risk by monitoring interest rates in the currencies in which cash and investment are denominated.

### 20.3 Market Risk

Market risk is the risk that the value of the Financial Instrument will fluctuate as a result of change in market prices, whether those change a caused by factors specific to the individual security or its issuer, or factors affecting all securities traded in the market. The Corporation limits its risk by maintaining investments in minimal fluctuating securities.

## 21. **NUMBER OF EMPLOYEES** 2021 Number of employees at the end of the year 11 Average number of employees 11

### 22 DATE OF AUTHORIZATION FOR ISSUE

The financial statements were authorised for issue on 28, April 2022 by board of directors of the Corporation

Shoaib Javed Hussain Chairman

Humayun Bashir Director

Pouruchisty Sidhwa Director

Brollen

# **Progress at a Glance since Inception**

												(Rupees in Million)					
	1973	1975	5 1978	1980	1985	1988	1993	1995	1996	1997	1998	1999	2000	2001	2002	2003	2004
First Year Premium (Net)	48	50	80	110	341	678	918	2,026	1,698	1,490	1,306	1,275	1,041	1,124	1,350	1,797	2,348
Renewal Premium (Net)	219	244	305	365	847	1,515	3,284	3,935	4,694	4,364	4,413	4,312	4,538	4,565	5,489	5,790	6,655
Group Premium (Net)	50	61	114	164	347	880	930	1,178	1,266	1,413	1,244	1,251	1,102	1,249	1,518	2,281	1,997
Pension Premium	-	-	-	-	-	-	-	-	-	-	-	-	-		7 8	13	15
Health & Accidental Premium	-	-		-	-	-	-	-	-	-	-	-	-			-	-
Total Premium (Net)	317	354	500	638	1,535	3,073	5,132	7,139	7,658	7,266	6,964	6,838	6,681	6,945	8,364	9,881	11,014
Investment Income	81	122	221	279	767	1,323	3,675	5,066	5,984	5,901	5,996	8,406	7,873	8,492	11,200	10,202	13,610
Total Income	391	504	727	920	2,307	4,406	8,814	12,231	13,650	13,177	12,976	15,286	14,592	15,436	19,564	20,082	24,624
Total Outgo	292	307	427	593	1,342	2,597	4,138	6,245	7,355	7,477	8,451	8,060	8,745	8,342	8,165	9,938	11,544
Life Fund	1,494	1,735	2,494	3,111	6,422	11,327	28,333	39,339	45,582	51,010	55,460	62,484	68,127	75,343	86,211	95,957	108,808
Yield on Life Fund (%)	7	8	10	10	14	14	15	15	15	13	12	15	13	13	15	12	14
Overall Expense Ratio (%)	33	33	31	34	36	34	34	43	43	43	54	46	54	40	38	39	41
Renewal Expense Ratio(%)	26	27	26	30	25	26	26	30	35	39	56	45	57	37	34	35	34
Investment Portfolio	1,401	1,766	2,512	3,155	6,367	11,140	27,601	37,969	43,084	48,289	54,017	59,933	64,829	74,029	86,203	96,415	110,488
Policy Benefits (Net)	141	191	271	375	796	1,560	2,391	3,146	4,097	4,341	4,715	4,904	5,136	5,572	5,005	6,123	7,063
No. of Policies in Force (Individual Life)	357,413	379,083	397,158	413,231	599,423	945,258	1,681,946	2,034,969	2,087,919	2,092,404	2,033,388	1,963,723	1,878,139	1,806,476	1,801,919	1,849,125	1,926,254
No. of Lives Covered (Group Life)	-	1,500,000	2,340,472	2,585,775	3,003,387	3,767,266	4,250,232	4,190,181	4,341,011	4,198,974	4,456,347	3,501,163	3,259,618	3,295,387	3,443,916	3,632,688	3,898,333
Total Business in Force (Sum Assured and Bonuses)	17,899	17,952	30,055	45,847	77,542	117,726	311,306	407,296	440,762	489,772	539,751	656,776	499,136	506,245	629,011	816,210	947,239

	2005	2006	2007	2008	2009	2010	2011	2012 Restate	2013 d	2014	2015	2016	2017	2018	2019	2020	2021	Annual Compound Growth Rates (1973-2021)
First Year Premium (Net)	2,806	3,327	3,854	5,159	7,196	9,647	11,990	13,947	15,442	16,156	16,271	17,036	17,688	18,918	12,876	14,019	16,383	13%
Renewal Premium (Net)	8,454	9,785	12,054	13,993	17,634	22,287	28,144	35,145	43,348	53,363	57,729	66,707	74,462	85998	91,087	93,037	98,950	14%
Group Premium (Net)	2,548	2,866	2,796	3,532	3,514	3,676	4,645	6,802	6,832	6,728	5,854	5,597	4,634	4,627	3,759	3,958	14,274	13%
Pension Premium	12	14	14	11	23	29	33	54	20	10	49	59	65	31	45	45	46	10%
Health & Accidental Premiu	m -	-	-	=	-	-	-	70	104	85	38	422	3,912	2,549	4,805	7,975	32,136	98%
Total Premium (Net)	13,820	15,992	18,717	22,695	28,367	35,639	44,812	56,018	65,745	76,342	79,941	89,821	100,761	112,123	112,572	119,035	161,789	14%
Investment Income	13,106	14,924	17,505	19,133	21,545	27,434	31,175	37,977	50,949	50,715	60,316	64,526	69,566	70,277	95,802	105,598	109,469	17%
Total Income	26,926	30,915	36,222	41,828	49,914	63,073	75,988	93,995	116,694	127,057	140,257	154,347	170,326	182,400	208,374	224,633	271,258	15%
Total Outgo	12,673	15,393	17,049	20,779	27,356	31,489	37,122	47,296	50,663	54,307	62,019	65,523	75,885	85,650	84,102	89,667	128,345	14%
Life Fund	122,775	137,960	156,737	177,459	199,445	230,422	268,580	313,754	378,608	450,025	526,676	614,177	707,388	873,813	996,401	1,128,152	1,268,311	15%
Yield on Life Fund (%)	12	12	13	12	12	14	13	14	16	13	13	12	11	8.87	10.80	10.46	9.57	-
Overall Expense Ratio (%)	36	41	33	35	41	40	39	41	38	31	33	31	31	31	24	21	19	-
Renewal Expense Ratio(%)	28	34	9	11	19	18	17	16	17	13	16	15	17	18	15	11	12	-
Investment Portfolio	124,984	142,159	161,966	182,874	205,804	235,935	275,110	316,878	380,981	445,381	513,293	598,271	688,721	852,043	965,780	1,101,381	1,268,038	16%
Policy Benefits (Net)	7,654	8,912	10,783	12,779	15,724	17,072	19,420	24,067	25,836	30,505	35,961	37,939	44,955	50,249	57,049	64,688	98,038	14%
No. of Policies in Force (Individual Life)	2,044,015	2,183,783	2,348,791	2,568,698	2,895,354	3,317,192	3,774,293	4,202,171	4,641,854	4,996,805	5,251,732	5,478,460	5,694,670	5,907,669	5,823,921	5,752,180	5,856,332	6%
No. of Lives Covered (Group Life)	3,731,002	3,915,529	4,061,865	3,879,686	3,754,296	3,835,712	6,043,553	8,421,667	8,644,577	8,732,453	5,023,906	4,104,990	3,266,814	2,901,531	2,505,860	3,784,257	105,715,069	-
Total Business in Force (Sum Assured and Bonuse		1,143,770	1,289,079	1,602,159	1,674,745	2,013,298	2,690,594	3,786,440	4,281,206	4,438,510	4,713,080	4,664,333	5,244,282	5,661,397	6,937,712	12,041,555	6,023,190	13%

# STATE LIFE OFFICES IN PAKISTAN AND U.A.E.

# Regional Office (South)

State Life Building # 2 10th Floor, wallace Road Karachi. Tel. 021-99217035-36

# Karachi South

State Life Building # 2

11th Floor, wallace Road, Karachi.
Tel. 021-99217023-24 & 26

## Karachi Central

State Life Building #11 7th Floor, Abdullah Haroon Road, Opp. Zainab Market Saddar, Karachi.

Tel. 021-99205123-24

## Karachi Eastern

Bunglow # 2, Block 7 & 8 Maqboolabad Fine House Stop Sharah-e-Faisal, Karachi Tel. 021-34538095,34535760

### Quetta

2nd Floor PIA Building, Hali Road Tel. 081-9201520/30

# Regional Office (Hyderabad)

State Life Building 3rd Floor, R.C. Sectt. Thandi Sarak, Hyderabad Tel. 022-9200352

# Hyderabad

State Life Building 5th Floor Thandi Sarak, Tel. 022-9200622

# Sukkur

State Life Building Minara Road Tel. 071-9310501

# Mirpurkhas

State Life Building
M.A. Jinnah Road Near D.C. Office
Tel. 0233-9290295

# Larkana

State Life Building Qaim Shah Bukhari Road, Tel. 074-9410801

# Benazirabad Zonal Office

State Life Building Near Ali Resturant Butchery Road Nawabshah Tel. 0244-9370572

# Gulf

P.O. Box # 11278 Dubai U.A.E. Tel. 0097142729061 Fax 0097142729051

# Regional Office (Central)

Ground Floor, 15-A, Davis Road Lahore Tel. 042-99205121-22

# Lahore Central

5th Floor 4 Ghazi Ilmuddin Shaheed Road, Lahore. Tel. 042-99210269-70

## Lahore Western

4 Ghazi Ilmuddin Shaheed Road, Lahore Tel. 042-99211642-711

### Gujranwala

Opp. Quaid-e-Azam Divisional Public School, G.T. Road Tel. 055-9200282-285

## Sialkot

Siddique Plaza, Paris Road Tel. 052-9250101-111

## Narowal

City Tower Building 1st Floor New Lahore Road Tel. 0542-411901-411902

# Regional Office (Faisalabad)

State Life Bldg. 2, 7th Floor Liaquat Road Tel. 041-9201482-83

# Faisalabad

State Life Bldg. 2 10th Floor, Liaquat Road Tel. 041-9200390

# Sargodha

M.M.Plaza, Opp. Hut's Hotel Queen's Road, Sargodha Tel. 053-3215517

# Jhang

Katheri Road, Civil Lines, Jhang Saddar Tel. 047-9200390

# Real Estate (Division)

State Life Building # 9 5th Floor, Ziauddin A. Road, Karachi Tel. 021-99202816

# Real Estate (Islamabad)

State Life Building # 5, Basement Blue Area, Jinnah Avenue, Islamabad Tel. 051-9203347

# Real Estate (Lahore)

State Life Building # 11
First Floor, 15-A Davis Road, Lahore
Tel. 042-99200396

# Regional Office (North)

State Life Building # 9, 4th Floor 33-E, Blue Area Islamabad. Tel. 051-9205047

# Rawalpindi

State Life Building # 1
The Mall Road, Saddar Rawalpindi
Cantt Tel. 051-9271351-9272188

## Mirpur (AK)

Barry Mian Plaza, Sector F-1, Kotli Road Tel. 05827-927465

### Islamabad

State Life Bldg No.9, 3rd Floor, 33-E, Blue Area, Tel. 051-9206162

### Guirat

State Life Building 5th Floor, G.T. Road Tel. 053-9260252-242

# **Jhelum**

Ch. Ghulam Ahmed Plaza #1, G.T. Road, Jeddah, Jhelum Tel. 0544-974094

# Gilgit

Shahra-e-Quaid Azam Jubilee Marketing, Jutial, Gilgit Tel. 05811-922621

# Regional Office (KPK)

State Life Building, 2nd Floor 34-The Mall, Peshawar Cantt. Tel. 091-9210918-19

# Peshawar

State Life Building, 3rd Floor 34-The Mall, Peshawar Cantt. Tel. 091-9212314

# Abbottabad

Mir Alam Shopping Plaza, P.O. Mansehra Road, Abbottabad Tel. 0992-9310384

# Swat

State Life, Royal Campus Saidu Sharif Tel. 0946-710046

# Kohat

Shah Trade Centre, St # 6(KCB) University Road, Kohat Tel. 0922-933600

# Health & Accident Ins. (Div.)

State Life Building # 9 6th Floor, Ziauddin A. Road, Karachi. Tel. 021-99204941

# Bancassurance Division

State Life Building # 9, 2nd Floor Dr. Ziauddin Ahmed Road Karachi. Ph: 021-99206796

# Regional Office (Multan)

4th Floor, State Life Building, Chowk Nawan Shaher. Abdali Road, Tel. 061-9200670

### Multan

State Life Building Chowk Nawan Shaher. Abdali Road, Tel. 061-9200676

### Sahiwal

Room#35, 2nd Floor Sattar Complex, Stadium Road Tel. 040-9200022

# Rahim Yar Khan

3rd Floor Iqbal Complex Model Town Tel. 068-9230027

### Dera Ghazi Khan

Dubai Trade Center Near Pull Daat Jam pur Road Tel. 064-9260048

# Bahawalpur

Barq Poly Complex Ahmed Pur Road Dubai Chowk Tel. 062-9255717

## Vehari

ZTBL Building-V Chowk Vehari Tel. 067-9201131-32

## G&P (Division)

State Life Building # 9 7th Floor, Ziauddin A. Road Karachi. Tel. 021-99202890

# **G&P** Peshawar

State Life Building, 2nd Floor 34- The Mall Peshawar cantt Tel. 091-9211596

# G&P Karachi

State Life Building # 2 Wallace Road Karachi. Tel. 021-99217060 & 99217097

# G&P Lahore

State Life Building 15-A, Sir Agha Khan Road Lahore Tel. 042-99200355-58

# G&P Rawalpindi

State Life Building # 8
Kashmir Road Rawalpindi Cantt
Tel. 051-9272598

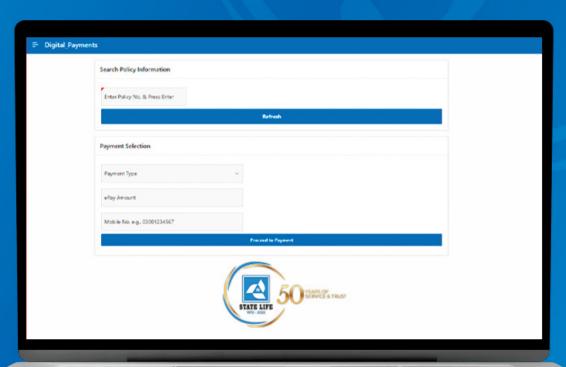
# Takaful Division


State Life Building # 1, 8th Floor I.I.Chundrigar Road, Karachi Ph: 021-99217281-92



# PAY YOUR PREMIUM OR LOAN VIA DIGITAL PAYMENTS

Now you can pay your premium or loan installments by the ease of your debit or credit card















Principal Office:
State Life Building No. 9, Dr. Ziauddin Ahmed Road,
Karachi-75530, PABX No.: 021-99202800-9 Lines | E-mail: dhgp@statelife.com.pk
facebook.com/statelifeinsurancecorporation